

SHL/SEC/2023 02.09.2023

The Manager
Bombay Stock Exchange Limited
Department of Corporate Services,
P J Towers, Dalal Street,
Mumbai – 400001.

The Calcutta Stock Exchange Ltd. 7, Lyons Range Kolkata - 700 001 India

Scrip Code: 537253 at BSE

Sub.: Submission of Annual Report pursuant to Regulation 34 (1) of SEBI (LODR) Regulations, 2015

Pursuant to Regulation 34(1) of SEBI (Listing Obligations and Disclosure Requirements) Regulations, 2015, please find enclosed herewith the Annual Report for the financial year 2022-23 for the 49th Annual General Meeting of the Company which is scheduled to be held on Wednesday, 27.09.2023 at 12.30 P.M./IST through Video Conferencing(VC) /other Audio Visual Means (OAVM) for which the Registered office of the Company at 38E/252A, Vijay Tower, 3rd Floor, Panchsheel Commercial Complex, Shahpur Jat, New Delhi-110049 shall be deemed as the venue for the meeting.

Thanking you,

Yours truly, for SUNIL HEALTHCARE LIMITED

SATYENDU PATTNAIK COMPANY SECRETARY & COMPLIANCE OFFICER M NO. (ICSI): F-7736

Encl.: As above.

Sunil Healthcare Ltd.

38E/252-A, Vijay Tower, Opp Panchsheel Park Comm. Complex, New Delhi -110049

T: +91 -11-49435555/00, F: +91 -11-43850087 Email : info@sunilhealthcare.com, Web: www.sunilhealthcare.com

CIN No.: L24302DL1973PLC189662

49th ANNUAL REPORT 2022-23



SUNIL HEALTHCARE LIMITED

Regd. Off.: - 38E/252-A, Vijay Tower, Shahpurjat, New Delhi-110049

CIN-L24302DL1973PLC189662

Phone No: +91-11-49435555/00 Fax No: +91-11-43850087

Email ID: info@sunilhealthcare.com Website: www.sunilhealthcare.com

SUNIL HEALTHCARE LIMITED

BOARD OF DIRECTORS

Mr. Anil Khaitan (Chairman cum Managing Director)

Mr. Rakesh Mohan (Non Executive - Independent Director)

Mr. Sanjay Kumar Kaushik (Non Executive - Non Independent Director)

Dr. Harish Pal Kumar (Non Executive-Independent Director)

Mr. (Amb.) Krishna Venkatachalam Rajan (Non Executive -Non Independent Director)

Mr. Bejon Kumar Misra (Non-Executive-Independent Director

Mrs. Mudita Chaturvedi (Non Executive - Independent Director)

CHIEF EXECUTIVE OFFICER

Mr. Anil Khaitan (w.e.f. 14.08.2019)

CHIEF FINANCIAL OFFICER

Mr. Pawan Rathi

DGM Legal cum Company Secretary

Mr. Satyendu Pattnaik

Statutory Auditors

M/s. Singhi & Co. **Chartered Accountants** Unit No. 1704, 17th Floor, Tower B, World Trade Tower, DND Flyway, C-01, Sector-16, Noida-201301

Internal Auditors

M/s. Agrawal S. Lal & Co. **Chartered Accountants** 50, Bank Colony, Alwar-301001

Secretarial Auditors

ATCS & Associates Company Secretaries 23KA-4, Jyoti Nagar, Near Vidhan Sabha, Jaipur-302005

Content	Page No.
Notice of Annual General Meeting	1
Board's Report	15
Secretarial Auditors Report	27
Certificate on Corporate Governance	38
Report on Corporate Governance	40
Management Discussion & Analysis Report	60
Risk Analysis	73
Certificate of Non Disqualification of Directors	77
CEO & CFO Certficate	78
Declaration on Code of Conduct	79
Standalone Financial Statements	
Independent Auditors' Report	80
Balance Sheet	91

Registered Office

38E/252-A, Vijay Tower, ShahpurJat New Delhi-110049, India

Plant & Works

17/18, Old Industrial Area, Alwar-301001 Rajasthan, India

Bankers

State Bank of India Chandni Chowk, New Delhi

Registrar & Share Transfer Agent

M/s Alankit Assignment Limited RTA Division Alankit House 4E/2 Jhandelwalan Extension New Delhi -110055, Tel: 91-114254 1234

Fax: 91-11-4254 1201, 91-11-2355 2001

Web;-www.alankit.com,

Email Id: info@alankit.com/lalitap@alankit.com/ jksingla@alankit.com

Content	Page No.
Statement of Profit & Loss	92
Cash Flow Statement	93
Statement of Change in Equity for the year ended 31st March, 2023	94
Notes to the Financial Statements	95-136
Consolidated Financial Statements	
Independent Auditors' Report	137
Balance Sheet	143
Statement of Profit & Loss	144
Cash Flow Statement	145
Statement of Change in Equity for the year ended 31st March, 2023	146
Notes to the Financial Statements	147-188

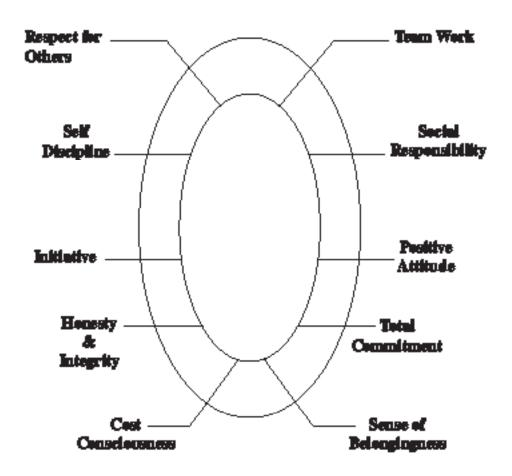


Our beloved founder Chairman Shri S. N. Khaitan (1922 - 1999)

'He Lives in the heart of tomorrow'



CORPORATE CULTURE





SUNIL HEALTHCARE LIMITED

Regd. Office: 38E/252-A, Vijay Tower, Shahpurjat, New Delhi-110049 **CIN-** L24302DL1973PLC189662 / **Email**: info@sunilhealthcare.com / **Webiste**: www.sunilhealthcare.com

Tel: +91-11-49435555/00 **Fax**: +91-11-43850087

NOTICE

Notice is hereby given that the 49th **Annual General Meeting of the Members of the Company** will be held on Wednesday, the 27th September, 2023 at 12:30 P.M./IST through Video Conferencing (VC)/ other Audio Visual Means (OAVM) for which Registered office of the Company at 38E/252A, Vijay Tower, 3rd floor, Panchsheel Commercial Complex, Shahpur Jat, New Delhi-110049, shall be deemed as the venue for the meeting, to transact the following business (es):-

Ordinary Business

- 1. **To consider and adopt the audited annual financial statements** i.e. the Balance Sheet, Profit & Loss Account and Cash Flow Statement (both standalone and consolidated) of the Company for the financial year ended 31st March, 2023 together with report of the Board of Directors and Auditors' thereon, and if thought fit, to pass, with or without modification(s), the following resolution as an **Ordinary Resolution**:
 - "RESOLVED THAT the audited annual financial statements i.e. the Balance Sheet, Profit & Loss Account and Cash Flow Statement (both standalone and consolidated) for the financial year ended March 31, 2023 and the Reports of the Board of Directors and Auditors thereon, have already been circulated to the members and produced at the meeting be and are hereby received, approved and adopted."
- 2. **To consider the re-appointment of** Mr. Krishna Venkatachalam Rajan, (DIN: 02777067) as Non- Executive Director, who retires by rotation, and, being eligible, offers himself, for re-appointment and to consider and if thought fit, to pass, with or without modification(s), the following resolution as an **Ordinary Resolution**:

"RESOLVED THAT pursuant to the provisions of Section 152 of the Companies Act, 2013, including any amendment(s), statutory modification(s) and/or re-enactment thereof for the time being in force, Mr. Krishna Venkatachalam Rajan, (DIN: 02777067), Non-Executive Director, who retires by rotation, and being eligible, offers himself for re-appointment, be and is hereby re-appointed."

By order of the Board of Directors For SUNIL HEALTHCARE LIMITED

SATYENDU PATTNAIK
COMPANY SECRETARY & COMPLIANCE OFFICER

M. No. FCS 7736 Place: New Delhi

Dated: August 11, 2023

Reg. Office:

38E/252A, Vijay Tower, Shahpurjat, New Delhi-110049

CIN No: L24302DL1973PLC189662

Phone No: +91-11-49435555/00 Fax No. 011-43850087

Email ID: info@sunilhealthcare.com Website: www.sunilhealthcare.com



Notes

- 1. THE MINISTRY OF CORPORATE AFFAIRS (MCA) INTERALIA HAS VIDE ITS GENERAL CIRCULAR No. 10/2022 DATED DECEMBER 28, 2022, GENERAL CIRCULAR No. 02/2022 DATED MAY 05, 2022, GENERAL CIRCULAR NO. 02/2021 DATED JANUARY 13, 2021 READ WITH GENERAL CIRCULAR NOS. 20/2020 DATED MAY 05, 2020, 14/2020 DATED APRIL 08, 2020, 17/2020 DATED APRIL 13, 2020 AND CIRCULAR NO. 22/2020 DATED JUNE 15, 2020 (COLLECTIVELY REFERRED AS MCA CIRCULARS), AND THE SECURITIES AND EXCHANGE BOARD OF INDIA (SEBI) VIDE ITS CIRCULAR NO. SEBI/HO/CFD/PoD-2/P/CIR/2023/4 DATED JANUARY 05, 2023, CIRCULAR NO. SEBI/HO/CFD/CMD2/CIR/P/2022/62, DATED MAY 13, 2022, SEBI/HO/CFD/CMD 2/CIR/P/2021/11 DATED JANUARY 15, 2021 READ WITH CIRCULAR NO. SEBI/HO/CFD/CMD1/CIR/P/2020/79 DATED MAY 12, 2020 (COLLECTIVELY REFERRED AS SEBI CIRCULARS), PERMITTED CONVENING OF ANNUAL GENERAL MEETING (AGM) THROUGH VIDEO CONFERENCING (VC)/OTHER AUDIO VISUAL MEANS (OAVM), WITHOUT PHYSICAL PRESENCE OF THE MEMBERS. IN PURSUANCE WITH THE MCA CIRCULARS, PROVISIONS OF THE COMPANIES ACT, 2013, SEBI CIRCULARS, AND SEBI (LISTING OBLIGATIONS AND DISCLOSURE REQUIREMENTS, THE 49TH AGM OF THE COMPANY IS BEING CONVENED THROUGH VC/OAVM. THE REGISTERED OFFICE OF THE COMPANY SHALL BE DEEMED TO BE VENUE OF THE AGM.
- 2. GENERALLY, A MEMBER OF THE COMPANY ENTITLED TO ATTEND AND VOTE AT THE ANNUAL GENERAL MEETING (AGM), IS ENTITLED TO APPOINT A PROXY TO ATTEND AND VOTE INSTEAD OF HIMSELF/HERSELF AND THE PROXY NEED NOT BE A MEMBER. SINCE THIS 49TH AGM IS BEING CONVENED THROUGH VC/OAVM ONLY, PURSUANT TO MCA CIRCULARS/SEBI CIRCULARS, PHYSICAL ATTENDANCE OF THE MEMBERS HAS BEEN DISPENSED WITH. ACCORDINGLY, THE FACILITY FOR APPOINTMENT OF PROXIES BY MEMBERS WILL NOT BE AVAILABLE FOR THIS AGM AND THEREFORE, THE PROXY FORM, ATTENDANCE SLIP AND ROUTE MAP ARE NOT ANNEXED HERETO.
- 3. INSTITUTIONAL INVESTORS/CORPORATE MEMBERS INTENDING TO AUTHORISE THEIR RESPRESENTATIVE TO ATTEND AND VOTE AT THE ANNUAL GENERAL MEETING, PURSUANT TO SECTION 113 OF THE COMPANIES ACT 2013, ARE REQUESTED TO SEND TO THE COMPANY A CERTIFIED COPY OF THE BOARD RESOLUTION AUTHORIZING THEIR REPRESENTATIVE FOR THE PURPOSE OF REMOTE E-VOTING OR ATTEND AND E-VOTING ON THEIR BEHALF AT THE MEETING. THROUGH VC/OAVM.
- 4. The members can join the 49th AGM in VC/OAVM mode 30 minutes before and 15 minutes after the scheduled time of the commencement of meeting after following the process and manner of login at InstaMeet, are given in this Notice under **Note no. 21.**
- 5. The attendance of the members/shareholders attending this 49th AGM through VC/OAVM will be counted for the purpose of reckoning the quorum under Section 103 of the Companies Act, 2013.
- 6. The Register of Members and Share Transfer Books of the Company will remain close from Thursday, 21.09.2023 to Wednesday 27.09.2023 (both days inclusive).
- 7. The Members are requested to note that, the Company has appointed M/s Alankit Assignment Limited at "4E/2, Alankit House, Jhandewalan Extension, New Delhi 110055, Contact no. 91-11-4254 1234 email id: rta@alankit.com, lalitap@alankit.com, as Registrar and Transfer Agent to look after the work related to shares held in physical as well as demat mode.



Nomination facility

- 8. The Members who hold shares in the physical form and wish to make/change in nomination in respect of their shareholding in the Company, as permitted pursuant to the provisions of Section 72 of the Companies Act, 2013, may do so by submitting to the Company the prescribed Form SH-13 duly filled in to Company's Registrar and Share Transfer Agent (RTA). If a Member desires to cancel the earlier nomination and record a fresh nomination, he/she may submit the same in **Form No. SH-14**. Members who are either not desiring to register for Nomination or would want to opt-out, are requested to fill out and submit **Form No. ISR-3**. The said forms can be downloaded from the https://www.sunilhealthcare.com/pan-kyc-details and also from the website of RTA of the Company. Members are requested to submit the said form to their DP in case the shares are held in electronic form and to the RTA in case the shares are held in physical form, quoting their folio no. The Nomination form can be obtained from RTA by emailing at rta@alankit.com, lalitap@alankit.com, by quoting their folio number.
- 9. Members, who are holding shares in identical orders of names in more than one folio, are requested to write to the Company's Share Transfer Agents M/s Alankit Assignment Limited at "4E/2, Alankit House, Jhandewalan Extension, New Delhi 110055" for consolidation into one folio.
- 10. **The Members are requested to notify** immediately changes, if any, about their name, postal address, e-mail address, telephone/mobile numbers, PAN, power of attorney registration, Bank Mandate details, etc.
 - i) To their Depository Participant ("DP") in case the shares are held in electronic form and
 - ii) To the Registrar at M/s Alankit Assignment Limited at "4E/2, Alankit House, Jhandewalan Extension, New Delhi 110055", Contact no. 91-11-4254 1234 email id: rta@alankit.com, in case the shares are held in physical form, in prescribed Form No. ISR-1, quoting their folio number and enclosing the self-attested supporting document. Further the queries related to the shares may be raised to RTA.
- 11. For receiving all communication (including Annual Report) from the Company electronically:
 - (i) Members holding shares in physical mode and who have not updated their email address with the Company are requested register/update the same by writing to the Company with details of Folio number and attaching self-attested copy of a PAN card at cs@sunilhealthcare.com/info@sunilhealthcare.com or to Alankit Assignment Limited at rta@alankit.com, lalitap@alankit.com
 - (ii) The members holding shares in electronic form may get their email id's updated with their respective Depository Participants.
 - (iii) Temporarily updation of email id for receiving Annual Report alongwith Notice and e-voting/video conferencing Instructions of the 49th AGM: The member may temporarily update their email id by dropping email alongwith signed request letter to our E-voting and Video conferencing Agency Link Intime India delhi@linkintime.com or to the Company at cs@sunilhealthcare.com.
- 12. The Securities and Exchange Board of India (SEBI) has mandated the submission of Permanent Account Number (PAN) by every participant in securities market. Members holding shares in electronic form are, therefore, requested to submit their PAN to their Depository Participants with whom they are maintaining their demat accounts. Members holding shares in physical form can submit their PAN to the Company / M/s Alankit Assignment Limited.

SUNIL HEALTHCARE LIMITED

INSPECTION OF DOCUMENTS

13. The Register of Directors and Key Managerial Personnel and their shareholding maintained under section 170 of the Companies Act, 2013, the Register of contracts or Arrangements in which the Directors are interested, maintained under Section 189 of the Companies Act, 2013 and the relevant documents referred to in the accompanying Notice and the Statement will be available electronically for inspection by the members during the AGM without any fees by the members. Members seeking to inspect such documents can send an email to cs@sunilhealthcare.com.

DISPATCH OF ANNUAL REPORT THROUGH ELECTRONIC MODE

14. In consonance with the MCA Circulars and SEBI Circulars, the Notice of the 49th AGM alongwith the Annual Report for financial year 2022-23 and other communications is being sent only to those members, whose email id are registered with the Company/ RTA/Depositories till August 25, 2023 (cutoff date) for sending the Notice.

The Members who had joined the Company as member after August 25, 2023 till September 20, 2023 (7 days prior to date of Meeting) may write to <u>cs@sunilhealthcare.com</u>, <u>rta@alankit.com</u> or lalitap@alankit.com.

The Members may note that the Notice of the 49th AGM alongwith the Annual Report for financial year 2022-23 will also be available on the Company's website at www.sunilhealthcare.com, website of the Stock Exchange at www.bseindia.com on the website of the E-voting and Video conferencing Agency viz. Link Intime India Pvt. Ltd. at https://instavote.linkintime.co.in/.

15. Pursuant to the provisions of the Section 124 and 125 of the Companies Act, 2013 read with the IEPF Authority (Accounting, audit, Transfer and Refund), Rule, 2016 ("The Rules") Unpaid/Unclaimed Dividend are required to be transferred by the Company to Investor Education & Protection fund (The IEPF) established by the Central Government after the completion of seven years. Further according to the Rules, the shares in respect of which dividend has not been paid or claimed by the shareholders for seven consecutive years shall also be transferred to the demat account created by the IEPF Authority, however, the company did not declare dividend after 2008-09. The Company has transferred the unpaid or unclaimed dividend for the financial year 1999-2000 to 2008-09 as per the relevant provision of the Companies Act 2013. Thereafter, The Company did not declare any dividends.

Further, those shareholders, whose dividends were transferred in IEPF Account may still claim refund by filing refund application in form IEPF-5. After filing of the said form, printout of the same to be submitted alongwith indemnity bond, acknowledgment, self-attested form alongwith other necessary documents as mentioned in detailed procedures for claiming of refund at IEPF portal http://www.iepf.gov.in/IEPF/refund.html, and for verification purpose to Mr. Satyendu Pattnaik, Company Secretary, The Nodal Officer, Vijay Tower, 38E/252-A, Shahpur Jat, Panchsheel Park Commercial Complex, New Delhi-110049, contact no. 011-49435555.

- 16. Non-Resident Indian Members are requested to inform our RTA M/s. Alankit Assignment Limited, immediately of:
 - I. Change in their residential status on return to India for permanent settlement.
 - II. Particulars of their bank account maintained in India with complete name, branch, account type, account number and address of the bank with pin code number, if not furnished earlier.



- 17. In terms of Regulation 40(1) of the Listing Regulations, as amended, securities of listed companies can be transferred only in dematerialized form with effect from April 1, 2019, except in case of request received for transmission or transposition of securities. Further, SEBI had fixed March 31, 2021, as the cut off date for the re-lodgement of transfer deeds and the shares that are re-lodged for transfer shall be issued only in dematerialized mode. The requests for effecting transfer/transmission/transposition of securities shall not be processed unless the securities are held in the dematerialized form. Transfers of equity shares in electronic form are effected through the depositories with no involvement of the Company. The Members, who have not, yet got their shares dematerialized are requested to opt for the same in their own interest and send their share certificates through Depository Participant(s) with whom they have opened the dematerialization account to the Share Transfer Agent of the Company. The promoters of the Company have already converted their 100% physical shareholding into demat form.
- 18. As the AGM of the Company is to be conducted through VC/OAVM, the Members desirous of getting any information/clarification relating to any of the business mentioned in notice of the AGM of the Company or intending to raise any query at AGM are requested to write to the Company Secretary at email id at cs@sunilhealthcare.com or info@sunilhealthcare.com at least-Seven days before the Meeting i.e. by September 20,2023, so that the information required can be made readily available.
- 19. The 49th AGM has been convened through VC/OAVM in compliance with applicable provisions of the Companies Act, 2013 and MCA/SEBI circulars.

20. Voting through electronic means:

- **a.** In compliance with provisions of Section 108 of the Companies Act, 2013, rule 20 of the Companies (Management and Administration) Rules, 2014 as amended by the Companies (Management and Administration) Amendment Rules, 2015 (including any statutory modification (s) or re-enactment thereof for the time being in force) and provision of Regulation 44 of SEBI (Listing Obligation & Disclosure Requirement) Regulation, 2015, the Company is pleased to provide members facility to exercise their right to vote on resolutions proposed to be considered at the 49th Annual General Meeting (AGM) by electronic means and the business may be transacted through e-Voting Services. The company has engaged services of Linkintime India Private Limited for availing of Instavote platform for casting the vote through "remote e-voting"/ e-voting.
- **b.** The facility for e-voting shall be made available at the AGM and the members attending the meeting who have not casted their vote by remote e voting shall be able to exercise their right at the meeting through e-voting. Necessary instruction are given under **Note no. 23 (C) of this Notice.**
- **c.** The members who have casted their vote by remote e- voting prior to the AGM may also attend the AGM but shall not be entitled to cast their vote again at the AGM.
- d. The remote e-voting period will commence at 9:00 A.M. on Sunday, the 24th September, 2023 and will end at 5:00 P.M. on Tuesday, the 26th September, 2023. During this period, Members of the Company holding shares either in physical form or in dematerialized form, as on cut-off date i.e. Thursday, the 20th September, 2023, may cast their vote by remote e-voting at InstaVote platform of LIIPL. The remote e-voting module shall be disabled by Link Intime Pvt. Ltd (LIIPL), E-voting agency for voting thereafter. Once the vote on a resolution is cast by the shareholder, the shareholder shall not be allowed to change it subsequently.

SUNIL HEALTHCARE LIMITED

e. Remote e-Voting Instructions for shareholders post change in the Login mechanism for Individual shareholders holding securities in demat mode, pursuant to SEBI circular dated December 9, 2020: The detail instructions for Remote e-voting are as under:

Pursuant to SEBI circular dated December 9, 2020 on e-Voting facility provided by Listed Companies, Individual shareholders holding securities in demat mode can vote through their demat account maintained with Depositories and Depository Participants only post 9th June, 2021.

Shareholders are advised to update their mobile number and email Id in their demat accounts to access e-Voting facility.

Login method for Individual shareholders holding securities in demat mode/ physical mode is given below:

Type of shareholders	Login Method
I) Individual Shareholders holding securities in demat mode with NSDL	• If you are already registered for NSDL IDeAS facility, please visit the e-Services website of NSDL. Open web browser by typing the following URL: https://eservices.nsdl.com either on a Personal Computer or on a mobile. Once the home page of e-Services is launched, click on the "Beneficial Owner" icon under "Login" which is available under 'IDeAS' section. A new screen will open. You will have to enter your User ID and Password.
	 After successful authentication, you will be able to see e-Voting services. Click on "Access to e-Voting" under e-Voting services and you will be able to see e-Voting page. Click on company name or e-Voting service provider name and you will be re-directed to e-Voting service provider website for casting your vote during the remote e-Voting period or joining virtual meeting & voting during the meeting.
	• If the user is not registered for IDeAS e-Services, option to register is available at https://eservices.nsdl.com . Select "Register Online for IDeAS "Portal or click at https://eservices.nsdl.com/SecureWeb/ldeasDirectReg.jsp
	• Visit the e-Voting website of NSDL. Open web browser by typing the following URL: https://www.evoting.nsdl.com/ either on a Personal Computer or on a mobile. Once the home page of e-Voting system is launched, click on the icon "Login" which is available under 'Shareholder/Member' section. A new screen will open. You will have to enter your User ID (i.e. your sixteen digit demat account number hold with NSDL), Password/OTP and a Verification Code as shown on the screen. After successful authentication, you will be redirected to NSDL Depository site wherein you can see e-Voting page. Click on company name or e-Voting service provider name and you will be redirected to e-Voting service provider website for casting your vote during the remote e-Voting period or joining virtual meeting & voting during the meeting.



II) Individual Shareholders holding securities in demat mode with CDSL	 Existing user of who have opted for Easi / Easiest, they can login through their user id and password. Option will be made available to reach e-Voting page without any further authentication. The URL for users to login to Easi / Easiest are https://web.cdslindia.com/myeasi/home/login or www.cdslindia.com and click on New System Myeasi. After successful login of Easi / Easiest the user will be also able to see the E Voting Menu. The Menu will have links of e-Voting service provider i.e. NSDL, KARVY, LINK NTIME, CDSL. Click on e-Voting service provider name to cast your vote.
	• If the user is not registered for Easi/Easiest, option to register is available at https://web.cdslindia.com/myeasi/Registration/EasiRegistration
	 Alternatively, the user can directly access e-Voting page by providing demat Account Number and PAN No. from a link in www.cdslindia.com home page. The system will authenticate the user by sending OTP on registered Mobile & Email as recorded in the demat Account. After successful authentication, user will be provided links for the respective ESP where the E Voting is in progress.
III) Individual Shareholders (holding securities in demat mode) &	 You can also login using the login credentials of your demat account through your Depository Participant registered with NSDL/CDSL for e-Voting facility.
login through their depository participants	 Once login, you will be able to see e-Voting option. Once you click on e-Voting option, you will be redirected to NSDL/CDSL Depository site after successful authentication, wherein you can see e-Voting feature. Click on company name or e-Voting service provider name and you will be redirected to e-Voting service provider website for casting your vote during the remote e-Voting period or joining virtual meeting & voting during the meeting.
IV) Individual Shareholders holding securities	1. Open the internet browser and launch the URL: https://instavote.linkintime.co.in
in Physical mode & evoting service Provider is LINKINTIME.	Click on "Sign Up" under 'SHARE HOLDER' tab and register with your following details: -
	A. User ID: Shareholders/ members holding shares in physical form shall provide Event No + Folio Number registered with the Company.
	B. PAN: Enter your 10-digit Permanent Account Number (PAN) (Members who have not updated their PAN with the Depository Participant (DP)/ Company shall use the sequence number provided to you, if applicable.
	C. DOB/DOI: Enter the Date of Birth (DOB) / Date of Incorporation (DOI) (As recorded with your DP / Company - in DD/MM/YYYY format)
	D. Bank Account Number: Enter your Bank Account Number (last four digits), as recorded with your DP/Company.
	 Shareholders/ members holding shares in physical form

number in 'D' above

but have not recorded 'C' and 'D', shall provide their Folio

SUNIL HEALTHCARE LIMITED

- ➤ Set the password of your choice (The password should contain minimum 8 characters, at least one special Character (@!#\$&*), at least one numeral, at least one alphabet and at least one capital letter).
- Click "confirm" (Your password is now generated).
- 2. Click on 'Login' under 'SHARE HOLDER' tab.
- Enter your User ID, Password and Image Verification (CAPTCHA) Code and click on 'Submit'.
- 4. After successful login, you will be able to see the notification for e-voting. Select **'View'** icon.
- 5. E-voting page will appear.
- Refer the Resolution description and cast your vote by selecting your desired option 'Favour / Against' (If you wish to view the entire Resolution details, click on the 'View Resolution' file link).
- 7. After selecting the desired option i.e. Favour / Against, click on 'Submit'. A confirmation box will be displayed. If you wish to confirm your vote, click on 'Yes', else to change your vote, click on 'No' and accordingly modify your vote.

V) Institutional shareholders:

Institutional shareholders (i.e. other than Individuals, HUF, NRI etc.) and Custodians are required to log on the e-voting system of LIIPL at https://instavote.linkintime.co.in and register themselves as 'Custodian / Mutual Fund / Corporate Body'. They are also required to upload a scanned certified true copy of the board resolution /authority letter/power of attorney etc. together with attested specimen signature of the duly authorised representative(s) in PDF format in the 'Custodian / Mutual Fund / Corporate Body' login for the Scrutinizer to verify the same.

Individual Shareholders holding securities in Physical mode & evoting service Provider is LINKINTIME, have forgotten the password:

- Click on 'Login' under 'SHARE HOLDER' tab and further Click 'forgot password?'
- Enter User ID, select Mode and Enter Image Verification (CAPTCHA) Code and Click on 'Submit'.
 - In case shareholders/ members is having valid email address, Password will be sent to his / her registered e-mail address.
 - Shareholders/ members can set the password of his/her choice by providing the information about the particulars of the Security Question and Answer, PAN, DOB/DOI, Bank Account Number (last four digits) etc. as mentioned above.
 - The password should contain minimum 8 characters, at least one special character (@!#\$&*), at least one numeral, at least one alphabet and at least one capital letter.

SUNIL HEALTHCARE LIMITED

Individual Shareholders holding securities in demat mode with NSDL/ CDSL have forgotten the password:

- Shareholders/ members who are unable to retrieve User ID/ Password are advised to use Forget User ID and Forget Password option available at abovementioned depository/ depository participants website.
 - It is strongly recommended not to share your password with any other person and take utmost care to keep your password confidential.
 - For shareholders/ members holding shares in physical form, the details can be used only for voting on the resolutions contained in this Notice.
 - > During the voting period, shareholders/ members can login any number of time till they have voted on the resolution(s) for a particular "Event".

Helpdesk for Individual Shareholders holding securities in demat mode:

In case shareholders/ members holding securities in demat mode have any technical issues related to login through Depository i.e. NSDL/ CDSL, they may contact the respective helpdesk given below:

Login type	Helpdesk details
securities in demat mode with	Members facing any technical issue in login can contact NSDL helpdesk by sending a request at evoting@nsdl.co.in or call at toll free no.: 1800 1020 990 and 1800 22 44 30
Individual Shareholders holding securities in demat mode with CDSL	Members facing any technical issue in login can contact CDSL helpdesk by sending a request at helpdesk.evoting@cdslindia.com or contact at 022- 23058738 or 22-23058542-43.

<u>Helpdesk for Individual Shareholders holding securities in physical mode/ Institutional shareholders & evoting service Provider is LINKINTIME.</u>

In case shareholders/ members holding securities in physical mode/ Institutional shareholders have any queries regarding remote e-voting, they may refer the **Frequently Asked Questions** (**'FAQs')** and **InstaVote e-Voting manual** available at https://instavote.linkintime.co.in, under **Help** section or send an email to enotices@linkintime.co.in or Contact Mr. Rajiv Ranjan of LIIPL, C-101, 247 Park, L.B.S. Marg, Vikhroli (West), Mumbai 400 083, Maharashtra, India or call at: - Tel: 022 – 4918 6000.

f. General instructions:

- i) The voting rights of Members shall be in proportion to their shares of the paid up equity share capital of the Company as on cut-off date of 20th September, 2023.
- ii) Any person, who acquires shares of the Company and become member of the Company after sending of the notice and holding shares as of the cut-off date i.e. Wednesday 20th September, 2023, may obtain the login ID and password by following the instructions of Remote e-voting
- iii) A person, whose name is recorded in the register of members or in the register of beneficial owners maintained by the depositories as on the cut-off date only shall be entitled to avail the facility of remote e-voting /voting at the Annual General Meeting through e voting.
- iv) A member may participate in the AGM even after exercising his right to vote through remote e-voting but shall not be allowed to vote again at the AGM.
- v) Mr. Tara Chand Sharma, Practicing Company Secretary (Membership No.5749 and CP no is 4078) and Proprietor of M/s. Jain Sharma & Associates, Company Secretaries, Jaipur has been appointed as the Scrutinizer to scrutinize the e-voting and remote E voting process in a fair and transparent manner.

SUNIL HEALTHCARE LIMITED

- vi) The Scrutinizer shall, immediately after the conclusion of voting at the Annual General Meeting unblock the votes cast through remote e voting and e-voting in the presence of at least two witnesses not in the employment of the Company and shall make within two working days of the conclusion of the Annual General Meeting, a consolidated Scrutinizer's Report of the total votes cast in favour or against, if any, forthwith to the Chairman or a person authorised by him in writing, who shall countersign the same and declare the result of the voting.
- vii) The results declared along with the Scrutinizer's Report shall be placed on the Company's website www.sunilhealthcare.com and on the website of LIIPL at https://instavote.linkintime.co.in after the declaration of result by the chairman or a person authorised by him in writing. The result shall also be immediately uploaded at website of the BSE Limited and shall be forwarded to the Calcutta Stock Exchange Limited.
- viii) Subject to receipt of requisite number of votes, the Resolutions shall be deemed to have been passed on the date of AGM i.e. 27th September, 2023.

PROCESS FOR JOINING AND ATTENDING THE 49TH AGM THROUGH VC/OAVM

- 21. The Company will provide VC/OVAM facility to its members for participating in Annual General Meeting. The Company has appointed M/s Link Intime India Private Limited, as an agency to Provide Video conferencing and evoting facility in the 49th Annual General meeting at its **Insta meet** platform at https://instameet.linkintime.co.in
 - A) The following are guidelines and procedure to be adopted by the Members for joining and attending the AGM at **InstaMeet platform:**
 - 1. Open the internet browser and launch the URL: https://instameet.linkintime.co.in
 - Select the "Company" and 'Event Date' and register with your following details: -
 - A. Demat Account No. or Folio No: Enter your 16 digit Demat Account No. or Folio No
 - Shareholders/ members holding shares in CDSL demat account shall provide 16 Digit Beneficiary ID
 - Shareholders/ members holding shares in NSDL demat account shall provide 8 Character
 DP ID followed by 8 Digit Client ID
 - Shareholders/ members holding shares in **physical form shall provide** Folio Number registered with the Company
 - **B.** PAN: Enter your 10-digit Permanent Account Number (PAN) (Members who have not updated their PAN with the Depository Participant (DP)/ Company, shall use the sequence number provided to you, if applicable.
 - C. Mobile No.: Enter your mobile number.
 - **D. Email ID:** Enter your email id, as recorded with your DP/Company.
 - Click "Go to Meeting" (You are now registered for InstaMeet and your attendance is marked for the meeting).

Please refer the instructions (annexure) for the software requirements and kindly ensure to install the same on the device which would be used to attend the meeting. Please read the instructions carefully and participate in the meeting. You may also call upon the InstaMeet Support Desk for any support on the dedicated number provided to you in the instruction/ InstaMEET website.

B) Instructions for Shareholders/ Members to Speak during the Annual General Meeting through InstaMeet:

1. Shareholders who would like to speak during the meeting must register their request 7 days in advance (till September 20, 2023) with the company on the mentioning their name, demat account number/ folio number, email id, mobile number at cs@sunilhealthcare.com or info@sunilhealthcare.com, the management will exercise its discretion based upon numbers of speaker and availability of time.

SUNIL HEALTHCARE LIMITED

- 2. Shareholders will get confirmation on first cum first basis depending upon the provision made by the company.
- 3. Shareholders will receive "speaking serial number" once they mark attendance for the meeting.
- 4. Other shareholder may ask questions to the panellist, via active chat-board during the meeting.
- 5. Please remember speaking serial number and start your conversation with panellist by switching on video mode and audio of your device.

Shareholders are requested to speak only when moderator of the meeting/ management will announce the name and serial number for speaking.

C) Instructions for Shareholders/ Members to Vote during the Annual General Meeting through InstaMeet:

Once the electronic voting is activated by the scrutinizer/ moderator during the meeting, shareholders/ members who have not exercised their vote through the remote e-voting can cast the vote as under:

- 1. On the Shareholders VC page, click on the link for e-Voting "Cast your vote"
- 2. Enter your 16 digit Demat Account No. / Folio No. and OTP (received on the registered mobile number/registered email Id) received during registration for InstaMEET and click on 'Submit'.
- 3. After successful login, you will see "Resolution Description" and against the same the option "Favour/ Against" for voting.
- 4. Cast your vote by selecting appropriate option i.e. "Favour/Against" as desired. Enter the number of shares (which represents no. of votes) as on the cut-off date under 'Favour/Against'.
- 5. After selecting the appropriate option i.e. Favour/Against as desired and you have decided to vote, click on "Save". A confirmation box will be displayed. If you wish to confirm your vote, click on "Confirm", else to change your vote, click on "Back" and accordingly modify your vote.
- 6. Once you confirm your vote on the resolution, you will not be allowed to modify or change your vote subsequently.

Note: Shareholders/ Members, who will be present in the Annual General Meeting through **InstaMeet facility** and have not casted their vote on the Resolutions through remote e-Voting and are otherwise not barred from doing so, shall be eligible to vote through e-Voting facility during the meeting. Shareholders/ Members who have voted through Remote e-Voting prior to the Annual General Meeting will be eligible to attend/ participate in the Annual General Meeting through InstaMeet. However, they will not be eligible to vote again during the meeting.

Shareholders/ Members are encouraged to join the Meeting through Tablets/ Laptops connected through broadband for better experience.

Shareholders/ Members are required to use Internet with a good speed (preferably 2 MBPS download stream) to avoid any disturbance during the meeting.

Please note that Shareholders/ Members connecting from Mobile Devices or Tablets or through Laptops connecting via Mobile Hotspot may experience Audio/Visual loss due to fluctuation in their network. It is therefore recommended to use stable Wi-FI or LAN connection to mitigate any kind of aforesaid glitches.

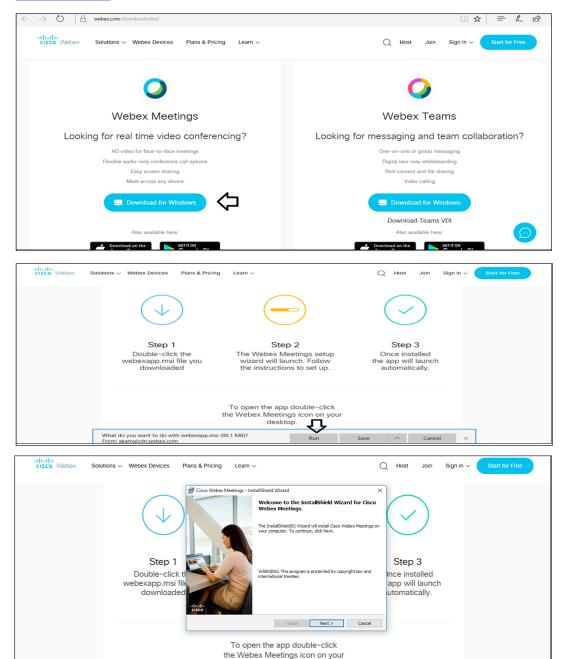


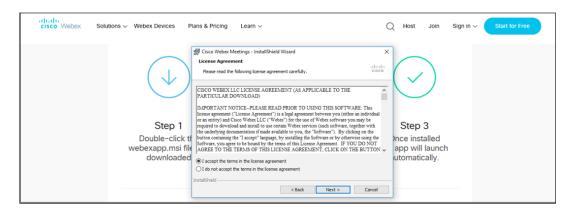
In case shareholders/ members have any queries regarding login/ e-voting, they may send an email to instameet@linkintime.co.in or contact on: - Tel: 022-49186175.

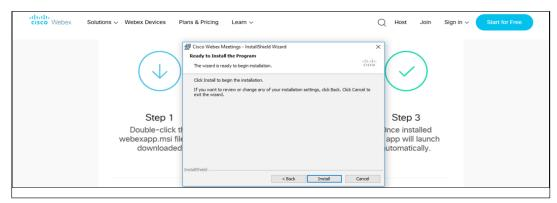
D) Guidelines to attend the AGM proceedings of Link Intime India Pvt. Ltd.: InstaMEET

For a smooth experience of viewing the AGM proceedings of Link Intime India Pvt. Ltd. InstaMEET, shareholders/ members who are registered as speakers for the event are requested to download and install the Webex application in advance by following the instructions as under:

a) Please download and install the Webex application by clicking on the link https://www.webex.com/downloads.html/







or

b) If you do not want to download and install the Webex application, you may join the meeting by following the process mentioned as under:

Step 1	Enter your First Name, Last Name and Email ID and click on Join Now.
1 (A)	If you have already installed the Webex application on your device, join the meeting by clicking on Join Now
1 (B)	If Webex application is not installed, a new page will appear giving you an option to either Add Webex to chrome or Run a temporary application. Click on Run a temporary application, an exe file will be downloaded. Click on this exe file to run the application and join the meeting by clicking on Join Now







Annexure to the Notice

ANNEXURE: 1

Information on Directors recommended for appointment/re-appointment of Director as required under Regulation 36(3) of SEBI (LODR) Regulations, 2015 and Details required as per Secretarial Standard (SS2) as under:-

Name of Director	Mr. (Amb.)Krishna Venkatachalam Rajan
DIN	02777067
Date of Birth /Age	12.03.1941
Date of Appointment	13.02.2019
No. of share Held in the Company	NIL
Qualification	Former Member of the Indian Foreign Service.
Brief Resume and Nature of Experience	Mr. K.V. Rajan has nearly forty years of diplomatic service, he was entrusted with diverse responsibilities which covered political, economic, cultural, academic, media-related and multilateral work and developed intimate knowledge about most countries and major international institutions in the world. After retirement as Secretary, Ministry of External Affairs his services were extended in the capacity of Advisor, Minister of External Affairs.
Directorships held in other public Companies [excluding foreign and private Companies]	Nil
Memberships / Chairmanships of Audit & Stakeholders Relationship Committees of other Public Companies	1 (Chairman of Stakeholder Relationship Committee of Sunil Healthcare Ltd.)
Inter-se relationship with other Directors	No relation with other director
Terms & Condition of appointment or re-appointment along with detail of remuneration sought to be paid	Re-appointment as Non-Executive Director, retire by rotation. No remuneration will be paid except sitting fees.
Last Remuneration Drawn	Rs. 51,000/- (Sitting Fees)*
No. of Board meeting attended during the year (FY 2022-23)	5

Note: * After TDS @10%

1) No directors, Key Managerial Personnel's or their relatives except Mr. K.V. Rajan, being appointee for position of Director, retire by rotation are directly or indirectly concerned/interested in the Resolution no. 2.

By order of the Board of Directors For SUNIL HEALTHCARE LIMITED

SATYENDU PATTNAIK COMPANY SECRETARY & COMPLIANCE OFFICER

FCS-7736 Place – New Delhi Dated- August 11, 2023 Email: cs@sunilhealthcare.com Contact No. 011-49435541

Reg. Office:

38E/252A, Vijay Tower, Shahpurjat, New Delhi-110049 CIN No: L24302DL1973PLC189662 Phone No: +91-11-49435555/00 Fax no 011-43850087 Email ID: info@sunilhealthcare.com

Web; www.sunilhealthcare.com

SUNIL HEALTHCARE LIMITED

SUNIL HEALTHCARE LIMITED

Regd. Office: 38E/252-A, Vijay Tower, Shahpurjat, New Delhi-110049

CIN- L24302DL1973PLC189662 / Email: info@sunilhealthcare.com / Webiste: www.sunilhealthcare.com

Tel: +91-11-49435555/00 Fax: +91-11-43850087

BOARD'S REPORT

TO THE MEMBERS OF SUNIL HEALTHCARE LIMITED

Your Directors have great pleasure in presenting the 49th Directors Report on the business and operations together with the audited financial statement of your Company for the year ended 31st March 2023.

FINANCIAL RESULTS

(₹ in Lacs)

Particulars	Standalone		Conso	lidated
	2022-23	2021-22	2022-23	2021-22
Revenue from Operation	11182.95	11637.29	11049.10	11916.41
Other Income	162.92	155.42	449.64	167.55
Total Revenue	11345.87	11792.71	11498.74	12083.96
Total Expenditure including other Expenditure (Excluding Depreciations & Interest)	9252.26	9856.15	9432.48	10177.88
Profit before depreciation and Finance Cost	2093.61	1936.56	2066.26	1906.08
Finance Cost	416.75	348.88	416.75	348.88
Depreciation	701.00	630.57	701.18	630.73
Profit before tax (continued operation)	975.86	957.11	948.33	926.47
Less : - Tax Expenses Net (continued operation)	278.17	279.43	280.12	284.41
Profit after Tax from (continued operation)	697.69	677.68	668.21	642.06
Profit before Tax (discontinued operation)	0	0	0	0
Less : - Tax Expenses Net (discontinued operation)	0	0	0	0
Profit after Tax from (discontinued operation)	0	0	0	0
PBT (both continued & discontinued operation)	975.86	957.11	948.33	926.47
PAT (both continued & discontinued operation)	697.69	677.68	668.21	642.06
Other Comprehensive Income	(4.11)	(5.97)	(64.02)	(18.36)
Total Comprehensive Income	693.58	671.71	604.20	623.76
Earning per Shares (both continued and discontinued operation)	6.80	6.61	6.52	6.26

COMPANY OVERVIEW AND STATE OF COMPANY'S AFFAIRS

The Directors of the Company are glad to inform you that your company is the leading Hard shell capsule manufacturer in India and Pioneer in double lock and triple lock technology for capsules in India. The Company had started production of HPMC Capsule in August 2018 and in short span of time the sales brought in from HPMC have led to better performance.

Your company also have Global Presence with Subsidiaries in USA and Mexico during the year. The company is WHO-

SUNIL HEALTHCARE LIMITED

GMP certified Company and has also been recognized as "Star Export House" by GOI. The management is optimistic about the future outlook of the company in short, medium and long-term.

The Plant of your company is located at Alwar which is easily accessible by air, road and rail. Indira Gandhi International Airport is the nearest Airport located at a distance of 163 kms. It is also connected well by roads to some major cities of Rajasthan like Jaipur.

The Company deals in Business segment of Manufacturing Empty Hard Capsule Shells and the choice in nine size available are 00, 0SEL, 0EL, 0,1,2,3, 4, 5. The company has increased its installed capacity from **13 billion to 15 billion** capsules at the existing facility in financial year 2021-22. The company enjoys immense credibility in various Global Market. The management of the company Continued focus on achieving cost optimization and yield improvements through Economies of Scale. The company also renewed interest in the business with an aim to become the one of the leading Hard Shell Capsule manufacturer in the world.

IMPACT OF COVID-19 PANDEMIC ON OPERATION OF THE COMPANY

FY 20 saw the onset of Covid-19 Pandemic at the closing stages of the Financial Year in India and still in FY 21, financial year 22 and starting of financial year 2023, India and most part of world are in third and fourth waves of the Covid-19 pandemic, caused much loss of life and economy.

Challenges of inclement Raw material pricing, coupled with increase in logistics cost due to increase in fuel price due to Covid-19 and recent war which is going on between Russia and Ukraine since long period of time, demand side uncertainty is a deterrent on the earnings of the Company, however, the company has taken various steps to curb the cost and make its product more qualitative, affordable and competitive.

The physical and emotional wellbeing of employees of the company continues to be a top priority for your Company, the Company has taken several initiatives to support employees and their families during this difficult phase of pandemic

The Company has attempted to mitigate the impact of this pandemic on its Operations through strict adoption of the prescribed Health and Safety Guidelines of the Honourable State and Central Governments. Work from home facilities had been provided to team members as per the recommendations of the Authorities. At the Plant level, Operations had been undertaken keeping all requisite considerations of Health and Safety at the forefront.

FINANCIAL PERFORMANCE:

During the F.Y. 2022-23 (standalone) the Company had reported Turnover/Revenue from operation of ₹ **11182.95** lakhs as against ₹ **11637.29** Lakhs in the F.Y. 2021-22 with marginal decrease by 3.90%, Profit before depreciation and Finance Cost increased by 8.11%, Profit before Tax increased by 1.96%, Profit after Tax increased by 2.95% and Loss in other comprehensive Income (OCI) reduced by 31.16% as compared to financial year 2021-22.

During the F.Y. 2022-23, the Company had reported on a consolidated basis, the total revenue from the operation is ₹ **11049.10** Lakhs, Profit before depreciation and Finance Cost is ₹ **2066.26** Lakhs, Profit before tax is ₹ 948.33 Lakhs and Profit after Tax is ₹ 668.21 Lakhs and other Comprehensive Income is ₹ (64.02) Lakhs.

The Management of the Company is committed to improve the performance in the coming year to achieve better production, sales and profit by using the optimum product mix and explore new avenue to achieve overall growth of the Company. Further there is no change in the nature of the business of the company.

FOREIGN WHOLLY OWNED SUBSIDIARY AND SUBSIDIARY OF THE COMPANY

During the year the company had Wholly Owned Subsidiary namely "Sunil Healthcare North America LLC" in the United States of America, which was registered on 26th July, 2016 and a subsidiary namely "Sunil Healthcare Mexico SA DE CV"" in the city of San Luis Postosi, Mexico, United Mexican States, which was registered on 1st February, 2017.

SUNIL HEALTHCARE LIMITED

DETAILS OF SUBSIDIARIES PERFORMANCES

Pursuant to the provision of Section 129 (3) of the Companies Act 2013, a statement containing salient features of financial statement of subsidiaries in **FORM AOC-1** is attached herewith and marked **Annexure A**. In accordance with section 136 of Companies Act 2013, the separate financial statements in respect of each of the subsidiary companies shall be kept open for inspection at the registered office of the Company during working hours for period of 21 days before the date of Annual General Meeting. Your Company will also make available these documents upon request by any member of the Company interested in obtaining the same.

EXPANSION OF THE PROJECT

The Company has its production capacity of manufacturing of Empty Hard Capsule shell of 13 billion p.a. since financial year 2017-18. During the year 2021-22, the Production Capacity of manufacturing of Empty Hard Capsule shell increased to 15.00 billion p.a.

TRANSFER TO RESERVE

During the year the Company did not transfer any amount in Reserve.

DIVIDEND

With a view to finance expansion from internal accrual for the growth of the Company, the Directors of the Company did not recommend any dividend for the year ended March 31, 2023.

SHARE CAPITAL

During the year under review the Company has authorised capital of $\ref{thm:prop}$ 17,00,00,000/- divided into 1,08,00,000 (One Crore Eight Lakhs) equity shares of $\ref{thm:prop}$ 10/- (Rupees Ten) each and 620000 (Six lakhs and twenty thousands) Redeemable Non-cumulative and Non-participatory preference Shares of $\ref{thm:prop}$ 100/- (Rupees Hundred) each.

The paid up Share Capital of the Company as on March 31, 2023 was ₹ 16,07,97,500 divided into ₹ 10,25,47,500 Equity share capital and ₹ 5,82,50,000 of 0.01% Redeemable Non-cumulative and Non-participatory preference Shares (RPS).

DIRECTORS AND KEY MANAGERIAL PERSONNEL:

CESSATION

Pursuant to Provisions of Section 152 of the Companies Act, 2013 Mr. Krishna Venkatachalam Rajan, Non-Executive Director ((DIN: 02777067), retired as Non-Executive Director and, being eligible, offers himself for re-appointment as Non-Executive Director of the Company liable to retire by rotation.

Except above, during the financial year 2022-23, no Directors/KMPs retired or ceased their office.

APPOINTMENT/ RE-APPOINTMENT

Pursuant to provisions of Section 149 and applicable provisions of the Companies Act, 2013, and Regulation 17 of and other applicable regulations of the Securities and Exchange Board of India (Listing Obligations and Disclosure Requirements) Regulations, 2015, the change in designation Mr. Sanjay Kumar Kaushik (DIN: 00329013) from Independent Director to Non- Executive Director of the Company, liable to retire by rotation w.e.f. September 28, 2022 was approved through special resolution by shareholders at its 48th Annual General Meeting held on September 28, 2022.

pursuant to the provision of Section 149, 152 and 164 read with Schedule IV and all other applicable provision of the Companies Act, 213 and the Companies (Appointment and Qualification of Directors) Rules, 2014 (including and statutory modification(s) or re- enactment thereof for the time being in force) and Regulation 16, 17 and 17A of the

SUNIL HEALTHCARE LIMITED

SEBI(Listing Obligation and Disclosure Requirement) Regulations, 2015, the appointment of Mrs. Mudita Chaturvedi (DIN: 02384403), was approved through Special Resolution by the shareholders in its 48th Annual General Meeting held on September 28, 2022 for a period of 5 years starting from September 28, 2022 upto September 27, 2027, not liable to retire by rotation.

DECLARATION BY INDEPENDENT DIRECTORS

During the reporting period, pursuant to the provisions of Section 149(7) of the Companies Act, 2013, all Independent Directors have given declaration that they meet the criteria of independence as laid down under Section 149(6) of the Companies Act, 2013 and under Regulation 16(1)(b) of SEBI (Listing Obligation & Disclosure Requirement) Regulation, 2015.

NUMBER OF MEETING OF BOARD OF DIRECTORS

During the Financial Year 2022-23, the Board of Directors met out five times on 06.05.2022, 20.07.2022, 14.11.2022, 07.01.2023 and 14.02.2023. The details of attendance of each director at the Board Meeting are provided in the Corporate Governance Report in **Annexure-G**, which is part of Annual Report.

MEETING AND COMPOSITION OF COMMITTEES OF THE BOARD

The details of meetings, composition and attendance of each member of the committee at the committee meetings are provided in the Corporate Governance Report in **Annexure-G**, which is part of the Annual Report.

During the year all the recommendations made by the Audit Committee were accepted by the Board

AUDITOR AND AUDITOR'S REPORT

STATUTORY AUDITOR

M/s. Singhi & Co., Chartered Accountants, having Firm registration no. 302049E, was appointed as Statutory Auditors of the company by the shareholders at its 48th Annual General Meeting held on September 28, 2022 for the first term of five consecutive years starting from conclusion of 48th Annual General Meeting till the conclusion of 53rd AGM to be held in the year 2027.

M/s. Singhi & Co. has been in the profession for over 80 years and is one of the well reputed audit firm in the country. They provide varied services which include assurance, risk advisory, taxation, corporate finance etc. They serve multiple listed companies and have tremendous experience in the field of audit. Singhi & Co. has 26 partners with 8 offices across the country. They are Indian members of Moore Global network.

AUDITOR'S REPORT

The Auditors' Report on standalone and consolidated financial statements for the year 2022-23 forming part of the Annual Report. The Auditors' Report does not contain any qualifications, reservations, adverse remarks, disclaimer or emphasis of matter. Notes to the Financial Statements are self-explanatory and do not call for any further comments.

SECRETARIAL AUDIT

Pursuant to provisions of section 204 of the Companies Act, 2013 and The Companies (Appointment and Remuneration of Managerial Personnel) Rules, 2014 the Company has appointed M/s ATCS & Associates, Company Secretaries, Jaipur as Secretarial Auditors of the Company for financial year 2022-23. The Secretarial Audit Report for the financial year ended March 31, 2023 is annexed herewith and marked as **Annexure B** to this Report. The Secretarial Auditors' Report contain any observation/qualifications, reservations, adverse remarks, disclaimer or emphasis of matter is self-explanatory and does not require further explanation. The Board in its meeting held on May 29, 2023 has appointed M/s ATCS & Associates, Practicing Company Secretary, Jaipur as Secretarial Auditor of the Company for the financial year 2023-24.

SUNIL HEALTHCARE LIMITED

COST AUDITOR

Pursuant to Section 148 of the Companies Act, 2013 read with The Companies (Cost Records and Audit) Amendment Rules, 2014, the maintenance of cost audit records is not applicable on the Company.

INTERNAL AUDITOR

Pursuant to Section 138 of the Companies Act, 2013 read with The Companies (Accounts) Rules, 2014, the Internal Audit Records maintained by the Company.

The Board had already appointed Agarwal S. Lal & Co., Chartered Accountants as Internal Auditors to undertake the Internal Audit of the Company for the financial year 2022-23.

Further, the appointment of M/s. Agarwal S. Lal & Co., Chartered Accountants as Internal Auditors for financial year 2023-24 was approved by the Board upon the recommendation of the Audit Committee upon such terms and conditions as mutually agreed, in its meeting held on 29.05.2023.

ANNUAL RETURN

The Annual Return for Financial year 2021-22 can be accessed at https://www.sunilhealthcare.com/uploads/investorrelationpdf/6905Annual%20Return_MGT-7_2021-22.pdf.

The draft Annual Return for financial Year 2022-23 can be accessed at https://www.sunilhealthcare.com/annual-return-mgt

FRAUD REPORTING

There were no frauds found which have been reported to the Audit Committee / Board members as well as to the Central Government.

PARTICULARS OF RELATED PARTY TRANSACTIONS

All the related party transactions which were repetitive in nature, entered on arm's length basis in the ordinary course of business and compliance with Section 188 (1) of the Companies Act 2013 read with rules made there under, Regulation 23 of SEBI (Listing Obligations and Disclosure Requirements) Regulations, 2015 and other applicable provisions of the Law. During the year under review, no related party transaction as referred under Section 188 of the Companies Act, 2013 were entered except the transaction on an arm's length basis and in the ordinary course of business. Particulars of all such contracts and arrangements with Related Parties are given in the prescribed **Form AOC-2** as appended as **Annexure C** to this Report. Further Complete Disclosures of all related party transactions are **given in Note no. 37** to Notes to Financial Statements as per the provisions of IND-As 24. There was no related party transaction which is in conflict with the interest of the Company. The policy on the Related Party Transaction are available on the website of the Company at link https://www.sunilhealthcare.com/uploads/filemanager/2802Related%20Party%20 Transaction%20Policy_30052019.pdf

PARTICULARS OF EMPLOYEES:

Disclosures with respect to the remuneration of Directors, KMPs and employees as required under section 197(12) of the Companies Act, 2013 read with Rule 5(1) of the Companies (Appointment and Remuneration of Managerial Personnel) Rules, 2014 as Amendment from time to time appended as **Annexure D** to this Report.

SUNIL HEALTHCARE LIMITED

CONSERVATION OF ENERGY, TECHNOLOGY ABSORPTION, RESEARCH & DEVELOPMENT AND FOREIGN EXCHANGE

EARNINGS & OUTGO:

Information on conservation of Energy, Technology absorption, Foreign Exchange earnings and outgo required to be disclosed under Section 134 of the Companies Act, 2013 read with Companies (Accounts) Rules, 2014 are set out in a separate statement given in the **Annexure 'E'** forming part of this report.

INSURANCE AND RISK MANAGEMENT

During the Financial Year 2022-23, the assets of the Company were adequately insured against the loss of fire and earthquake. In addition to this coverage, a statutory public liability insurance policy has been taken to cover by Company for providing against the public liability arising out of industrial accident for employees working in plant. The provision of Risk Management under Regulation 21 (5) of the SEBI (Listing Obligation & Disclosure Requirement), Regulation, 2015, is not applicable on the Company but the Company has voluntarily constituted a Risk Management Committee.

The Risk Management Committee consists of three members' as on March 31, 2023 viz. Mr. Rakesh Mohan, Chairman, Mr. Sanjay Kaushik, Member, and Mr. Harish Pal Kumar, Member. The Company has in place Risk Management System which takes care of risk identification, assessment and mitigation. There are no risks which in the opinion of the Board threaten the existence of the Company. Risk factors and its mitigation are covered extensively in the **Management Discussion and Analysis Report forming part of this Board's Report.**

CORPORATE SOCIAL RESPONSIBILITY

The main objective of the Company's CSR policy is to lay down guidelines for the Company to make CSR a business process for sustainable development of the society at large. It aims to enhance and implement the society welfare measures by the Company in a well structural manner on short and long term basis with a vision of making Sunil Healthcare Limited to act as Good Corporate Citizen. CSR is an evolving concept at Sunil Healthcare Limited, it's been there since incorporation, we have promised to ourselves to take up the responsibility of ensuring a healthy ecosystem. SHL's CSR program is anchored on the continuing commitment to improve the quality of living conditions and opportunities for the differently able without regard to their faith, origin or gender. The terms of reference of the CSR Committee are given in the Corporate Governance Report. The details of CSR Policy of the Company also available on the website of the Company at web https://www.sunilhealthcare.com/uploads/filemanager/3496CSRPolicy_13082018.pdf. The Annual Report on CSR Activities is appended as **Annexure F** to this Board's Report.

CORPORATE GOVERNANCE

In terms of Regulation 34 and other applicable regulation of SEBI (LODR) Regulations, 2015, a report on Corporate Governance along with Statutory Auditors' Certificate as required by the Listing Regulation confirming its compliance with the corporate governance requirement are appended as **Annexure G** to this Board's Report.

WHISTLE BLOWER POLICY/ VISIL MECHANISM

During the year there was no case filed under this policy. The details of this Policy are stated in the Corporate Governance Report and also available on the website of the Company at web link https://www.sunilhealthcare.com/uploads/filemanager/7626q-1.pdf.

DISCLOSURE UNDER SECTION 22 OF SEXUAL HARASSMENT OF WOMEN AT WORKPLACE (PREVENTION, PROHIBITION AND REDRESSAL) ACT, 2013:

The Company has in place a **Policy on prohibition of Sexual harassment of employees** in the Company in line with the requirement of the Sexual Harassment of Women at Workplace (Prevention, Prohibition and Redressal) Act, 2013.



Composition of SHL's Internal Complaint Committee (ICC): The ICC was reconstituted with effect from 02.11.2018. As on March 31, 2023 the Composition of ICC was as under

- 1. Mrs. Rekha Gupta Presiding officer
- 2. Mr. Suresh Yadav.-Member
- 3 Mr. Vijay Kumar Puniyani- Independent Member
- 4 Mrs. Anita Kaul- Member

ICC's Report on the complaints from January 01, 2022 to December 31, 2022:

- a) Number of complaint received during year: NIL
- b) Number of complaint disposed off : NII
- c) Number of cases pending for more than 90 days: NIL
- d) Number of workshop or training programme organized against sexual harassment: 1 (20.10.2022)
- e) Nature of action taken, if any, by the Company: NOT APPLICABLE

The **Policy on Prohibition of Sexual harassment of employees** is available on the website of the Company at link https://www.sunilhealthcare.com/uploads/filemanager/2884PreventionOf%20SEXUAL%20HARRASMENT%20 POLICY02112018%20(1).pdf.

NOMINATION & REMUNERATION POLICY

The Nomination & Remuneration Committee of the Company formulated a criteria's for determining qualifications, positive attributes and independence of a director and other matters provided under Sub-section (3) of Section 178 of the Companies Act, 2013 and recommended to the Board a policy relating to the remuneration for the directors, key managerial personnel and other employees. The brief of Nomination & Remuneration Policy is stated in the Corporate Governance Report in **Annexure-G** and also full Nomination & Remuneration policy is available on the website of the Company at link https://www.sunilhealthcare.com/uploads/filemanager/8333NOMINATION%20AND%20REMUNERATION%20POLICY-130820018.pdf.

PERFORMANCE EVALUATION OF DIRECTORS

Pursuant to the provisions of the Companies Act, 2013 and SEBI (Listing Obligation and Disclosure Requirement) Regulation, 2015, the Board has carried out an annual performance evaluation of its own performance, the directors individually as well as the evaluation of the working of its Audit Committee, Nomination & Remuneration and other committees as per the Board Evaluation policy, which is available at website of the company at web link https://www.sunilhealthcare.com/uploads/filemanager/5816q-8.pdf. A structured questionnaire was prepared after taking into consideration inputs received from the Directors, covering various aspects of the Board's functioning such as adequacy of the composition of the Board and its Committees, Board culture, execution and performance of specific duties, obligations and governance. A separate exercise was carried out to evaluate the performance of individual Directors including the Chairman of the Board, who were evaluated on parameters such as level of engagement and contribution, independence of judgment, safeguarding the interest of the Company and its minority shareholders etc. The performance evaluation of the Independent Directors was carried out by the entire Board. The performance evaluation of the Chairman and the Non-Independent Directors was carried out by the Independent Directors

The outcome of the Board Evaluation for Financial year 2021-22, which was carried out in financial year 2022-23 was as under:

(i) All Non-Independent Directors

Mr. Anil Kumar Khaitan: 4.00 (Exceeds Expectation), Mr. K.V. Rajan 3.67 (Exceeds expectation) and Mrs. Mudita Chaturvedi: 3.33 (meets expectation).

SUNIL HEALTHCARE LIMITED

(ii) Independent Directors

Mr. Harish Pal Kumar: 4.00 (Exceeds Expectation) – Part A & B, Mr. Rakesh Mohan: 4.0(Exceeds expectation)- Part A & 3.83 (exceeds expectation) – Part B, Mr. Sanjay Kumar Kaushik: 3.5(meets expectation)-Part A & 4.00 (exceeds expectation) – Part B, Mr. Bejon Misra: 3.83 (exceeds Expectation) – Part A & B.

(iii) The Chairman and Managing Director.

The results of the Evaluation of The Chairman and Managing Director was 4.00 (Exceeds Expectation).

(iv) The Board as whole.

The results of the Evaluation of performance of the Board as whole was 3.86 (Exceeds Expectation)

(v) The Audit Committee and Nomination and Remuneration Committee.

The result of the evaluation of performance of the Audit Committee and Nomination and Remuneration Committee were 3.86 (Exceeds Expectation) and 4.00 (Exceeds Expectation) respectively.

The Board Evaluation of Financial year 2022-23 will be carried on during the financial year 2023-24.

INDEPENDENT DIRECTOR'S MEETING

During the year under review, one meeting of the Independent Directors of your Company was held on 27.02.2023 without the presence of any member of Management. The Meeting are conducted in an informal and flexible manner to enable the Independent Directors to discuss matters pertaining to, inter alia, review of performance of Non-Independent Directors and the Board as a whole, review the performance of the Chairman of the Company (taking into account the views of the Executive and Non-Executive Directors), review the performance of the Company, assess the quality, quantity and timeliness of flow of information between the Company Management and the Board that is necessary for the Board to effectively and reasonably perform their duties.

INTERNAL FINANCIAL CONTROLS WITH RESPECT TO THE FINANCIAL STATEMENTS

The Company maintains adequate internal control system and procedures commensurate with its size and nature of operations. The internal control systems are designed to provide a reasonable assurance over reliability in financial reporting, ensure appropriate authorisation of transactions, safeguarding the assets of the Company and prevent misuse/ losses and legal compliances.

The internal control system includes a well-defined delegation of authority and a comprehensive Management Information System coupled with quarterly reviews of operational and financial performance, a well-structured budgeting process with regular monitoring of expenses and Internal audit. The Internal Audit reports are periodically reviewed by the management and the Audit Committee and necessary improvements are undertaken, if required.

PUBLIC DEPOSIT

Your Company has not accepted any public deposit within the meaning of provisions of section 73 of the Companies Act, 2013 read with the Companies (Acceptance of Deposits) Rules, 2014 and there is no outstanding deposit due for re-payment.

PARTICULARS OF LOANS, GUARANTEES OR INVESTMENTS:

The Company has not given any loans or guarantees covered under the provisions of section 186 of the Companies Act, 2013. Further the Company had invested in its subsidiaries viz. Sunil Healthcare Mexico SA.De. CV. 2,999 Equity Shares (2,999 shares of MXP1) Sunil Healthcare North America LLC 2,000 Equity Shares of US\$10/- each. Total value of Unquoted Investment as on March 31, 2023 was ₹ 0.10 lakhs.

SUNIL HEALTHCARE LIMITED

SIGNIFICANT MATERIAL CHANGES AFTER BALANCE SHEET DATE AFFECTING FINANCIAL POSITION

There are no change and commitments which affecting the financial position of the Company which have occurred between the end of the financial year of the Company to which the financial statements relate i.e. 31.03.2023 and the date of report 29.05.2023.

TRANSFER OF AMOUNTS TO INVESTOR EDUCATION AND PROTECTION FUND

Pursuant to the provisions of the Section 124 and 125 of the Companies Act, 2013 read with the IEPF Authority (Accounting, audit, Transfer and Refund), Rule, 2016 ("The Rules") Unpaid/Unclaimed Dividend are required to be transferred by the Company to **Investor Education & Protection fund (The IEPF)** established by the Central Government after the completion of seven years. Further according to the Rules, the shares in respect of which dividend has not been paid or claimed by the shareholders for seven consecutive years or more shall also be transferred to the demat account created by the IEPF Authority. However, the company did not declare dividend after 2008-09. The Company has transferred the unpaid or unclaimed dividend for the financial year 1999-2000 to 2008-09 as per the relevant provision of the Companies Act 2013. Thereafter, The Company did not declare any dividends. Further, those shareholders, whose dividends were transferred in IEPF Account may still claim refund by filing refund application in form IEPF-5, after filing form printout of the same to be submitted alongwith indemnity bond, acknowledgment, self-attested form and other necessary documents as mentioned in detailed procedures for claiming refund at IEPF portal http://www.iepf.gov.in/IEPF/refund.html, for verification purpose to the Mr. Satyendu Pattnaik, Company Secretary, The Nodal Officer, Vijay Tower, 38E/252-A, Shahpur Jat, Panchsheel Park Commercial Complex, New Delhi-110049, contact no. 011-49435555. The details of unpaid dividend are provided on our website at www.sunilhealthcare.com

SECRETARIAL STANDARD

During the reporting period 2022-23, your Company has complied with the Secretarial Standard 1 and 2 issued by the Institute of Companies Secretaries of India, which were made applicable with effect from 01.07.2015 and amended from time to time.

CREDIT RATING: The details of credit rating assigned by CARE Ratings Limited, credit rating agency during the financial year 2022-23 are as under:

S. No.	Facilities/instruments	Amount (Rs. Crores)	Rating	Rating Action
1.	Long-term Bank facilities	32.68 (enhanced from 31.28)	CARE BBB; Stable (Triple B; Outlook: Stable)	Revised from CARE BBB-; Stable (Triple B Minus; Outlook: Stable)
2.	Short- term Bank facilities	14.85	CARE A3+ (A Three Plus)	Revised from CARE A3 (A Three)
3.	Short term Bank facilities	0.00	-	Withdrawn
	Total facilities	47.53 (Rupees forty seven crores and fifty three lakhs only)		

Note: • During the financial year 2022-23, the company did not issue any securities, deposit, and commercial papers etc. which require credit rating by credit rating agency.

LISTING AND CONFIRMATION OF FEE

The securities of your Company are listed at The Bombay Stock Exchange Limited (BSE) and The Calcutta Stock Exchange (CSE). The Annual Listing fees to CSE and BSE for the financial year 2023-24 were paid on April 27, 2023 and April 28, 2023 respectively. Annual Custodian fees to NSDL and CDSL for the financial year 2023-24 were paid on April 22, 2023.

SUNIL HEALTHCARE LIMITED

DIRECTOR'S RESPONSIBILITY STATEMENT:

In terms of Section 134 (5) of the Companies Act, 2013, the directors would like to state that During Financial year 2022-23:

- I. In the preparation of the annual accounts, the applicable accounting standards had been followed alongwith the proper explanation relating to material departures.
- II. The directors had selected such accounting policies and applied them consistently and made judgments and estimates that were reasonable and prudent so as to give a true and fair view of the state of affairs of the Company at the end of the financial year and of the profit or loss of the Company for the that period.
- III. The directors had taken proper and sufficient care for the maintenance of adequate accounting records in accordance with the provisions of this Act for safeguarding the assets of the Company and for preventing and detecting fraud and other irregularities.
- IV. The directors had prepared the annual accounts on a going concern basis.
- V. The directors had laid down internal financial controls to be followed by the Company and that such internal financial controls are adequate and were operating effectively.
- VI. The directors had devised proper system to ensure compliance with the provisions of all applicable laws and that such system were adequate and operating effectively.

STATUTORY DISCLOSURES:

During the reporting Financial Year 2022-23, your Directors state that there being no transactions were done with respect to the following items, hence, no disclosure or reporting is required:

- 1. Deposits from public falling within the ambit of Section 73 of the Companies Act, 2013 read with the Companies (Acceptance of Deposits) Rules, 2014.
- 2. Issue of Equity shares with differential rights as to dividend, voting or otherwise.
- 3. Issue of shares (including sweat equity shares) to the Employees of your company under any scheme.
- 4. The Managing Director of your company did not receive any remuneration or commission from any of the subsidiaries.
- 5. No significant or material orders were passed by the Regulators or Courts or Tribunals, which impact the going concern status and Company's operations in future.
- 6. Buy Back of shares.
- 7. The Company has neither filed any application under the Insolvency and Bankruptacy Code, 2016 (31 of 2016), as amended from time to time, nor has availed one time settlement with respect to any loans from banks or financial institutions.

MANAGEMENT DISCUSSION AND ANALYSIS REPORT

In terms of Provision of Regulation 34 of SEBI (Listing Obligation & Disclosure Requirement) Regulation, 2015 and in compliance of the provision of Companies Act -2013 a Management Discussion and Analysis Report is appended to this report.

INDUSTRIAL RELATION

Relation with the employees remain cordial and your Directors wish to place on record their appreciation of the cooperation and contribution made by the employees at all levels.



RIGHT OF MEMBER TO COPIES OF AUDITED FINANCIAL STATEMENT

Having regard to the provisions of the first proviso to Section 136(1) of the Act read with MCA Circular Nos. 10/2022, dated 28th December 2022, 02/2022 dated May 05, 2022, 02/2021 dated January 13, 2021, 20/2020 dated May 05, 2020 read together with circular no. 14/2020 dated April 08, 2020, circular no. 17/2020 dated April 13, 2020 and circular no. 22/2020 dated June 15, 2020 and Circular no. SEBI/HO/CFD/CMD 2/CIR/P/2021/11 dated January 15, 2021 and SEBI/HO/CFD/CMD1/CIR/P/2020/79 dated May 12, 2020 and any other circulars be issued from time to time by the Securities Exchange Board of India, the Annual Report for financial year 2022-23 and other communications is being sent only to those members, whose email id are registered with the Company/ RTA/Depositories on cutoff date for sending notice of AGM through electronic mode only. The Member may note that no printed Annual Report for financial year 2022-23 would be issued except requested specifically.

The Members who had joined the Company as member after cut off date for sending notice to members till 7 days prior to date of Meeting) may write to cs@sunilhealthcare.com, rta@sunilhealthcare.com or lalitap@alankit.com.

The Members may note that the Notice of the 49th AGM alongwith the Annual Report for financial year 2022-23 will also be available on the Company's website at www.sunilhealthcare.com, website of the Stock Exchange at www. bseindia.com on the website of the E-voting and Video conferencing Agency.

CAUTIONARY STATEMENT

The statements contained in the Board's Report and Management Discussion and Analysis contain certain statements relating to the future and therefore are forward looking within the meaning of applicable securities, laws and regulations. Various factors such as economic conditions, changes in government regulations, tax regime, other statues, market forces and other associated and incidental factors may however lead to variation in actual results.

ACKNOWLEDGEMENTS:

Your Board place on record their appreciation for the overwhelming co-operation and assistance received from the Company's esteemed Shareholders, valued Customers, Suppliers, Business Associates, Bankers, Vendors, various Financial Institutions, the State and Central Government Bodies, Auditors and Legal Advisors for their valuable contribution and continued support and to all the persons who reposed faith and trust in Company.

Your Board also place on record their appreciation to its employees for their dedicated service and firm commitment to the goals of the Company, without their commitment and hard work, Company's consistent growth was not possible.

On behalf of the Board

ANIL KUMAR KHAITAN
Chairman cum Managing Director & CEO

DIN: 00759951 Place: New Delhi Dated: May 29, 2023

Reg. Office:

38E/252A, Vijay Tower, Shahpurjat, New Delhi-110049

CIN No: L24302DL1973PLC189662

Phone No: +91-11-49435555/00 Fax No. 011-43850087

Email ID: info@sunilhealthcare.com Website: www.sunilhealthcare.com



ANNEXURE A TO THE BOARD'S REPORT Form AOC-1

(Pursuant to first proviso to sub-section (3) of section 129 read with rule 5 of Companies (Accounts) Rules, 2014)

Statement containing salient features of the financial statement of subsidiaries/ associate companies/joint ventures

Part "A": Subsidiaries

(Information in respect of each subsidiary to be presented with amounts in Rs.)

SI. No.	Particulars	Sunil Healthcare North America LLC	Sunil Healthcare Mexico SA DE CV	
	The date since when subsidiary was acquired	26/07/2016	01/02/2017	
	Reporting period for the subsidiary concerned, if different from the holding company's reporting period	1st April 2022 to 31st March 2023	1st January 2022 to 31st December 2022	
	Reporting currency and Exchange rate as on	US Dollars	Mexican Pesos Exchange	
	the last date of the relevant Financial year in	Exchange Rate as on 31/3/2023	Rate as on 31/3/2023 – 1	
	the case of foreign subsidiaries	– 1 USD = Rs. 82.217	Mexican Pesos = Rs. 4.56	
	Share capital	Rs. 12.91 Lakhs	Rs. 0.10 Lakhs	
	Reserves & surplus	(Rs. 11.93 Lakhs)	(Rs. 398.61 Lakhs)	
	Total assets	Rs. 0.98 Lakhs	Rs. 510.60 Lakhs	
	Total Liabilities	NIL	Rs. 910.80 Lakhs	
	Investments	NIL	NIL	
	Turnover	Nil	Rs. 210.65 Lakhs	
	Profit before taxation ¹	Rs. 226.91 Lakhs	(Rs. 254.69 Lakhs)	
	Provision for taxation	NIL	(Rs. 1.95 Lakhs)	
	Profit after taxation	Rs. 226.91 Lakhs	(Rs. 256.65 Lakhs)	
	Proposed Dividend	NIL	NIL	
	Extent of shareholding (In percentage)	100%	99.97%	

Notes:

- 1. Profit before Taxation is as per the Financial Statement prepared by the Holding Company for the purpose of consolidation of Financial Statement.
- 2. None of the Subsidiary has been sold or liquidated during the year.

On Behalf of the Board

Anil Kumar Khaitan Chairman cum Managing Director DIN-00759951

Date: 29/05/2023 Place: New Delhi Harish Pal Kumar Director, Chairman & Audit Committee DIN-01826010



ANNEXURE B FORM NO. MR-3 SECRETARIAL AUDIT REPORT

FOR THE FINANCIAL YEAR ENDED 31st March, 2023 [Pursuant to section 204(1) of the Companies Act, 2013 and rule No.9 of the Companies (Appointment and Remuneration Personnel) Rules, 2014]

To, The Members, **SUNIL HEALTHCARE LIMITED** 38E/252A, Vijay Tower, Shahpur Jat, New Delhi- 110049

We have conducted the secretarial audit of the compliance of applicable statutory provisions and the adherence to good corporate practices by **Sunil Healthcare Limited** (hereinafter called the company). Secretarial Audit was conducted in a manner that provided us a reasonable basis for evaluating the corporate conducts/statutory compliances and expressing our opinion thereon.

Based on our verification of the **Sunil Healthcare Limited** books, papers, minute books, forms and returns filed and other records maintained by the company and also the information provided by the Company, its officers, agents and authorized representatives during the conduct of secretarial audit, We hereby report that in our opinion, the company has, during the audit period covering the financial year ended on **31**st**March**, **2023** complied with the statutory provisions listed hereunder and also that the Company has proper Board-processes and compliance- mechanism in place to the extent, in the manner and subject to the reporting made hereinafter:

We have examined the books, papers, minute books, forms and returns filed and other records maintained by **Sunil Healthcare Limited** for the financial year ended on **31**st **March**, **2023** according to the provisions of:

- (i) The Companies Act, 2013 (the Act) and the rules made thereunder;
- (ii) The Securities Contracts (Regulation) Act, 1956 ('SCRA') and the rules made thereunder;
- (iii) The Depositories Act, 1996 and the Regulations and Bye-laws framed thereunder;
- (iv) Foreign Exchange Management Act, 1999 and the rules and regulations made thereunder to the extent of Foreign Direct Investment, Overseas Direct Investment and External Commercial Borrowings;
- (v) The following Regulations and Guidelines prescribed under the Securities and Exchange Board of India Act, 1992 ('SEBI Act'):-
 - (a) The Securities and Exchange Board of India (Substantial Acquisition of Shares and Takeovers) Regulations, 2011:
 - (b) The Securities and Exchange Board of India (Prohibition of Insider Trading) Regulations, 1992; (repealed w.e.f. 15th May, 2015)
 - (c) The Securities and Exchange Board of India (Issue of Capital and Disclosure Requirements) Regulations, 2009 (Not applicable to the Company during the Audit Period);
 - (d) The Securities and Exchange Board of India (Employee Stock Option Scheme and Employee Stock Purchase Scheme) Guidelines, 1999 (Not applicable to the Company during the Audit Period);
 - (e) The Securities and Exchange Board of India (Issue and Listing of Debt Securities) Regulations, 2008 (Not applicable to the Company during the Audit Period);
 - (f) The Securities and Exchange Board of India (Registrars to an Issue and Share Transfer Agents) Regulations, 1993 regarding the Companies Act and dealing with client;
 - (g) The Securities and Exchange Board of India (Delisting of Equity Shares) Regulations, 2009; and 2008 (Not applicable to the Company during the Audit Period);
 - (h) The Securities and Exchange Board of India (Buyback of Securities) Regulations, 1998 (Not applicable to the Company during the Audit Period);
 - (i) The Securities and Exchange Board of India (Prohibition of Insider Trading) Regulations, 2015; and

SUNIL HEALTHCARE LIMITED

- (vi) The Securities and Exchange Board of India (Listing Obligations and Disclosures Requirements) Regulations, 2015.-
- (vii) The other specific laws applicable to the company are:
 - (a) Petroleum & Explosive Act
 - (b) Drugs & Cosmetic Act.

We have also examined compliance with the applicable clauses of the following:

- (i) Secretarial Standards issued by The Institute of Company Secretaries of India
- (ii) The Listing Agreements entered into by the Company with Bombay Stock Exchange and Calcutta Stock Exchange and SEBI (Listing Obligations and Disclosure Requirements) Regulations, 2015;

During the period under review the Company has complied with the provisions of the Act, Rules, Regulations, Guidelines, Standards, etc. mentioned above.

EXCEPT

As per the regulation 23(9) of The Securities and Exchange Board of India (Listing Obligations and Disclosures Requirements) Regulations, 2015, the Company has submitted the Related Party Transaction Report on consolidated basis for the half year ended 30.09.2022 to BSE with the delay of 9 days i.e. on 08.12.2022 for which BSE has imposed penalty of Rs. 53100/- (including GST of Rs. 8100/-) which was paid by the company. However, the Company has filed an application to BSE for waiver of the penalty which is under process.

We further report that

The Board of Directors of the Company is duly constituted with proper balance of Executive Directors, Non-Executive Directors and Independent Directors. The changes in the composition of the Board of Directors that took place during the period under review were carried out in compliance with the provisions of the Act.

Adequate notice is given to all directors to schedule the Board Meetings, agenda and detailed notes on agenda were sent at least seven days in advance and a system exists for seeking and obtaining further information and clarifications on the agenda items before the meeting and for meaningful participation at the meeting.

Majority decision is carried through while the dissenting members' views are captured and recorded as part of the minutes.

We further report that there are adequate systems and processes in the company commensurate with the size and operations of the company to monitor and ensure compliance with applicable laws, rules, regulations and guidelines.

We further report that during the audit period the company has two legal cases pending in the court of Law.

This report is to be read with our letter of even date which is annexed as **ANNEXURE** 'A' and forms an integral part of this report.

FOR ATCS & ASSOCIATES Practicing Company Secretaries UDIN: F005749E000403333

> Tara Chand Sharma [Partner] FCS No. 5749 C P No.: 4078

Place: Jaipur Date: 29.05.2023



ANNEXURE 'A'

To, The Members, **SUNIL HEALTHCARE LIMITED** 38E/252A, Vijay Tower, Shahpur Jat, New Delhi- 110049

Our Report of even date is to be read along with this letter.

- 1. Maintenance of Secretarial record is the responsibility of the management of the company. Our responsibility is to express an opinion on these Secretarial records based on our audit.
- 2. We have followed the Audit practices and processes as were appropriate to obtain reasonable assurance about the correctness of the contents of the Secretarial records. The verification was done on test basis to ensure that correct facts are reflected in Secretarial records. We believe that the processes and practices, we followed provide a reasonable basis for our opinion.
- 3. We have not verified the correctness and appropriateness of financial records and Books of Accounts of the company. We have relied upon the Report of Statutory Auditors regarding compliance of Companies Act, 2013 and Rules made thereunder relating to maintenance of Books of Accounts, papers and financial statements of the relevant Financial Year, which give a true and fair view of the state of the affairs of the company.
- 4. We have relied upon the Report of Statutory Auditors regarding compliance of Fiscal Laws, like the Income Tax Act, 1961 & Finance Acts, the Customs Act, 1962, the Central Excise Act, 1944 and Service Tax.
- 5. Where ever required, we have obtained the Management representation about the compliance of Laws, rules and regulations and happening of events etc.
- 6. The compliance of the provisions of Corporate and other applicable laws, rules, regulations, standards is the responsibility of management. Our examination was limited to the verification of procedures on test basis.
- 7. The Secretarial Audit report is neither an assurance as to the future viability of the company nor of the efficiency or effectiveness with which the management has conducted the affairs of the Company.

FOR ATCS & ASSOCIATES Practicing Company Secretaries UDIN: F005749E000403333

> Tara Chand Sharma [Partner] FCS No. 5749 C P No.: 4078

Place: Jaipur Date: 29.05.2023

ANNEXURE C OF THE BOARD REPORT Form No. AOC-2

(Pursuant to clause (h) of sub-section (3) of section 134 of the Act and Rule 8(2) of the Companies (Accounts) Rules, 2014)

Form for disclosure of particulars of contracts/arrangements entered into by the company with related parties referred to in sub-section (1) of section 188 of the Companies Act, 2013 including certain arms length transactions under third proviso thereto

I Details of material contracts or arrangement or transactions at arm's length basis:

Sr. No	Particulars	Mrs. Sarita Khaitan	Mr. Ishan Khaitan	Mr. Kahaan Khaitan	Mrs. Aanchal Khaitan
1	Name(s) of the related party and nature of relationship	Wife of Mr. Anil Khaitan (CMD)	Son of Mr. Anil Khaitan (CMD)	Son of Mr. Anil Khaitan (CMD)	Daughter- In-Law of Mr. Anil Khaitan (CMD)
2	Nature of contracts/ arrangements/ transactions	Remuneration and Agreement of Guest House for Company Purpose	Remuneration	Remuneration	Remuneration
3	Duration of the contracts/ arrangements/transactions	Ongoing	Ongoing	Ongoing	Ongoing
4	Salient terms of the contracts or arrangements or transactions including the value, if any:	1-Appointment as Chief Strategis Officer on 01.04.2011 at a monthy remuneration of Rs 1,17625/- plus perquisities per month as applicable as per rules of the Company and ammended time to time. (2) Agreement of Guest House for the Company Purpose @ Rs. 1, 12,100/- per month (Rs.1,12,100 per month towards rent 95000 towards Repair & Maintenance), the revision in Maximum rent upto Rs. 2,50,000/- per month (both for Lease rent of Guest house and Maintenance Charge) approved by Audit Committee in its meeting held on February 13, 2020. Execution of Agreement for Guest House for the Company purpose w.e.f. 30.06.2020 for a period of 5 years at monthly rent of Maxium Rs. 2,50,000/- (in supersession to all earlier Agreement of Guest House) approved by the Audit Committee and Board of Directors in its meeting held on	Appointment as President Opretaion & Marketing on 01.04.2010 at a monthy remuneration of Rs 47650/- (at present Rs. 122000/-) plus perquisities per month as applicable as per rules of the Company and ammended time to time	Appointment as Manager Business Process (at Present President Procurement) on 01.05.2013 at a monthy remuneration of Rs 23875/- (at present Rs. 122000/-) plus perquisities per month as applicable as per rules of the Company and amended time to time	Appointment as Manager Business Development on 01.04.2013 at a monthy remuneration of Rs 23875/- plus perquisities per month as applicable as per rules of the Company and amended time to time



		July 25, 2020. Further revision in Maximum rent upto Rs. 4,75,000/- per month (both for Lease rent of Guest house and Maintenance Charge) w.e.f. 01.07.2022 for remaining period of the lease deed entered for five years with effect from June 30, 2020 approved by Audit Committee and Board of Directors in its meeting held on May 06, 2022. Execution of Agreement for Guest House for the Company purpose w.e.f. 01.07.2022 for the remaining period of 5 years agreement executed w.e.f. 30.06.2020 at monthly rent of Maxium Rs. 4,75,000/- (in super session to all earlier Agreement of Guest House) till 30.06.2025.			
5	Date(s) of approval by the Board, if any	1. 06.08.2011 2. 11.02.2015 3. 13.02.2019(ACM) 4. 13.02.2020 (ACM) 5. 25.07.2020 (BM) 6. 06.05.2022 (ACM) 7. 06.05.2022 (BM)	29.05.2010 first approval and last ammended on 11.05.2013	11.05.2013 first approval and last ammended on 15.06.2021.	11.05.2013
6	Amount paid as advances, if any:	NIL	NIL	NIL	NIL

Note

Details of material contracts or arrangement or transactions not at arm's length basis: N.A

On behalf of the Board

Anil Kumar Khaitan Chairman cum Managing Director

Din-00759951

Place: New Delhi Dated: 29.05.2023

SUNIL HEALTHCARE LIMITED

PART A ANNEXURE D OF THE BOARD REPORT

DETAILS PERTAINING TO REMUNERATION AS REQUIRED UNDER SECTION 197(12) OF THE COMPANIES ACT, 2013 READ WITH RULE 5(1) OF THE COMPANIES (APPOINTMENT AND REMUNERATION OF MANAGERIAL PERSONNEL) RULES, 2014 (i) The ratio of the remuneration of each Director to the median remuneration of the employees of the Company for the financial year 2022-23, the percentage increase in remuneration of each Director, Chief Financial Officer and Company Secretary during the financial year 2022-23 are as under:

S. NO.	Name of Director/KMP and Designation	Remuneration of Director/KMP for financial year 2022-23 (in Rupees)	% increase in Remuneration in the Financial Year 2022-23	Ratio of remuneration of each Director, KMP to median remuneration of employees
1	Mr. Anil Khaitan chairman cum Managing Director & CEO	2795926	Nil	9.01
2	Mr. Pawan Rathi, Chief Financial Officer	3687426	Nil	11.88
3	Mr. Santosh Kumar Sharma DGM Legal cum Company Secretary	NA	NA	NA
4	Mr. Satyendu Pattnaik DGM Legal cum Company Secretary	NA	NA	NA

Note1

i. For calculation of ratio of salary of Director and KMP with median salary of employees, Annual CTC was considered (In CTC Gratuity is also included and Car/Entertainment/Gas Reimbursement were excluded from CTC).

Note 2

- (i) The Non-Executive Directors of the Company are entitled for sitting fee as per the statutory provisions of the comapnies act 2013. The details of sitting fees paid to Non-Executive Directors are provided in the Corporate Governance Report. The ratio of remuneration and percentage in increase of remuneration for Non-Executive Directors is not applicable in our the above purpose.
- (ii) The median was calculated on the Annual CTC Basis. (In CTC Gratuity is also included, and Car/Entertainment/Gas Reimbursement were excluded).
- (iii) Mr. Santosh Kumar Sharma, DGM-Legal Cum Company Secretary and Mr. Satyendu Pattnaik, DGM-Legal & Company Secretary were employed for part of the year during the financial year 2022-23 and as such the percentage increase in remuneration as compared to previous financial year remuneration is not given being not comparable.
- (iv) The median remuneration of employees of the Company during the financial year 2022-23 was Rs. 3,10,475.
- (v) The prcentage increase in the median remuneration of the employees in the Financial Year 2022-23 was 23.66%.
- (vi) There were 221 permanent employees on the rolls of Company as on March 31, 2023.
- (vii) Average percentile increase made in the salaries of employees other than the managerial personnel in the last financial year i.e. 2022-23 was 3.39%, whereas there is no increase in the remuneration of managerial personnel for the same financial year.
- (viii) The key parameters for the variable component of remuneration availed by the directors: The remuneration was paid to the non-executive directors by way of sitting fees for attending the board meeting and committee meeting of the company. The boards of directors of the company are regularly reviewing and evaluating the performance of the each Directors, Key Managerial personnel of the company as per the Nomination & Remuneration Policy of Company for the members of board and key managerial personnel and senior management personnel.
- (ix) It is hereby affirmed that the remuneration paid is as per the Remuneration Policy for Directors, Key Managerial Personnel and other Employees.





director or manager director or manager of the company and if so, name of such whether any such Mr. Anil Khaitan Mr. Anil Khaitan Mr. Anil Khaitan relative of any employee is a (As per rule 5(2) & (3) of the Companies (Appointment and Remuneration of Managerial personnel) Rules, 2014 and Amendment Rules, 2016 DETAIL OF NAMES OF THE TOP TEN EMPLOYEES OF THE COMPANY IN TERMS OF REMUNERATION DRAWN IN FY 2022-23 乭 Ē Ē Ē 乬 Ī the percentage of equity shares held eby the employee in the company within of Equity share 57.95%, rule (2) above; and clause (iii) of sub-Preference share 48.50% the meaning of Ē Ē Ē Ē 乬 ⋽ 0 0 0 Vitalife Laboratories by such employee before joining the employment held Universal Medicare SAOC (NDC), Oman as Global Head-BD Saru International pharma labs LTD) Private Limited Pamwi Tissue Limited Not applicable Not applicable Not applicable Not applicable Detergent Co. unit of Arch The National Maruti Weld, Gurgaon the last Pvt. Ltd. employee 66 years 36 years 67 years 48 years 52 years 50 years 33 years 61 years years 44 Years date of the age commencement of such 4 of employment 21/01/2018 07-10-2013 12/12/2011 01.02.2016 31.10.1984 01.05.2013 01.04.2010 04.03.2004 01.11.2011 01.04.2011 Note* While calculating CTC, Car/Entertainment/Gas Reimbursement/Leave Encashment were excluded BA from St. Fransis college, MBA-Marketing from NIBM Graduated from Babson in F.C.A., B.com (H), 23 years 'Business Administration" B. Pharma and More than from University of Illinois and more than 11 years 36 years rich eperience MBA from IMI, Geneva and more than 46 years (Industrial Engineering) experience in Accounts at Urbana Champaign 27 years of experience More then 30 years of MBA - Marketing and more then 26 years of and more than 9 year **Bachelor of Science** qualifications and experience of the B.TECH, MBA and MBA, LLB & PHD ich experience B.A (H) English and Finance Experience experience experience -xperience employee contractual or employment, Permanent nature of otherwise whether Remuneration 3,841,142.00 3,749,682.00 3,687,426.00 2,874,046.00 2,795,926.00 2,786,093.00 2,728,001.00 2,722,601.00 2,425,820.00 2,408,248.00 (Gross Annually) * Received Designation Operation & Employee Procurment President & President-Plant Head GM-ENGG Marketing GM-Sales-Marketing Regulated Chairman Managing President GM-HR & Strategic Financial Sr. Vice Market ADMIN. Director Officer Officer Chief Chief cnm Ŗ Mr. Sanjay Kumar Tiwari Name of the Mr. Santosh Deshprabhu Kumar Singh Mr. Kahaan Khaitan Mr. Pawan Rathi Employee Mrs. Sarita Mr. Suresh Mr. Ishan Mr. Shiv Bipin Nambiar Khaitan Khaitan Kumar Khaitan Mr. Anil Kumar 10 \sim 4 2 9 ∞ 6



Annexure 'E to Board Report

1 Conservation of Energy

(a) Energy Conservation measures taken.

Energy Conservation continues to receive due emphasis and is systematically monitoreed. Special attention is given on creating awareness about conservation of energy in all areas of productivity.

(b) Additional Investment and proposal, if any, being implemented for the reduction of energy consumption.

The Company continues to explore measures which will help in conservation and saving of energy inclusing monitoring of consumptions and improved operational methods.

(c) Impact of measures at (a) & (b) above for reduction of energy consumption and consequent impact on the cost of production of goods.

The implemention of measures adopted for energy conservation has resulted in contaning energy cost.

2 Technology Absorption:

A Reasearch & development (R&D)

(a) Specified area in which R&D carried out by the Company

(b) Benefits derived as a result of the above R & D

(c) Future Plan of action

(d) Expenditure in R & D

I) Capital

II) Recurring

III) Total

IV) R&D expenditure as a % of total turnover

Continuous efforts made to improve the process

Improvement in quality and production efficiency Continuous efforts will be done to

improve the process and productivity.

Debited to the respective heads of accounts

B Technology Absorption, Adaptation & Innovation:

(a) Efforts, in brief, made towards Technology Absorption, Adaptation and Innovation	Not Applicable
(b) Benefits derived as a result of the above efforts	Not Applicable
(c) In case of Imported Technology(Imported during	The Company has not purchased or
the last five years) reckoned from the beginning	got any technology from abroad
of the financial year.	during the year.
I) Technology imported	Not Applicable
II) Year of Import	Not Applicable
III) Has the Technology fully been absorbed?	Not Applicable
IV) If not fully absorbed area where this has not	Not Applicable
taken place, reasons thereof and future plan of	
action.	

3 Foreign Exchange Earnings & Outgo:

Α	Activities relaing to exports initiative taken to	Company continues to work to
	increase exports, development of new export market	improve its exports and develop new
	for products and services , and export plans.	market for increasing the exports

Е	3 Total Foreign Exchange used and earned			2022-23	2021-22	
		(a)	Used	Rs. in Lakhs	1808.29	2607.61
		(b)	Earned	Rs. in Lakhs	1558.96	2321.37

SUNIL HEALTHCARE LIMITED

SUNIL HEALTHCARE LIMITED

Regd. Office: 38E/252-A, Vijay Tower, Shahpurjat, New Delhi-110049
CIN-L24302DL1973PLC189662/Email;- info@sunilhealthcare.com/Webiste: www.sunilhealthcare.com
Tel;-+91-11-49435555/00, Fax; +91-11-43850087

ANNEXURE -F TO THE BOARD'S REPORT Annual Report on CSR Activities

[Pursuant to clause (o) of sub-section (3) of Section 134 of the Companies Act, 2013 and Rule 8 of the Companies (Corporate Social Responsibility) Rules, 2014]

ANNUAL REPORT ON CSR ACTIVITIES FOR FINANCIALYEAR ENDED ON MARCH 31, 2023

1. Brief outline on CSR Policy of the Company:

The main objective of the CSR policy is to lay down guidelines for the Company to make CSR a business process for sustainable development of the society at large. It aims to enhance and implement the society welfare measures by the Company in a well structural manner on short and long term basis with a vision of making SHL to act as Good Corporate Citizen. CSR is an evolving concept at SHL, it's been there since incorporation, we have promised to ourselves to take up the responsibility of ensuring a healthy ecosystem. SHL's CSR program is anchored on the continuing commitment to improve the quality of living conditions and opportunities for the differently abled without regard to their faith, origin or gender. Corporate Social Responsibility (CSR) is termed as a way of 'giving back 'to the society through many different ways by positively impacting on their lives and environment. The Policy recognizes that corporate social responsibility is not merely compliance; it is a commitment to support initiatives that measurably improve the lives of underprivileged by one or more of the focus areas as notified under schedule VII of Section 135 of the Companies Act 2013 and Companies (Corporate Social Responsibility Policy) Rules 2014. The CSR Policy is stated and disclosed on the website of the Company.

2. Composition of CSR Committee:-

Pursuant to the provisions of Section 135(9) of Companies Act, 2013 duly amended by the Companies Amendment Act, 2020 made applicable w.e.f. January 22, 2021, the Company need not to have the Corporate Social Responsibility Committee, where, the amount to be spent by a company under sub-section (5) does not exceed fifty lakh rupees, and the functions of such Committee provided under this section 135 shall, in such cases, all the functions of the committee be discharged by the Board of Directors of the Company. Since the commencement of the Companies Act, 2013, the Company was never required to spend Rs. 50 Lakhs or more towards CSR obligation. The Company in its Board meeting held on June 15, 2021 has dissolved the CSR Committee with immediate effect, and, all the functions of the Committee are being discharged by the Board of Directors of the Company w.e.f. June 15, 2021.

Prior to dissolve of CSR Committee, the composition of CSR Committee were as Under:

SI. No.	Name of Director	Designation/Nature of Directorship
1	Mr. Bejon Kumar Misra	Chairman, Independent Director
2	Mr. Rakesh Mohan	Member, Independent Director
3	Mr. (Amb.) Krishna Venkatachalam Raian	Member, Non-executive Director

Secretary: The Company Secretary of the Company was acting as Secretary of the Committee.

Quorum: 1/3rd of total strength of the committee or two members, whichever is higher.

Terms of reference, powers, roles and responsibilities: The Corporate Social Responsibility Committee's terms of reference, powers, roles and responsibilities shall be as per provisions of the Section 135, read with rule made thereunder and Schedule VII of the Companies Act, 2013 or any amendment made there under, which may include the following:

SUNIL HEALTHCARE LIMITED

- 1. Formulate and recommend to the Board, a Corporate Social Responsibility Policy which shall indicate the activities to be undertaken by the company as specified in Schedule VII of Companies Act 2013;
- 2. Recommend the amount of expenditure to be incurred on the activities, and
- 3. Monitor the Corporate Social Responsibility Policy of the company from time to time.
- 3. Provide the web-link(s) where Composition of CSR committee, CSR Policy and CSR projects approved by the Board are disclosed on the website of the Company:

Composition of CSR Committee: Not Applicable

Web link for CSR Policy- https://www.sunilhealthcare.com/uploads/filemanager/3496CSRPolicy_13082018.pdf Web link for CSR Project- https://www.sunilhealthcare.com/images/csr-fy-2022-23pdf

4. Provide the executive summary along with web-links(s) of Impact Assessment of CSR projects carried out in pursuance of sub-rule (3) of rule 8 of the Companies (Corporate Social Responsibility Policy) Rules, 2014, if applicable

Not applicable to the Company for the time being.

- 5. (a) Average net profit of the Company as per section 135(5): Rs. 384.65 Lakhs
 - (b) Two percent of average net profit of the Company as per section 135(5): Rs. 7.69 Lakhs
 - (c) Surplus arising out of the CSR projects orprogrammes or activities of the previous financial years: NIL
 - (d) Amount required to be set off for the financial year, if any: Rs. 24.00 lakhs
 - (e) Total CSR obligation for the financial year (5b+5c-5d): Rs. (16.31) Lakhs
- 6. (a) Amount spent on CSR Projects (both ongoing and other than ongoing Project)- Rs. 27.90 Lakhs
 - (b) Amount spent in Administrative Overheads: NIL
 - (c) Amount spent on Impact Assessment, if applicable: Not Applicable
 - (d) Total amount spent for the Financial Year (6a+6b+6c) Rs. 27.90 Lakhs
 - (e) CSR amount spent or unspent for the Financial Year:

Total AmountSpent	Amount Unspent (In Rs.) NIL						
for the Financial Year. (In Rs.)	Total Amount transferred to Unspent CSR Account as per section 135(6)		Amount transferred to any fund specified under Schedule VII as per second proviso to section 135(5)				
	Amount	Date of transfer	Name of the Fund	Amount	Date of transfer		
27,89,942.00	Not Applicable		Not Applicable				

(f) Excess amount for set off, if any:

SI. No.	Particular	Amount (Rs. In Lahs)
(i)	Two percent of average net profit of the Company as per section 135(5) INR	(16.31)
	7.69 Lakhs less INR 24.00 Lakhs (amount required to be set off in FY 2022-23)	
(ii)	Total amount spent for the Financial Year.	27.90
(iii)	Excess amount spent for the Financial Year [(ii)-(i)].	44.21
(iv)	Surplus arising out of the CSR projects or programmes or activities of the	0.00
	previous Financial Years, if any.	
(v)	Amount available for set off in succeeding Financial Years [(iii) - (iv)].	44.21



SUNIL HEALTHCARE LIMITED

7. Details of Unspent Corporate Social Responsibility amount for the preceding three Financial Years:

SI. No.	Preceding Financial Year(s)	Amount transferred to Unspent CSR Account under section 135(6)	Balance Amount in Unspent CSR Account under Section 135(6)	Amount spent in the reporting financial year (in Rs.)	to any funder S VII as pe proviso t 135(6)	Amount transferred to any fund specified under Schedule VII as per second proviso to Section 135(6), if any		Deficiency, if any
		(in Rs.)	(in Rs.)	(III KS.)	Amount (in Rs.)	Date of Transfer	Years (in Rs.)	
1	NIL	NIL	NIL	NIL	Not Applicable		NIL	NIL

i) Total Amount unspent in FY 2020-21

INR 0.00 Lakhs

ii) Total Amount unspent in FY 2019-20

INR 2.95 Lakhs*

Note:

8. Whether any capital assets have been created or acquired through Corporate Social Responsibility amount spent in the Financial Year (Yes/No): No

If yes, enter the number of Capital assets created/acquired - Not Applicable

Furnish the details relating to such asset(s) so created through Corporate Social responsibility amount spent in the Financial Year: Not Applicable

SI. No.	Short Particulars of the property or	Pincode of the	Date of Creation	Amount of CSR		of entity/ Authority/ of the registered owner		
	asset(s) (including complete address and location of the property	property or asset(s)		Amount spent (Rs. in lakhs)	CSR Registration Number, if applicable	Name	Registered address	

(All the fields should be captured as appearing in the revenue record, flat no, house no, Municipal Office/ Municipal Corporation/Gram panchayat are to be specified and also the area of the immovable property as well as boundaries).

9. Specify the reason(s) if the Company has failed to spend two percent of the average net profit as per Section 135(5): Not Applicable.

For **SUNIL HEALTHCARE LIMITED**

Mr. Anil Kumar Khaitan Chairman cum Managing Director DIN-00759951

Date: 29.05.2023

Place: New Delhi

^{*}Unspent amount of Rs. 2.95 Lakhs was adjusted with CSR Expenditure in FY 2020-21, after adjustment no Unspent Amount is there for FY 2019-20).

SUNIL HEALTHCARE LIMITED

ANNEXURE - G

Independent Auditor's Certificate on compliance with the conditions of Corporate Governance as per provisions of Chapter IV of Securities and Exchange Board of India (Listing Obligations and Disclosure Requirements)

Regulations, 2015 as amended

The Members of Sunil Healthcare Ltd. 38E/252-A, Vijay Tower Shahpurjat, New Delhi – 110049

1. The Corporate Governance Report prepared by Sunil Healthcare Limited (hereinafter the "Company"), contains details as required by the provisions of Chapter IV of Securities and Exchange Board of India (Listing Obligations and Disclosure Requirements) Regulations, 2015, as amended ("the Listing Regulations") ('Applicable criteria') with respect to Corporate Governance for the year ended March 31, 2023. This certificate is required by the Company for annual submission to the Stock Exchange and to be sent to the Shareholders of the Company.

MANAGEMENT'S RESPONSIBILITY

- The preparation of the Corporate Governance Report is the responsibility of the management of the Company including the preparation and maintenance of all relevant supporting records and documents. This responsibility also includes the design, implementation and maintenance of internal control relevant to the preparation and presentation of the Corporate Governance Report.
- 3. The management along with the Board of Directors of the Company are also responsible for ensuring that the Company complies with the conditions of Corporate Governance as stipulated in the Listing Regulations, issued by the Securities and Exchange Board of India.

AUDITOR'S RESPONSIBILITY

- 4. Pursuant to the requirements of the Listing Regulations, our responsibility is to express a reasonable assurance in the form of an opinion whether the Company has complied with the specific requirements of the Listing Regulations referred to in paragraph 3 above.
- 5. We conducted our examination of the Corporate Governance Report in accordance with the Guidance Note on Reports or Certificates for Special Purposes (Revised) and the Guidance Note on Certification of Corporate Governance, both issued by the Institute of Chartered Accountants of India ("ICAI"). The Guidance Note on Reports or Certificates for Special Purposes (Revised) requires that we comply with the ethical requirements of the Code of Ethics issued by the Institute of Chartered Accountants of India.
- 6. We have complied with the relevant applicable requirements of the Standard on Quality Control (SQC) 1, Quality Control for Firms that Perform Audits and Reviews of Historical Financial Information, and Other Assurance and Related Services Engagements.

OPINION

7. Based on the procedures performed by us and according to the information and explanations given to us, that we are of the opinion that the Company has complied in all material respect with the conditions of Corporate Governance as stipulated in the Listing Regulations, as applicable for the year ended March 31, 2023.

SUNIL HEALTHCARE LIMITED

OTHER MATTERS AND RESTRICTION ON USE

- 8. This certificate is neither an assurance as to the future viability of the Company nor the efficiency or effectiveness with which the management has conducted the affairs of the Company.
- 9. This certificate is addressed to and provided to the Members of the Company solely for the purpose of enabling it to comply with its obligations under the Listing Regulations with reference to compliance with the relevant regulations of Corporate Governance and should not be used by any other person or for any other purpose. Accordingly, we do not accept or assume any liability or any duty of care or for any other purpose or to any other party to whom it is shown or into whose hands it may come without our prior consent in writing. We have no responsibility to update this report for events and circumstances occurring after the date of this certificate.

For Singhi & Co.

Chartered Accountants ICAI Firm Registration Number: 302049E

Bimal Kumar Sipani Partner Membership Number: 088926 UDIN: 23088926BGXBCA6624

Place: NOIDA (Delhi-NCR) Date: May 29, 2023

SUNIL HEALTHCARE LIMITED

SUNIL HEALTHCARE LIMITED

Regd. Off; - 38E/252-A, Vijay Tower, Shahpurjat, New Delhi-110049 Email: <u>info@sunilhealthcare.com/</u> Website: <u>www.sunilhealthcare.com/</u> CIN-L24302DL1973PLC189662

REPORT ON CORPORATE GOVERNANCE

In compliance with Corporate Governance requirements as prescribed by SEBI (Listing Obligation & Disclosure Requirement) Regulation, 2015, **the Company's Report on Corporate Governance for the year ended 31st March, 2023** is set out below for information to stakeholders and investors of the Company.

The Management of the Company believes that the great companies are built on the foundation of good governance practices. Corporate governance is all about effective management of relationship among constituents of the system, i.e. shareholders, management, employees, customers, vendors, regulatory authorities and the community at the large.

(1) Company's philosophy on code of Corporate Governance:

In the context of modern business environment where the stakeholders are scattered all over the Country, the Company feels that their participation and involvement in the affairs of the Company can be achieved only through professional approach and better corporate Governance. The Company's philosophy of Corporate Governance is to ensure transparency in all dealing and maintain highest standard of professionalism, integrity, accountability, social responsibility, fairness, and business ethics. We consider ourselves as trustees of our shareholders and relentlessly attempt to maximize long-term shareholder value.

Your Company's Corporate Governance philosophy is based on the following principles:

- (1) Comply with all the applicable laws of the country.
- (2) Have simple and transparent corporate structure driven by business needs.
- (3) Management is the trustee of the shareholder's capital.
- (4) Be transparent and to maintain high degree of disclosure levels.

The Company's Board and Senior Level Management comprise of individuals with rich experience and expertise across a range of disciplines.

Your Directors confirm the practice of good Corporate Governance codes by the Company in true spirit. The Board of Directors ('the Board') is responsible for and committed to sound principles of Corporate Governance in the Company. The Board plays a crucial role in overseeing how the management serves the short and long term interests of shareholders and other stakeholders. This belief is reflected in our governance practices, under which we strive to maintain an effective, informed and independent Board. We keep our governance practices under continuous review and benchmark ourselves to best practices across the globe and are pleased to present below the report on it.

Disclosure of Information to Investors:

Your Company ensures the timely disclosure of all material information in compliance with applicable laws.

(2) Role of the Company Secretary in overall governance process:

The Company Secretary plays a key role in ensuring that the Board (including committees thereof) procedures are followed and regularly reviewed. The Company Secretary ensures that all relevant information, details and documents are made available to the Directors and senior management for effective decision-making at the meetings. The Company Secretary is primarily responsible to assist and advice the Board in the conduct of affairs of the Company, to ensure compliance with applicable statutory requirements, to provide guidance to directors and to facilitate convening of meetings. He interfaces between the management and regulatory authorities for governance matters.

SUNIL HEALTHCARE LIMITED

(3) Board of Directors:-

The Board of Director's guide, direct and oversee the management and protect long term interests of stakeholders, employees and society at large. The Board also ensures compliance of the applicable provisions, code of ethical standards and accurate financial reporting.

A. The Board has an optimum combination of executive and non –executive directors including Independent Directors as per Regulation of 17 of SEBI (Listing Obligation & Disclosure Requirement) Regulation, 2015 as on 31st March, 2023. The composition of the Board represents an optimal mix of professionalism, knowledge and experience and enables the Board to discharge its responsibilities and provide effective leadership to the business.

The composition of the Board are as under:-

S. N.	Name of the Director	Category#	No of share /% held in the Company	Attenda recon Board Meeting		No. of other Directorship including Sunil Healthcare Limited ##	Name of other Listed Entity, where Directors and Nature of Directorship	Membership(s) of Committees of other Companies including Sunil Healthcare Limited (a)	Chairman Ship of Committees of other Companies including Sunil Healthcare
1.	Mr. Anil Kumar Khaitan	Promoter, ED (CMD), CEO	Equity Share: 59,42,494 of Rs. 10/- each (57.95%) Preference shares 282500 of Rs. 100/- each (48.49%)	5	Yes	3	Not Applicable	-	Limited (a)
2.	Mr. Sanjay Kumar Kaushik	NED	NIL	5	Yes	2	Not Applicable	2	-
3.	Mr. Rakesh Mohan	NEID	Nil	5	Yes	6	I) SKIL Infrastructure Limited as NEID II) AKG Exim Limited, as NEID	3	2
4.	Dr. Harish Pal Kumar	NEID	NIL	5	Yes	2	Not Applicable	0	1
	Mr. Krishna Venkatachalam Rajan	NED	Nil	5	No	3	Not Applicable	0	1
6.	Mr. Bejon Kumar Misra	NEID	Nil	5	Yes	4	Not applicable	1	0
7.	Mrs. Mudita Chaturvedi	NEID	Nil	5	Yes	2	Not applicable	0	0

SUNIL HEALTHCARE LIMITED

Notes:

- a) Committee includes Audit Committee and Stakeholder Relationship Committee of the Company.
- b) The number of Directorships, Committee Membership(s)/ Chairmanship(s) of all Directors is within respective limits prescribed under the Companies Act, 2013 and SEBI (Listing Obligations and Disclosure Requirements) Regulations, 2015.
- c) #The full form of abbreviation used in category, are as under:
 - **AD- Additional Director**
 - CMD- Chairman & Managing Director;
 - ED- Executive Director;
 - NED- Non-Executive Director;
 - NEID- Non-Executive Independent Director
- d) ## including all public limited Companies, whether listed or not, private and foreign companies.
- **B. Term of reference to the Board of Directors:** The Company places before the Board, all relevant and necessary information for seeking the necessary approvals and directions on the operation and plans of the Company. The Board periodically reviews items required to be placed before it. Normally, the relevant informations, required to be placed before the Board of Directors as per Regulation 17(7) read with Schedule II of the SEBI (Listing Obligations and Disclosures Requirements) Regulations, 2015, are duly considered and taken on record/approved by the Board.
- C. Board Independence: Our definition of 'Independence' of Directors is derived from Regulation 16 of SEBI (Listing Obligation & Disclosure Requirement) Regulation, 2015 and Section 149(6) of the Companies Act, 2013. Based on the confirmation / disclosures received from the Directors and on evaluation of the relationships disclosed, all Non-Executive Directors other than the Chairman are Independent in terms of Regulation 16 of SEBI (Listing Obligation & Disclosure Requirement) Regulation, 2015 and Section 149(6) of the Companies Act, 2013.
- D. Familiarization Programme: All newly inducted independent directors on the Board are familiarized with the Company, nature of the industry in which the Company operates, his role, rights and responsibilities through appropriate familiarization programme prepared and adopted by the Board. The weblink of details of Familiarization is available on the website of the Company is https://www.sunilhealthcare.com/familiarisationprogramme
- E. Skill/Expertise/competence of Board of Directors:-The Board of Directors of the Company bring to the fore a vast range of skills and experience from various fields, functions and sectors, which enhance the governance framework and Board decision making process. The Board had identified the following skills/area of expertise/competencies required in the context of the Company's business and its operations:

Area of expertise/competencies identified	Particulars	Name of Director's, who fulfill the Skill sets		
Corporate Governance	Protection of interest of all stakeholders	Mr. Anil Kumar Khaitan, Mr. Harish		
	by understanding the importance of	Pal Kumar, Mrs. Mudita Chaturvedi,		
	transparency and implementing the	Mr. K.V. Rajan, Mr. Rakesh Mohan, Mr.		
	same through board process.	Bejon Misra, Mr. Sanjay Kaushik		
Strategic planning,	Expertise in framing strategy for	Mr. Anil Kumar Khaitan, Mr. Harish		
Business Development,	growth of the company and having	Pal Kumar, Mrs. Mudita Chaturvedi,		
Business operations. Sales	exposure in development of business	Mr. K.V. Rajan, Mr. Rakesh Mohan,		
and marketing	relations, and management.	Mr. Bejon Misra, Mr. Sanjay Kaushik		

SUNIL HEALTHCARE LIMITED

Global Prospective/Global	Understanding global diverse	Mr. Anil Kumar Khaitan, Mr. Harish
Economics	business environment and regulatory	Pal Kumar, Mr. K.V. Rajan, Mr. Rakesh
	framework.	Mohan, Mr. Bejon Misra
General Management, HR	General know how of business	Mr. Anil Kumar Khaitan, Mr. Harish Pal
and Leadership	management, talent management	Kumar, Mr. Rakesh Mohan, Mr. Bejon
	and development, workplace health &	Misra
	safety.	
Accounting & financial	Understanding of Financial	Mr. Anil Kumar Khaitan, Mr. Harish
expertise	Statements, Budgeting, treasury	Pal Kumar, Mr. Sanjay Kumar Kaushik,
	operations, Audit, capital allocation	Mr. Rakesh Mohan
	and fund raising.	
Pharmaceuticals, Science &	Significant background and expertise	Mr. Anil Kumar Khaitan, Mr. Rakesh
Technology	in Pharmaceuticals sector, science and	Mohan
	technology.	
Consumer related and CSR	Have understanding and importance	Mr. Anil Kumar Khaitan and Mr. Bejon
matters	of protecting and educating the	Misra
	consumers.	
	Giving back to the societies at large	

- F. The Board of Directors of the Company met five times during the financial year 2022-23, on 06.05.2022, 20.07.2022, 14.11.2022, 07.01.2023 and 14.02.2023, with a maximum gap of 120 days between the two meetings. The Meeting of Board of Directors are held through video conferencing mode in Financial Year 2022-23. The maximum gap between two Board Meetings was less than 120 days. The status on attendance of Directors in the meeting mentioned above in 3 (A).
- G. Board Performance Evaluation:-Pursuant to the provisions of the Companies Act, 2013 and SEBI (Listing Obligation and Disclosure Requirement) Regulation, 2015, the Board has carried out an annual performance evaluation of its own performance, the directors individually as well as the evaluation of the working of its Audit Committee, Nomination & Remuneration and other committees as per the Board Evaluation policy, which is available at website of the company at web link https://www.sunilhealthcare.com/uploads/filemanager/5816q-8.pdf. A structured questionnaire was prepared after taking into consideration inputs received from the Directors, covering various aspects of the Board's functioning such as adequacy of the composition of the Board and its Committees, Board culture, execution and performance of specific duties, obligations and governance. A separate exercise was carried out to evaluate the performance of individual Directors including the Chairman of the Board, who were evaluated on parameters such as level of engagement and contribution, independence of judgment, safeguarding the interest of the Company and its minority shareholders etc. The performance evaluation of the Independent Directors was carried out by the entire Board. The performance evaluation of the Chairman and the Non Independent Directors was carried out by the Independent Directors who also reviewed the performance of the Secretarial Department. The Directors expressed their satisfaction with the outcome of the evaluation process.
- **H.** None of the directors of your Company are inter-se related to each other.
- I. None of the directors except Mr. Anil Kumar Khaitan, Chairman cum Managing Director of the Company has shareholding in the Company.

INDEPENDENT DIRECTOR MEETING

Pursuant to the provisions of the Companies Act, 2013 and the Listing Regulation, the Independent Directors are required to hold a separate meeting without the presence of Executive Directors or management personnel at least once in every year The Independent Directors met on 27.02.2023, inter alia, to discuss:

SUNIL HEALTHCARE LIMITED

- 1. Review the performance of Non-Independent Directors;
- Review the performance of the Chairman of the Company, taking into account the views of the Executive and Non-Executive Directors.
- 3. Review the performance of the Board as whole;
- 4. Review the performance of the Committees of the Board

(4) BOARD COMMITTEES

The Board Committees play a crucial role in the governance structure of the Company and have been constituted to deal with specific areas / activities which concern the Company and need a closer review. The Board Committees are set up under the formal approval of the Board to carry out clearly defined roles which are considered to be performed by members of the Board, as a part of good governance practice. The Board supervises the execution of its responsibilities by the Committees and is responsible for their action. The Board has currently established the following statutory and non-statutory Committees:-

- Audit Committee.
- II. Nomination & Remuneration Committee
- III. Stakeholder Relationship Committee
- IV. Risk Management Committee

(I) Audit Committee:-

Composition and Meeting

The Audit Committee has been duly re-constituted by the Board of Directors of the Company as per applicable legal and regulatory requirements. The Audit Committee met four times during the financial year 2022-23 through virtual mode on 06.05.2022, 20.07.2022, 14.11.2022 and 14.02.2023. The Composition of the Audit Committee of the Company as on March 31, 2023 and the attendance of each member/ director at said meeting are as under:

S. No	Members of Audit Committee	Category	No. of Meeting Held	No of Meeting attended
1.	Mr. Harish Pal Kumar	Independent Non-Executive Director and Chairman of the Committee	4	4
2.	Mr. Sanjay Kumar Kaushik	Non-Executive Director	4	4
3.	Mr. Bejon Kumar Misra	Independent Non-Executive Director	4	4

Note:-

 Audit Committee as on 31st March 2023 consists of two Independent Non-Executive Directors and one Non-Executive Director.

Terms of reference, roles and responsibilities

The Audit Committee terms of reference, roles and responsibilities shall be as per Section 177 of the Companies Act, 2013 read with Rules 6 and 7 of the Companies (Meetings of the Board and its Powers) Rule, 2014 and other applicable provisions of the Companies Act, 2013 and Regulation 18 read with Schedule II of the SEBI (LODR) 2015 or any amendment therein, which, inter alia, may include the following:

SUNIL HEALTHCARE LIMITED

- a) Overseeing the Company's financial reporting process and disclosure of financial information to ensure that the financial statement is correct, sufficient and credible.
- b) Recommending to the Board, the appointment, reappointment and, if required, the replacement or removal of statutory auditors, including cost auditors, internal auditor and fixation of audit fees and other terms of appointment and approval for payment of any other services;
- c) Reviewing with management the annual financial statement and auditor report thereon before submission to the Board for approval.
- d) Reviewing with the management, external and internal auditors, and the adequacy of internal control systems.
- e) Reviewing the adequacy of internal audit function,
- f) Reviewing the findings of any internal investigation by the internal auditors into matters where there is suspected fraud or irregularity or a failure of internal control systems of material nature and reporting the matter to the Board.
- g) Discussion with external auditors before the audit commences nature and scope of audit as well as has post audit discussion to ascertain any area of concern.
- h) Reviewing the Company's financial and risk management policies before submissions to the board for approval.
- i) Reviewing and monitoring auditor independence and performance, and effectiveness of audit process
- j) Approval of transaction with related parties
- k) scrutiny of inter corporate loans and investments
- I) Valuations and evaluations of internal financial control and risk management
- m) Monitoring the end use of funds raised by through public offers and related matters
- n) Valuation of undertaking or assets of the Company
- o) To review the functioning of the Vigil Mechanism and Whistle Blower mechanism
- p) Review of system of prohibition Insider Trading.
- q) To investigate any activity within terms of reference
- r) To seek information from employee
- s) To obtain outside legal or other Professional advise
- t) To secure attendance of outsider with relevant expertise, if it consider necessary.

(II) Nomination & Remuneration Committee

Composition & Meeting

The Nomination & Remuneration Committee met four times during the financial year 2022-23 on 06.05.2022, 20.07.2022, 14.11.2022 and 14.02.2023 through virtual mode. The Composition of the Nomination & Remuneration Committee of the Company as on March 31, 2023 and the attendance of each members at said meeting are as follows:

Sr. No	Members of Nomination & Remuneration Committee	Category	No. of Meeting Held	No of Meeting attended
1	Mr. Rakesh Mohan	Independent Non-Executive Director and Chairman of the Committee	4	4
2	Mr. Sanjay Kumar Kaushik	Non-Executive Director	4	4
3	Mr.(Dr.) Harish Pal Kumar	Independent Non-Executive Director	4	4

SUNIL HEALTHCARE LIMITED

• Nomination and Remuneration Committee as on 31st March 2023 consists of two Independent Non-Executive Directors and one Non-Executive Director.

Terms of reference, Powers, roles and responsibilities: The Nomination and Remuneration Committee's terms of reference, powers, roles and responsibilities shall be as per Section 178 of the Companies Act, 2013 read with Rules made there under and Regulation 19 read with PARA A of PART D of Schedule II of the SEBI (LODR) 2015 or any amendment therein, which, inter alia, may include the followings:

- 1. Determine/ recommend the criteria for appointment of Executive, Non-Executive and Independent Directors to the Board:
- 2. Determine/recommend the criteria for qualifications, positive attributes and independence of Director;
- 3. Identify candidates who are qualified to become Directors and who may be appointed in the Management Committee and recommend to the Board their appointment and removal;
- 4. Review and determine all elements of remuneration of Executive Directors, key managerial personnel and other sr. employees
- 5. Review and determine fixed component and performance linked incentives for Directors, along with the performance criteria;
- 6. Determine policy on service contracts, notice period, severance fees for Directors and Senior Management;
- 7. Formulate criteria and carry out evaluation of each Director's performance and performance of the Board as a whole

(III) Stakeholder Relationship Committee

Composition

The Stakeholders' Relationship Committee met once during the financial year 2022-23 on 06.05.2022 through virtual mode. The Composition of the Stakeholders' Relationship Committee of the Company as on March 31, 2023 and the attendance of each members at said meeting are as follows:

Sr. No	Members of Stakeholder Relationship Committee	Category	No. of Meeting Held	No of Meeting attended
1	Mr. (Amb.) Krishna Venkatachalam Rajan	Non-Executive Director and Chairman of the Committee	1	1
2	Mr. Rakesh Mohan	Independent Non-Executive Director	1	1
4	Mr. Sanjay Kumar Kaushik	Non-Executive Director	1	1

Terms of reference, Powers, roles and responsibilities: The Stakeholder Relationship Committee's terms of reference, powers, roles and responsibilities shall be as per provisions of the Companies Act, 2013, **Regulation 20 read with Para B of Part D of Schedule II of the SEBI (LODR) 2015 or any amendment in respective therein**, which may include as under:

- (a) Consider and resolve the grievances of shareholders of the Company with respect to transfer of shares, non-receipt of annual report, non-receipt of declared dividend issue of duplicate share / debenture certificates, etc;
- (b) Ensure expeditious share transfer process in line with the proceedings of the Share Transfer Committee;
- (c) Review of measures taken for effective exercise of voting rights by shareholders.
- (d) Review of adherence to the service standards adopted by the Company in respect of various services being rendered by the Registrar & Share Transfer Agent.

SUNIL HEALTHCARE LIMITED

- (e) Evaluate performance and service standards of the Registrar and Share Transfer Agent of the Company;
- (f) Review of the various measures and initiatives taken by the Company for ensuring timely receipt of annual reports/statutory notices by the shareholders of the company.
- (g) Provide guidance and make recommendations to improve investor service levels for the investors.

Compliance Officer

Mr. Satyendu Pattnaik, Company Secretary of the Company acts as Compliance Officer of the Company. The Compliance officer is responsible for Redressal of investor complaints.

Number of Shareholder Complaint received during the financial year

During the financial year 2022-23, the following complaints were received through score portal and resolved to the satisfaction of shareholders. As on March 31, 2023, no complaints was pending.

S. No.	Complaint at Scores quarter wise	Opening	Received	Resolved	Closing (Pending)
1.	Quarter 1 of financial year 2022-23 (April 01 to June 30, 2022)	0	0	0	0
2.	Quarter 2 of financial year 2022-23 (July 01 to September 30, 2022)	0	0	0	0
3	Quarter 3 of financial year 2022-23 (October 01 to December 31, 2022)	0	0	0	0
4	Quarter 4 of financial year 2022-23 (January 01 to March 31, 2023)	0	0	0	0

(IV) Corporate Social Responsibility Committee

Constitute and Composition

Pursuant to the provisions of Section 135(9) of Companies Act, 2013 duly amended by the Companies Amendment Act, 2020 made applicable w.e.f. January 22, 2021, the Company was not required to have the Corporate Social Responsibility Committee, where, the amount to be spent by a company under subsection (5) does not exceed fifty lakh rupees, and the functions of such Committee provided under this section 135 shall, in such cases, all the functions of the committee be discharged by the Board of Directors of the Company.

Therefore, the Board of Directors in its meeting held on 15.06.2021 has dissolved the CSR Committee w.e.f. 15.06.2021 in the best interest of the Company, and since then all the functions of the Committee are being discharged by the Board of Directors of the Company. Once the CSR obligation would be Rs. 50 Lakhs or more in near future, the Company would constitute CSR Committee at that point of time.

The terms of reference of Corporate Social Responsibility Committee: The Corporate Social Responsibility Committee's terms of reference, powers, roles and responsibilities shall be as per provisions of the Section 135, read with rule made thereunder and Schedule VII of the Companies Act, 2013 or any amendment made there under, which may include the following:

- 1. Formulate and recommend to the Board, a Corporate Social Responsibility Policy which shall indicate the activities to be undertaken by the company as specified in Schedule VII of Companies Act 2013;
- 2. Recommend the amount of expenditure to be incurred on the activities ,and
- 3. Monitor the Corporate Social Responsibility Policy of the company from time to time.

SUNIL HEALTHCARE LIMITED

Now, the above functions of CSR Committee are being performed by Board of Directors. The Annual Report on CSR Activities is appended as **Annexure F** to this Board's Report. The details of CSR Policy of the Company also available on the website of the Company at www.sunilhealthcare.com at web link https://www.sunilhealthcare.com at web link

(V) RISK MANAMAGEMENT COMMITTEE

Constitution

As per the provision of Regulation 21 (5) of the SEBI (Listing Obligation & Disclosure Requirement), Regulation, 2015, the provision of aforesaid regulation of constitution of Risk Management Committee is not applicable on the Company but the Company has voluntarily constituted a Risk Management Committee In accordance with the erstwhile Listing Agreement. The details of the policy are available on the website of the Company at www.sunilhealthcare.com. During the year no meeting of Risk Management committee was conducted.

The objectives and scope

- 1. Oversight of risk management performed by the executive management;
- 2. Reviewing the Risk Management Policy and framework in line with local legal requirements and SEBI guidelines;
- 3. Reviewing risks and evaluate treatment including initiating mitigation actions and ownership as per a pre-defined cycle;
- 4. Defining framework for identification, assessment, monitoring, and mitigation and reporting of risks.

Composition

The Risk Management Committee comprises of three members' as on March 31, 2023 viz. Mr. Rakesh Mohan, Chairman, Mr. Sanjay Kaushik, Member, and Mr. Harish Pal Kumar, Member.

During the year 2022-23, No meeting of Risk and Management Committee was held.

Terms of reference, powers, roles and responsibilities: The Risk Management Committee's terms of reference, powers, roles and responsibilities shall be as per provisions of the Regulation 21 read the SEBI (LODR), 2015 and applicable provisions of the Companies Act, 2013 or any amendment made there under.

(5) Remuneration of Directors

(i) Remuneration to Non-Executive Directors

The Non-executive Directors of the Company are paid remuneration by way of sitting fees not exceeding the limits prescribed under the Companies Act, 2013, only for attending the meetings of the Board of Directors and its Committees. Beside the sitting fees they are also entitled to reimbursement of out of pocket expenses. The Non-executive Directors of the Company are not paid any other remuneration or commission. The sitting fees of the Non-executive Directors for attending meetings of Board of Directors and the Committees of Board of Directors may be modified or implemented from time to time only with the approval of the Board in due compliance of the provisions of Companies Act, 2013 and the Companies (Appointment and Remuneration of Managerial Personnel) Rules, 2014. At present Non-executive Director, whether Independent or Non-Independent are entitled to receive sitting fees of Rs. 8,500/- **for attending per meeting** of the Board or Committees after deducting TDS and exclusive of out of pocket expenses. The details of the Nomination and remuneration policy are available on the website of the Company i.e. www.sunilhealthcare.com/uploads/filemanager/8333NOMINATION%20AND%20REMUNERATION%20POLICY-130820018.pdf

SUNIL HEALTHCARE LIMITED



(ii) Remuneration to Executive Directors, Key Managerial Personnel(s) (KMPs) & Senior Management Personnel (s) (SMPs):

The Company has a credible and transparent framework in determining and accounting for the remuneration of the Managing Director / Whole Time Directors (MD/WTDs), Key Managerial Personnel(s) (KMPs) and Senior Management Personnel(s) (SMPs). Their remuneration shall be governed by the external competitive environment, track record, potential, individual performance and performance of the Company as well as industry standards. The remuneration of MD/WTDs are determined and paid in due compliance of the provisions of Companies Act, 2013. The Board determine the remuneration of the other KMPs and the SMPs at the time of their appointment and any subsequent increments shall also be approved by the Managing Director of the Company as per the HR policy of the Company and ratified by the Board. Other terms like services contract, notice period and severances fees are decided as per the HR Policy of the Company. As a policy, the Executive Directors are neither paid sitting fee nor any commission. The details of the Nomination and remuneration policy are available on the website of the Company as mentioned above at web link of www.sunilhealthcare.com.

Pecuniary Relationship with Non-Executive Directors: None of the Non-executive Directors has any pecuniary relationship or transactions with the Company except as per requirements of **IND-AS24 are disclosed in the note no. 37** of notes to accounts annexed to the financial statements.

The details of remuneration paid to all the Executive, Non -Executive Directors and Key Managerial Personnel during the year ended 31st March 2023 are given below:-

S. No	Name	Salary & Allowances	Perquisites	Sitting Fees*	Total
1.	Mr. Anil Kumar Khaitan (Chairman cum Managing Director and CEO)	27,95,926.00	0		27,95,926.00
2.	Mr. Sanjay Kumar Kaushik (Non-Independent Director)**	-	-	1,19,000.00	1,19,000.00
3.	Mr. Rakesh Mohan (Independent Director)	-	-	85,000.00	85,000.00
4.	Mr.(Dr.) Harish Pal Kumar (Independent Director)	-	-	1,10,500.00	1,10,500.00
5.	Mr. (Amb.) K.V. Rajan (Non-Independent Director)	-	-	51,000.00	51,000.00
6.	Mr. Bejon Kumar Misra (Independent Director)	-	-	76,500.00	76,500.00
7.	Mrs. Mudita Chaturvedi (Independent Director)@	-	-	42,500.00	42,500.00
8.	Mr. Pawan Rathi (Chief Financial Officer)	36,87,426.00	0	-	36,87,426.00
9.	Mr. Santosh Kumar Sharma (DGM- Legal & Company Secretary) resigned w.e.f. 10.08.2022	9,75,842.00	0	-	9,75,842.00
10.	Mr. Satyendu Pattnaik (DGM- Legal & Company Secretary) appointed as Compliance Officer and as Company Secretary w.e.f. 12.08.2022 and 14.11.2022 respectively.	12,30,550.00	0	-	12,30,550.00

Note:-

- * The sitting fees are subject to deduction of TDS @10% and exclusive of conveyance expenses.
- ** The designation of Mr. Sanjay Kumar Kaushik was changed from Independent Director to Non-Independent Director of the Company w.e.f. 28.09.2022.
- @ Mrs. Mudita Chaturvedi was appointed as Independent Director of the Company w.e,f. 28.09.2022. Prior to that she was acting as Non-Independent Director of the Company.



SUNIL HEALTHCARE LIMITED

(6) General Body Meetings

1. The Annual General Meeting of the Company (AGMs) has been held at following places in the last three years as under:-

Financial Year	Venue	Day , Date & Time	Details of Special Resolution Passed
48 th AGM for FY 2021-22	Registered office at 38E/252A, Vijay Tower, 3 rd floor, Panchsheel Commercial Complex, Shahpur Jat, New Delhi-110049, (through Video Conferencing Mode)	Wednesday, 28 th September, 2022 at 12:30 p.m.	1. Change in the designation of Mr. Sanjay Kumar Kaushik (DIN: 00329013), from Independent Director to Non-Executive Director of the Company, liable to retire by rotation w.e.f. September, 28, 2022. 2. Appointment of Mrs. Mudita Chaturvedi (DIN: 02384403), as Non-Executive and Independent Director of the Company, not liable to retire by rotation for a term of Five consecutive years commencing from September, 28, 2022 upto September, 27, 2027.
47 th AGM for FY 2020-21	Registered office at 38E/252A, Vijay Tower, 3 rd floor, Panchsheel Commercial Complex, Shahpur Jat, New Delhi-110049, (through Video Conferencing Mode)	Tuesday, 28 th September, 2021 at 12:30 p.m.	Special Resolution for re-appointment of Mr. Rakesh Mohan (DIN:07352915) as an Independent Director for second term of five years starting from November 11, 2021 to November 10, 2026 was passed.
46 th AGM held for FY 2019- 20	Registered office at 38E/252A, Vijay Tower, 3 rd floor, Panchsheel Commercial Complex, Shahpur Jat, New Delhi-110049, (through Video Conferencing Mode)	Monday, the 28 th September, 2020 at 12:30 P.M./IST	No Special Resolution was passed.

- **2.** There are no such special resolution passed in the Extra Ordinary General Meeting of the Company (EGMs) during last three financial years.
- 3. Resolution passed through postal ballot during the Financial Year 2022-23

During the financial year 2022-23, Company has taken consent/approval of the Members by way of Special resolution passed through Postal Ballot Notice dated May 06, 2022, by way of remote e-Voting process in compliance with the provisions of Section 108, 110 and all other applicable provisions, if any, of the Companies Act, 2013 ("Act") read with Rule 20 and 22 of the Companies (Management and Administration) Rules, 2014 ("Rules") (including any amendment(s), statutory modification(s) or re-enactment(s) thereof), Secretarial Standard-2 on General Meetings ("SS-2") issued by the Institute of the Company Secretaries of India, Regulation 44 of the SEBI (Listing Obligations and Disclosure Requirements) Regulations, 2015 ("SEBI Listing Regulations") including any statutory modification(s), clarification(s), substitution(s) or re-enactment(s) thereof for the time being in force and guidelines prescribed by the Ministry of Corporate Affairs ("MCA") for holding general meetings/conducting postal ballot process through e-voting vide General Circular Nos. 14/2020 dated 8th April, 2020, 17/2020 dated 13th April, 2020, 22/2020 dated 15th June, 2020, 33/2020 dated 28th September, 2020, 39/2020 dated 31st December, 2020, 10/2021 dated 23rd June, 2021, 20/2021 dated 8th December, 2021 and 3/2022 dated May 05, 2022 (collectively referred to as the "MCA Circulars") and Circular Nos. SEBI/

SUNIL HEALTHCARE LIMITED

HO/CFD/ CMD1/CIR/P/2020/79 dated May 12, 2020 and SEBI/HO/CFD/CMD2/CIR/P/2021/11 dated January 15, 2021 issued by the Securities and Exchange Board of India ('SEBI Circulars'), and other applicable laws, rules and regulations, if any for Re-appointment and payment of remuneration to Shri Anil Kumar Khaitan (DIN:-00759951) as Chairman & Managing Director of the Company for a period of five years with effect from 01.04.2022 to 31.03.2027 at a remuneration to be paid to him for period of 3 years with effect from his reappointment, 01.04.2022 to 31.03.2025. The results were announced at the Registered Office of the Company on June 20, 2022.

Summary of the Voting Results was as under:

Description	No. of valid vote cast	Percentage of vote cast
Total number of votes cast in favour of the resolution	2071495	99.9857
Total number of votes cast against the resolution	297	0.0143

The above Special resolution was passed with the requisite majority. CS Tara Chand Sharma, Proprietor, M/s. Jain Sharma & Associates, Company Secretaries (FCS No.: 5749, COP 4078) was appointed by the Board of Directors as the Scruitiniser for conducting the Postal Ballot exercises for the aforesaid matter.

4. In the ensuing Annual General Meeting, none of the businesses proposed to be transacted requires passing a Special Resolution.

(7) Means of Communication

- Company website: Pursuant to regulation 46 of the SEBI (LODR) Regulations, 2015, the Company's website contains a separate dedicated section "INVESTORS RELATIONS" where information sought by shareholders is available. The Annual report of the Company and quarterly / annually results of the Company apart from the details about the Company, Board of directors and Management, are also available on the website in a user friendly and downloadable form at https://www.sunilhealthcare.com/investor-relation/
- > The quarterly unaudited results and the annual audited financial results are published in prominent daily Newspaper 'The Pioneer' in English, a leading National newspaper and in "The Pioneer" in Hindi, a regional newspaper as per requirement of SEBI (LODR) Regulations 2015 duly amended from time to time.
- > SEBI Complaints Redress System (SCORES): The investor complaints are processed in a centralized web-based complaints redress system. The salient features of this system are: Centralized database of all complaints, online upload of Action Taken Reports (ATRs) by concerned companies and online viewing by investors of actions taken on the complaint and its current status.
- Presentation made to Institutional Investor or to the analysts: During the Financial Year 2022-23, No such presentation made to Institutional Investor or to the Analysts. However, for past years such presentations and other disclosures which are required to be disseminated on the Company's website under the Listing Regulations have been uploaded on the website of the Company at https://www.sunilhealthcare.com/ investor-relation/.
- Uploading on BSE Listing Center and CSE: The quarterly and annually results, quarterly and annually compliances and all other corporate communications to the Stock Exchanges are filed electronically on BSE Listing Centre for BSE and CSE listing compliance for Calcutta Stock Exchange.
- > Annual Report: The Annual Report containing, inter-alia, Notice of Annual General Meeting, the audited financial statement (standalone & consolidated), Statutory Auditors report, Board Report alongwith all Annexures and other important information is circulated to shareholders and other stakeholders and is also available on the Company's website https://www.sunilhealthcare.com/annual-reports

SUNIL HEALTHCARE LIMITED



(8) General Shareholder's Information

(a) Annual General Meeting:-

Day, Date, Time and Venue: The 49th Annual General meeting will be held on or before September 30, 2023. The announcement on exact day, date, time and venue will be made after approval of the Board in its meeting.

(b) Financial Calendar

(i) Financial Calendar:- (Actual)

Financial Year : 1st April, 2022 to 31st March, 2023

1st Quarterly Results : Results were published on July 20, 2022

2nd Quarterly Results : Results were published on November 14, 2022

3rd Quarterly Results : Results were published on February 14, 2023

4th Quarterly Results : Results will be published after Board meeting for the 04th Quarter on 29.05.2023

(ii) Financial Calendar:- (Tentative)

Financial Year : 1st April, 2023 to 31st March, 2024

1st Quarterly Results : 2nd week of August, 2023

2nd Quarterly Results : 2nd week of November, 2023

 3^{rd} Quarterly Results : 2^{nd} week of February, 2024

4th Quarterly Results : 4th week of May, 2024

- (c) **Dividend payment date:** The Company did not declare any dividend.
- (d) Book Closure Date: The announcement of book closure date shall be made after approval of the board and shall be published in Newspaper and made available to the stock exchange and at website of the company.
- (e) Listing of Equity Shares on stock exchanges:

Bombay Stock Exchange: - Floor 25, Phiroze Jeejeebhoy Towers, Dalal Street, Mumbai - 400 001.

Calcutta Stock Exchange: - 7, Lyons Rang, Kolkata- 700 001

(f) Scrip Code: 537253 (SUNLOC) at BSE Limited

- (g) Listing and Custodian Fees: Listing fees for financial year 2023- and Annual Custodian fees for the financial year 2023-24 has been paid within due date.
- (h) There are no outstanding GDR's/ ADR's /Warrants or any Convertible instruments which would have any impact on the Equity.

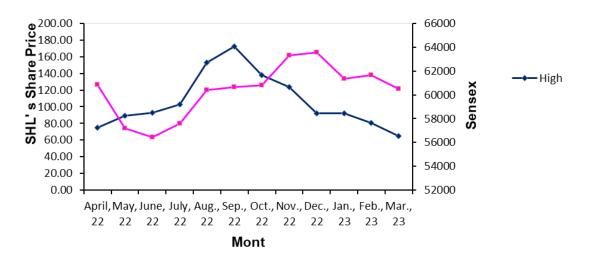


(i) Market Price Data (BSE): - High & Low during each month in the financial year 2022-23 are as under:-

Month	High Price	Low Price	Total Turnover (Rs.)
Apr-22	74.90	63	34,74,698
May-22	89.40	63.90	2,72,49,817
Jun-22	92.90	68.05	1,01,56,040
Jul-22	102.55	65.75	1,83,08,959
Aug-22	152.80	95.50	6,43,10,725
Sep-22	172.70	119.80	6,52,39,870
Oct-22	138.30	107.50	1,77,64,587
Nov-22	123.70	82.70	2,93,35,978
Dec-22	92.15	76.10	1,27,80,889
Jan-23	91.90	73.70	1,36,62,193
Feb-23	80.00	54.00	1,41,20,377
Mar-23	64.55	47.37	79,08,871

(j) **Stock Performance:** The performance of your Company's shares relative to the S&P BSE Sensitive Index is given in the chart below:

SHL's Share Price Movement vis-a-vis Sensex



Month	April, 22	May, 22	June, 22	July, 22	Aug., 22	Sep., 22	Oct., 22	Nov., 22	Dec., 22	Jan., 23	Feb., 23	Mar., 23
High	74.90	89.40	92.90	102.55	152.80	172.70	138.30	123.70	92.15	91.90	80.90	64.55
Sensex	60845	57184	56433	57619	60411	60676	60787	63303	63583	61344	61682	60498

Note: The above chart depicts comparison of monthly high Sensex and SHL's Share price (BSE).



(k) Distribution of Shareholding and Shareholding Pattern

Distribution of shareholding as on 31st March, 2023 based upon consolidated PAN

No. of Shares Range	No. of Shareholders	% of Shareholders	Number of Shares Held	% of Shareholding
1 to 500	6599	92.80	659557	6.43
501 to 1000	240	3.38	186528	1.82
1001 to 2000	148	2.08	222407	2.17
2001 to 3000	47	0.66	117404	1.14
3001 to 4000	16	0.23	54817	0.53
4001 to 5000	11	0.15	49527	0.48
5001 to 10000	26	0.37	190137	1.85
10001 and Above	24	0.34	8774373	85.56
TOTAL	7111	100.00	10254750	100.00

Shareholding Pattern (EQUITY) as on 31st March, 2023

Categories	No. of Shareholders	% of Shareholders	No. of Shares Held	% of Shareholding
Promoters/ Directors & their relatives including associates Companies and Person acting in concert.	3	0.04	7540305	73.53
Banks/Financial Institutions/ Insurance Companies/Mutual Funds etc.	7	7 0.10		0.10
NRI's	47	0.66	19554	0.19
Other Corporate Body	46	0.65	777662	7.58
Clearing Member	4	0.06	7770	0.08
HUF	85	1.19	106358	1.04
Indian Public	6919	97.30	17,92,625	17.48
Total	7111	100.00	10254750	100.00

Shareholding Pattern (PREFERENCE SHARE-Unlisted) as on 31st March, 2023

Category of Shareholder	No. of Shareholders (Preference)	% of Shareholders	No. of Shares held (Preference share @ Rs. 100 each)	% of Shareholding (Equity)
(A) Promoter & promoter group				
1. Magnum Computers Pvt. Ltd.	1	50	300000	51.51
2. Anil Kumar Khaitan	1	50	282500	48.49
Total	2	100	582500	100

(I) Registrar & Transfer Agent: - M/s Alankit Assignment Limited at "4E/2, Alankit House, Jhandewalan Extension, New Delhi 110055", Contact no. 91-11-42541960 email id: rta@alankit.com, lalit@alankit.com, Fax: 91- 11 4254 1201, 91-11 2355 2001, www.alankit.com/info@alankit.com.

SUNIL HEALTHCARE LIMITED

(m) Share Transfer System

Transfer of share in Physical mode is not allowed. Transfer of shares / debentures are processed and registered within the stipulated time in demat mode only provided all the documents are valid and complete in all respect. The matter is reviewed by the Board in its quarterly meetings. The Company has appointed M/s Alankit Assignment Limited as its Registrar & Share Transfer Agent for Demat segment of equity shares.

(n) Dematerialization of Shares: 9806206 equity shares of the Company are held in Demat form as

on 31st March 2023 with NSDL/CDSL

(o) ISIN NO: - INE 671C01016

(p) Corporate Identity Number (CIN): - L24302DL1973PLC189662

(q) Compliance officer: - Mr. Satyendu Pattnaik- DGM Legal cum Company Secretary, F7736,

email: cs@sunilhealthcare.com, Phone no. 011-49435555

(r) Plant & Works Location: - 17/18 Old Industrial Area, Alwar-301001, Rajasthan

(s) Address for Correspondence:-

Works :- 17/18 Old Industrial Area, Alwar-301001, Rajasthan
Regd off :- 38E/252A, Vijay Tower, Shahpurjat, New Delhi- 110049

R & T Agent: - Alankit Assignments Limited -RTA Division, Alankit House 4E/2

Jhandelwalan Extension New Delhi -110055, Tel: 91-11 42541960

Fax: 91- 11 4254 1201, 91-11 2355 2001, www.alankit.com/info@alankit.com

(t) Credit Rating: The details of credit rating assigned by CARE Ratings Limited, credit rating agency during the financial year 2022-23 are as under:

S.No.	Facilities/instruments	Amount (Rs. Crores)	Rating	Rating Action
1.	Long-term Bank facilities	32.68	CARE BBB; Stable	Revised from
		(enhanced from 31.28)	(Triple B; Outlook: Stable)	CARE BBB-; Stable
				(Triple B Minus;
				Outlook: Stable)
2.	Short- term Bank facilities	14.85	CARE A3+ (A Three Plus)	Revised from
				CARE A3 (A Three)
3.	Short term Bank facilities	0.00	-	Withdrawn
	Total facilities	47.53 (Rupees forty		
		seven crores and fifty		
		three lakhs only)		

Note:

• During the financial year 2022-23, the company did not issue any securities, deposit, and commercial papers etc. which require credit rating by credit rating agency.

(8) Disclosures

Materially Significant Related Party Transactions: During the year under review, no materially significant related party transactions was entered by the Company with any related party.

SUNIL HEALTHCARE LIMITED

- b) No penalties have been imposed or strictures have been issued by SEBI or any other Stock Exchange or any other Statutory Authorities on matters related to capital market.
- c) Whistle Blower Policy/ whistle Mechanism: In line with the Companies Act, 2013, erstwhile Listing Agreement and SEBI (LODR) Regulations, 2015, the Company has formulated Vigil Mechanism/Whistle Blower Policy to report concerns about unethical behavior, actual or suspected incidents of fraud or violation of Code of Conduct, that could adversely impact the Company's operations, business performance and/or reputation, in a secure and confidential manner. The said policy provides for adequate safeguard against victimization of directors/employees who avail of such mechanism and provides access to the Chairman of the Audit Committee, in exceptional cases. It is affirmed that no person has been denied access to the Audit Committee. The details of Whistle Blower Policy are available on the website of the company at www.sunilhealthcare.com/uploads/filemanager/7626q-1.pdf
- d) During the Financial Year 2022-23, the Company has complied with all the mandatory requirements of SEBI (Listing Obligation and Disclosure Requirement) Regulation, 2015.
- e) Determination of Material subsidiary Policy: -

During the year under review, the Company does not have material subsidiary as per the criteria specified in Regulation 24 of the SEBI (LODR) Regulations, 2015. However, the Company has adopted a policy on material subsidiaries, which is in accordance with the definition of 'material subsidiary' as contained in Regulation 16(1)(c) of the Listing Regulations and the same is uploaded on the website of the Company i.e. www.sunilhealthcare.com/uploads/filemanager/9533q-7.pdf.

- f) Policy on dealing with related party transaction: The Company has framed Related Party Transaction policy, which can be accessed at weblink https://www.sunilhealthcare.com/uploads/filemanager/2802Related%20Party%20Transaction%20Policy 30052019.pdf
- g) Certificate on Non-Disqualification of Director: The Company has received a certificate from Practicing Company Secretaries that none of the Directors of the company are disqualified for continuing as Director in financial year 2022-23, and the same is enclosed as Annexure – H
- h) Fees paid to Statutory Auditors: The details of fees for all services paid by the company and its subsidiaries, on consolidated basis in Financial year 2022-23, to the statutory auditors are given as under:

S. No.	Name of Entity	Relationship	Details of Services	INR (Rs.)
1.	Sunil Healthcare Limited	-	Statutory Audit fees	300000.00
2.	Sunil Healthcare Limited	-	Tax Audit fees	125000.00
3.	Sunil Healthcare Limited	-	Limited Review Report (Quarterly)	150000.00
4.	Sunil Healthcare Limited	-	Certification and others fees	237000.00
5.	Sunil Healthcare Limited	-	Consolidation	70000.00
6.	Sunil Healthcare Limited	-	Company Law matters	40000.00
	Total			922000.00

SUNIL HEALTHCARE LIMITED

i) Disclosures in relation to the Sexual Harassment of women at workplace (Prevention, Prohibition and Redressal) Act, 2013:-

The company has in place a policy on Prevention of Sexual Harassment at workplace. During the year ended on December 31, 2022, the company did not receive any complaint of the Sexual Harassment. For further details eg. Composition of Internal Complaint Committee and others, kindly refer to the Board's Report forming part of this Annual Report.

- j) **CEO and CFO Certification:** The Chief Executive Officer and the Chief Financial Officer of the Company gave annual certification on the financial reporting and internal control to the Board in pursuant to regulation 17 (8) of SEBI (Listing Obligation and Disclosure Requirement) Regulation, 2015 and the same is published in this report as **Annexure-1.**
- k) Code for Prevention of Insider Trading: -The Company has adopted a code of conduct to regulate, monitor and report trading by insiders for prevention of Insider Trading in the shares of the Company. The code, inter-alia, prohibits purchase / sale of shares of the Company by Directors and designated employees while in possession of unpublished price sensitive information in relation to the Company and during the period when the Trading Window is closed.
- Disclosure of Non-Compliance:-There were no non-compliances by the Company and no instances of penalties and strictures imposed on the Company by the Stock Exchanges or SEBI or any other statutory authority on any matter related to the capital market during the last three years except the following:
 - Fine imposed by BSE Ltd. due to delay of 9 days in submission of Related Party Transaction Report for the 1st Half Year ended on September 30, 2022 of financial year 2022-23 inadvertently, was paid by the Company. However, application/representation has been filed by the Company for waiving off of the said penalty by BSE Ltd. The said application /representation is pending with BSE for their disposal.
- m) Code of Conduct: In compliance with regulation 26 (3) of the SEBI (Listing Obligation & Disclosure Requirement) Regulation, 2015 and Companies Act 2013, the Company has in place a comprehensive Code of Conduct (the Code) applicable to all the employees and Non-executive Directors including Independent Directors. The Code is applicable to such extent as may be applicable to them depending on their roles and responsibilities. The Code gives guidance and support needed for ethical conduct of business and compliance of law. The Code reflects the values of the Company viz. Customer Value, Ownership Mind-set, Respect, Integrity, One Team and Excellence. A copy of the Code has been put on the Company's website at https://www.sunilhealthcare.com/code-of-conductt.

All the Board Members and Senior Management Personnel have affirmed compliance with Code of Conduct of the Company for the year ended 31st March, 2023. A declaration to this effect signed by Managing Director forms part of this Report.

n) Prevention of Insider Trading: In terms of the provisions of SEBI (Prohibition of Insider Trading) Regulation 2015, effective from 15.05.2015, the Board of Directors of the Company has adopted the Code of Practices and Procedure and Code of Conduct for fair disclosure of unpublished price sensitive information. The object of this code is to protect the interest of the shareholders at large, to prevent misuse of any price sensitive information and to prevent ant insider trading activity by dealing in shares of the Company by the Directors, designated employees and other employees of the Company. The Board is responsible for implementation of the Code. All Board Directors and the designated and other employees have confirmed compliance with the Code. This code is strictly adhere to. The Insider Code is available on the companies' website at https://www.sunilhealthcare.com/code-of-conductt

SUNIL HEALTHCARE LIMITED

- o) Policies:- The Company had made the following policies in addition to that which are mentioned in this report as per the requirement of the Companies Act-2013, SEBI (Listing Obligation & Disclosure Requirement) Regulation, 2015, and erstwhile Listing Agreement:
 - a) Prevention of Sexual Harassment of the Employee at Work Place Policy, a web link at www.sunilhealthcare.com/uploads/filemanager/2884PreventionOf%20SEXUAL%20HARRASMENT%20POLICY02112018%20(1).pdf
 - b) Preservation and Archival of Documents Policy, which can be accessed at web link www.sunilhealthcare.com and weblink can be accessed at https://www.sunilhealthcare.com/uploads/filemanager/6316shl-preservation-policy_compressed.pdf
 - c) Policy for determination of material subsidiaries can be accessed at web link https://www.sunilhealthcare.com/uploads/filemanager/9533q-7.pdf
 - d) Board Evaluation policy, which can be accessed at https://www.sunilhealthcare.com/uploads/filemanager/5816q-8.pdf
 - e) Related Party Transaction policy, which can be accessed at weblink https://www.sunilhealthcare.com/uploads/filemanager/2802Related%20Party%20Transaction%20Policy_30052019.pdf
 - f) Policy on determination and Disclosure of Material Events/Informations, which can be accessed at https://www.sunilhealthcare.com/uploads/filemanager/593final-policy.pdf.
- **p) Disclosure On Website :-** Following information has been disseminated on the website of the Company at www.sunilhealthcare.com:
 - i. Details of business of the Company
 - ii. Terms and conditions of appointment of Independent Directors
 - iii. Composition of various Committees of Board of Directors
 - iv. Code of Conduct for Board of Directors and Senior Management Personnel
 - v. Details of establishment of vigil mechanism/ Whistle Blower policy
 - vi. Criteria of making payments to Non-Executive Directors (Mentioned in the Annual Report)
 - vii. Policy on dealing with Related Party Transactions
 - viii. Policy for determining 'material' subsidiaries
 - ix. Details of familiarization programmes imparted to Independent Directors
 - x. Contact information of the designated officials, who are responsible for handling investor grievances.
 - xi. Details of Grievance Redressal officer and email address.
 - xii. Financial informations eg. Notice of board meeting, financial results, outcome of the board meeting and complete Annual report
 - xiii. Shareholding pattern
 - xiv. Advertisements as per Regulation 47(1)
 - Credit Rating or revision in credit rating obtained

SUNIL HEALTHCARE LIMITED

- xvi. Separate audited financial statements of each subsidiary of the listed entity in respect of a relevant financial year
- xvii. Company has provided information under separate section on its website as per Regulation 46(2)
- xviii. Policy for determination of materiality of events under Regulation 30
- xix. Board Evaluation policy

(8) Compliance

The Company has obtained a Certificate from its Statutory Auditors regarding compliance of the conditions of Corporate governance for the year ended 31.03.2023 as required by Schedule V of SEBI (Listing Obligation & Disclosure Requirement) Regulation, 2015, Is annexed with **Annexure H** with the Board's Report and forms a part of the Annual Report, The said certificate is sent to the Members and Stock Exchanges along with this Annual Report of the Company.

(9) Non-mandatory requirements prescribed in SEBI (LORD) Regulations, 2015:

The Company has complied with all mandatory requirements of Regulation SEBI (LORD) Regulations, 2015. The Company has also adopted following non-mandatory requirements:

1. Reporting of Internal Auditor

The Internal Auditor is directly reporting to members of the Audit Committee in respective Audit Committee Meeting.

On Behalf of the Board

Reg. Office:

38E/252A, Vijay Tower, Shahpurjat, New Delhi-110049

Anil Kumar Khaitan

Chairman cum Managing Director & CEO DIN-00759951 Place –New Delhi Dated- 29th May , 2023 CIN No: L24302DL1973PLC189662

Phone No: +91-11-49435555/00 Fax no 011-43850087

Email ID: info@sunilhealthcare.com Website: www.sunilhealthcare.com

SUNIL HEALTHCARE LIMITED

SUNIL HEALTHCARE LIMITED

Regd. Office: 38E/252-A, Vijay Tower, Shahpurjat, New Delhi-110049 **CIN-**L24302DL1973PLC189662

Email: info@sunilhealthcare.com Webiste: www.sunilhealthcare.com

Tel;-+91-11-49435555/00 **Fax**; +91-11-43850087

MANAGEMENT DISCUSSIONS & ANALYSIS REPORT:

1. OVERVIEW:

Sunil Healthcare limited, having plant at Alwar; Rajasthan for manufacture of **Empty Hard Gelatin capsules shell and HPMC Capsules shell**. The company has commenced its manufacturing operation in the year 1976 with installed capacity of 200 million Hard Gelatin Capsule Shell, with gradual expansion, in the financial year 2017-18, the total installed capacity is raised 13 billion capsules p.a., In the first quarter of Financial year 2021-22, the Company increased its production capacity to 13.80 billion capsules p.a. and in 2nd quarter the installed capacity was increased to 15 billion capsules p.a. from 13.80 billion capsules p.a.

Your Company has navigated through Challenging Industrial landscape over the past few years and through several Operational Excellence initiatives, has strived towards increasing its market share in India and Overseas.

We remain hopeful of improving performance in the coming years.

The world has adapted uncertainty that has arisen out due to spread of various waves of the pandemic. The Pharmaceutical Industry has been forefront in the fight against the Covid-19.

The growth in GDP during 2022-23 is estimated at a moderate rate of 7.0 % only as compared to robust GDP growth of 8.7% in 2021-22.

Amidst several challenges like inclement Raw material pricing, coupled with demand side uncertainity is a deterrent on the earnings of the Company, however, the company has taken various steps to curb the cost and make its product more qualitative, affordable and competitive.

2. INDUSTRY OUTLOOK:

The product of the Company Hard Capsule Shell is used by Pharmaceutical and Food supplement Companies as a container for administering medicines and food supplements. Therefore, the growth of the industry is dependent on the growth of pharmaceutical and food supplement companies domestically and globally.

As per estimates the Pharma industry currently employs about 5.5-5.7 lakh people. In spite of prevailing challenges in the Indian pharma sector, 58,000 additional job opportunities are likely to be created as the industry is expected to grow up to 45 per cent by 2025.

The Pharmaceutical industry in India is the third largest in the world in terms of volume and 14th largest in terms of value. The Pharma sector currently contributes to around 1.72% of the country's GDP.

The pharmaceutical industry in India is expected to reach \$65 Bn by 2024 and to \$130 Bn by 2030. The Huge opportunity for jobs in pharma sector is visible as Indian Pharma Sector is expected to grow up to 45% by end of year 2025. The pharmaceutical exports from the country have seen a growth of 3.25% per cent at \$25.39 billion during the year 2022-23, as compared to \$24.59 billion in the previous fiscal year. Pharmaceutical exports include bulk drugs, intermediates, drug formulations, biologicals, Ayush & herbal products, surgical and Vaccines.

India is benefited with blockbuster drugs going off patent and exclusive marketing right which aided the growth for Indian Export formulation period during 2011-12 to 2015-16, however due to wholesale consolidation in US market and rising competition, it had impacted substantially the formulation export players in the fiscal year 2017 and 2018, leading to a flat growth rate during the fiscal year 2018.

SUNIL HEALTHCARE LIMITED

But it was no surprise that in the calendar year 2022, the Indian companies again dominated the ANDA approvals, with 355 or 48 per cent of total ANDA approvals, further consolidating their share from 42 per cent (267 approvals) from last year. This represents a 33 per cent growth of ANDA approvals for Indian companies versus 2021. India was followed by the US, China, Europe, and Israel, in that order, in the number of ANDA approvals.

India is the largest provider of generic drugs globally. Indian pharmaceutical sector supplies over 50 percent of global demand for various vaccines, 40 percent of generic demand in the US and 25 percent of all medicine in the UK.

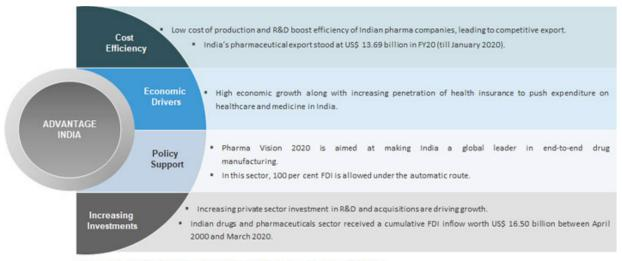
India's biotechnology industry comprises biopharmaceuticals, bio-services, bio-agriculture, bio-industry, and bioinformatics. The Indian biotechnology industry was valued at US\$ 70.2 billion in 2020 and is expected to reach US\$ 150 billion by 2025.

With a highly skilled workforce, technological advancements and Sales affected by the pandemic normalizing, Indian pharma industry is expected to grow at 11 per cent for next two years. The Huge opportunity for jobs in pharma sector is visible as Indian Pharma Sector is expected to grow up to 45% by end of year 2025. The exports from India stood at US\$ \$24.59 billion in FY22 and \$25.39 billion in FY 2023.

Globally as well as in India, the pharmaceutical industry is rapidly undergoing changes. The Indian pharmaceuticals market is the third largest in terms of volume and fourteen largest in terms of value. India has the second-highest number of US FDA approved plants outside the US. India enjoys an important position in the global pharmaceuticals sector.

Installed capacity of Empty Hard Gelatin Capsule in India is 100 billion capsule p.a.

In India, manufacturing cost is very much competitive as compared to western countries Pharmaceutical Industry i.e. lower than 33% as compared to US. The advantage to Indian Pharmaceutical Industry is shown as under with the help of chart:



Note: *Top 10 companies as per research by HDFC Securities, R&D – Research & Development

The country also has a large pool of scientists and engineers who have the potential to steer the industry ahead to an even higher level. Presently over 80 per cent of the antiretroviral drugs used globally to combat AIDS (Acquired Immuno Deficiency Syndrome) are supplied by Indian pharmaceutical firms.

The UN-backed Medicines Patent Pool (MPP) exists to help people in low- and middle-income countries (LMICs) live longer and healthier lives. This being done by driving down the costs of vital medicines and technology

SUNIL HEALTHCARE LIMITED

through licensing and technology transfer, and working closely with others in public health to ensure better access to the products and technologies that people in LMICs need. To date MPP has signed 34 licences for different health technologies, established partnership with 58 manufacturing partners across 16 countries and 25 products have developed or supplied by MPP licences, facilitated the access to 30 billion doses of treatments. MPP has the strategy for 2023-25, wherein (i) 10 new licences established (concluded), (ii) 5 new products developed by licencess and (iii) 10 vaccine manufacturers have received an initial mRNA technology transfer package. By 2025, 30 Million people will be accessing MPP-licensed products each year up from 15 million annually. MPP has also signed various sub-licences with Aurobindo, Cipla, Desano, Emcure, Hetero Labs and Laurus Labs, etc. allowing them to make generic anti-AIDS medicine Tenofovir Alafenamide (TAF) for 112 developing countries and with Biophore, Natco pharma, Lupin, Strides, MSN, sms healthcare, BDR, Arene life sciences to produce low-cost versions of COVID-19 antiviral medication molnupiravir for supply in 105 low- and-middle-income countries.

Market Size

India is the largest provider of generic drugs globally. Indian pharmaceutical sector industry supplies over 50 per cent of global demand for various vaccines, 40 per cent of generic demand in the US and 25 per cent of all medicine in UK.

India's domestic pharmaceutical market is at US\$ 42 billion in 2021 and is expected to reach US\$ 65 billion by 2024 and further expand to reach US\$ 130 billion by 2030.

India's biotechnology industry comprises biopharmaceuticals, bio-services, bio-agriculture, bio-industry, and bioinformatics. The Indian biotechnology industry was valued at US\$ 70.2 billion in 2020 and is expected to reach US\$ 150 billion by 2025.

India's drugs and pharmaceuticals exports stood at US\$ \$24.59 billion in FY22 and \$25.39 billion in FY 2023.

India enjoys an important position in the global pharmaceuticals sector. The country also has a large pool of scientists and engineers with the potential to steer the industry ahead to greater heights. Presently, over 80% of the antiretroviral drugs used globally to combat AIDS (Acquired Immune Deficiency Syndrome) are supplied by Indian pharmaceutical firms.

The Pharmaceutical sector is expected to generate 58,000 additional job opportunities by the year 2025.

FDI in Pharmaceuticals

Pharmaceutical is one of the top ten attractive sectors for foreign investment In India. 100% foreign investment is allowed under automatic route in Medical Devices. Foreign investments in pharmaceutical greenfield projects are allowed upto 100% under the automatic route and for brownfield pharmaceutical projects, foreign investment beyond 74% to upto 100% Government approval is required. The sector contributes about 3.71% of total FDI inflows in the country across various sectors. Total FDI inflows in Pharma and Medtech Sectors have been ₹ 1,32,568 crore from April 2000 to September 2022. During current financial year of 2022-23 from April 2022 to September 2022, FDI inflows has been Rs 8,081 crore. Further, the Department of Pharmaceuticals has approved 21 FDI proposals worth Rs. 4,681 crore for brownfield projects during 1st January 2022 to 30th November 2022.

Some of the recent developments/investments in the Indian pharmaceutical sector are as follows:

✓ Taking a major step to boost exports, Centre in December 2022, further expanded the scope of RoDTEP Scheme (Remission of Duties and Taxes on Exported Products) by including the exports made from the Chemical sector, Pharmaceuticals sector and exports of articles of iron & steel under chapters 28, 29, 30 and 73 of ITC(HS) schedule of items.

SUNIL HEALTHCARE LIMITED

The expanded list of items will be applicable for exports made from 15th December, 2022. This was a long-standing demand of the industry which has been accepted and will go a long way in boosting our exports and competitiveness in the global markets, generate employment and contribute to the overall economy.

- ✓ Under Pradhan Mantri Bhartiya Janaushadhi Pariyojana scheme, dedicated outlets known as *Pradhan Mantri Bhartiya Janaushadhi Kendras* (PMBJK) are opened all over the country to provide generic medicines at affordable prices to the masses. Till 30th November 2022, 8916 PMBJKs have been opened across the country. Target is to increase these kendras to 10500 by March 2025.
- ✓ Department of Pharmaceuticals (DoP) notified the amended Schedule-I of Drugs Prices Control Order (DPCO) 2013 on 11th November 2022 based on National List of Essential Medicines 2022 Notified by Ministry of Health and Family Welfare on 13th September 2022. Based on the same, National Pharmaceutical Pricing Authority (NPPA), an attached office under DoP is under process of revising the Ceiling Prices of the drugs coming under the Schedule-I as per extant provisions of DPCO, 2013.
- ✓ On the occasion of 25th Foundation day NPPA on 29th August 2022, an updated version of Integrated Pharmaceutical Database Management System 2.0 (IPDMS) was launched which is an important step towards bringing in enhanced technology to facilitate the interface between Government and the stakeholders. On the same occasion, updated version of Pharma Sahi Dam Mobil App 2.0 was also launched, which empowers the consumers.
- ✓ MSMEs have availed the benefit under erstwhile Pharmaceutical Technology Upgradation Assistance Scheme (PTUAS) scheme. However, the PTUAS has been incorporated as a sub-scheme under the Scheme Strengthening of Pharmaceutical Industry (SPI), which was launched in July 2022.
- ✓ The National Digital Health Blueprint has the potential to generate nearly US\$ 200 billion in added economic value for India's healthcare industry over the next 10 years.
- ✓ In Jan 2023, Swedish healthcare provider Medicover will "invest hundreds of millions of dollars into India" as it looks to double the capacity of hospitals and beds in the next five years, company chairman Fredrik Stenmo said. "There is a big need for affordable, high-quality care in India.

Government Initiatives

Some of the initiatives taken by the Government to promote the pharmaceutical sector in India are as follows:

> As per the Union Budget 2023-24:

- A mission to eliminate sickle cell anemia by 2047 will be launched. It would involve raising awareness, conducting a comprehensive screening of seven crore individuals in the impacted tribal regions between the ages of 0 and 40, and providing counselling through coordinated efforts.
- For innovation in the pharmaceutical sector, through centres of excellence, a new initiative to encourage
 pharmaceutical research and innovation will be implemented. The government persuades business
 to spend money on R&D in a few chosen priority fields. At the grassroots level, government has also
 announced on building 157 nursing colleges in co-location with government medical colleges.
- Health sector was allocated Rs. 89,155 crore in the 2023-24 union budget. Notably, this allocation was
 an increase of approximately 13% over Rs. 79,145 crore allocated in the 2022-23 union budget. Of the

SUNIL HEALTHCARE LIMITED

allocated Rs. 89,155 crore, Department of Health and Family Welfare would receive Rs. 86,175 crore and Department of Health Research would receive Rs. 2,980 crore.

- The AYUSH ministry also received an increased budget allocation of 28% which enabled it to receive Rs. 3,647 crore from the previous year's Rs. 2,845 crore.
- There was also an increase in budget allocation for the National Health Mission, which was allocated Rs. 28,974crore in the previous years and Rs. 29,085 in the current 2023-24 budget.

> Ayushman Bharat Digital Mission (ABDM):

- Under the ABDM, citizens will be able to create their ABHA (Ayushman Bharat Health Account) numbers, to which their digital health records can be linked. This will enable creation of longitudinal health records for individuals across various healthcare providers and improve clinical decision making by healthcare providers.
- The pilot of ABDM is completed in the six Union Territories of Ladakh, Chandigarh, Dadra & Nagar Haveli and Daman & Diu, Puducherry, Andaman and Nicobar Islands and Lakshadweep with successful demonstration of technology platform developed by the NHA.

Scheme for Development of Pharma Industry

Umbrella Scheme:

- The Department of Pharmaceuticals has prepared an Umbrella Scheme namely 'Scheme for Development of Pharma industry'. Which comprises of the following sub schemes:
- Assistance to Bulk Drug Industry for Common Facilitation Centres
- Assistance to Medical Device Industry for Common Facilitation Centres
- Assistance to Pharmaceutical Industry (CDP-PS)
- Pharmaceutical Promotion and Development Scheme (PPDS)
- Pharmaceutical Technology Upgradation Assistance Scheme (PTUAS)
- The Department of Pharmaceuticals of The Government of India initiated a PLI scheme to promote domestic manufacturing by setting up greenfield plants with minimum domestic value addition in four separate 'Target Segments' with a cumulative outlay of Rs. 6,940 crore (US\$ 951.27 million) from FY21 to FY30.
- ➤ The Government of India announced various PLI Scheme for pharmaceutical Sector in the financial year 2020-21, For giving boost to special Empty Capsule Shell eg. HPMC, Pullulan, enteric etc., The GOI announced PLI Scheme which will be applicable from Financial Year 2020-21 to Financial Year 2028-29.
- The scheme on Promotion of Bulk Drug Parks for financing Common Infrastructure Facilities in 3 Bulk Drug Parks with financial implication of INR 3,000 crore for 2020-2021. The Scheme is operational during the period from FY 2020-21 till 2024-25. Assistance under the scheme is admissible for such facilities by State Government in Bulk Drug Parks. Parks will have common facilities such as solvent recovery plant, distillation plant, power and steam units, common effluent treatment plant etc.

SUNIL HEALTHCARE LIMITED

- India plans to set up a nearly Rs. 1 lakh crore (US\$ 1.3 billion) fund to provide a boost to companies to manufacture pharmaceutical ingredients domestically by 2023.
- In March 2022, under the Strengthening of Pharmaceutical Industry (SPI) Scheme, a total financial outlay of Rs. 500 crore (US\$ 665.5 million) for the period FY 21-22 to FY 25-26 were announced.
- > The National Health Protection Scheme is the largest Government funded healthcare programme in the world, which is expected to benefit 100 million poor families in the country by providing a cover of up to Rs 5 lakh (US\$ 7,723.2) per family per year for secondary and tertiary care hospitalization.
- The government introduced mechanisms such as the Drug Price Control Order and the National Pharmaceutical Pricing Authority to deal with the issue of affordability and availability of medicines.

Road Ahead

The pharmaceutical industry in India is a significant part of the nation's foreign trade and offers lucrative potential for investors. Millions of people around the world receive affordable and inexpensive generic medicines from India, which also runs a sizable number of plants that adhere to food Manufacturing practices standards set by the WHO and USFDA. Among nations that produce pharmaceuticals, India has long held the top post.

Medicine spending in India is expected to grow 9-12 per cent over the next five years, leading India to become one of the top 10 countries in terms of medicine spending.

Going forward, better growth in domestic sales would also depend on the ability of companies to align their product portfolio towards chronic therapies for diseases such as such as cardiovascular, anti-diabetes, anti-depressants and anti-cancers that are on the rise.

Indian Government has taken many steps to reduce costs and bring down healthcare expenses.

The National Health Protection Scheme which aims to offer universal healthcare, the ageing population, the rise in chronic diseases and other government programmes, including the opening of pharmacies that offer generic medications, should all contribute to boost the Indian pharmaceutical industry.

Speedy introduction of generic drugs into the market has remained in focus and is expected to benefit the Indian Pharmaceutical companies. In addition, the thrust on rural heath programmes, life saving drugs and preventive vaccines also augurs well for the pharmaceutical companies.

The Indian domestic pharmaceutical market size is at US\$ 42 billion in 2021 and is expected to reach US\$ 65 billion by the year 2024 and further expand to reach US\$ 130 billion by 2030. Pharmaceuticals export from India stood at around US\$ 25.39 billion in FY22-23. The industry has granted incentives totaling Rs. 21,940 crore, according to the statistics from the Government of India.

As per CRISIL Research, India's formulation exports to increase at 13-14% CAGR from fiscals 2020-25, compared to 6 to 7 % CAGR over the previous five years. This growth is largely driven by vaccine sales when India exports for Covid-19 vaccines. Vaccine share in overall formulation exports is expected to increase by over 4 time in next 4-5 years.

The Indian government has taken many steps to reduce costs and bring down healthcare expenses. Speedy introduction of generic drugs into the market has remained in focus and is expected to benefit the Indian pharmaceutical companies. In addition, the thrust on rural health programs, lifesaving drugs and preventive vaccines also augurs well for the pharmaceutical companies.

SUNIL HEALTHCARE LIMITED

3. OPPORTUNITIES:

In meeting the global health challenge, the role of the pharmaceutical industry is of prime importance. With the current state of affairs, it's a harsh reminder of what's at stake and its responsibility.

Indian pharmaceuticals have time and again proved their prominence, and this time it was developing Covid-19 vaccines which globally saved millions of lives. Domestic pharmaceutical companies which were largely recognized for their affordable manufacturing of generic medicines are now being recognized for its high-quality research and development ecosystem post Covid-19, a remarkable perception shift from being a volume manufacturer to value creator. India is ranked third worldwide for production by volume, accounting for 20% of the global volume supply.

According to IBEF, domestic pharmaceutical market stood at US\$ 42 billion in 2021 and is likely to reach US\$ 65 billion by 2024 and further expand to reach US\$ 120-130 billion by 2030 to become the leading provider of medicines to the world.

The year 2023 holds a positive outlook for India's pharmaceutical industry, with a deeper focus on quality manufacturing, affordability of drugs and adoption of innovation and technology.

According to a recent EY FICCI report, as there has been a growing consensus over providing new innovative therapies to patients, Indian pharmaceutical market is estimated to touch \$130 billion in value by the end of 2030. Meanwhile, the global market size of pharmaceutical products was estimated to cross over the \$1 trillion mark in 2023.

Indian Pharmaceutical Alliance, several initiatives and forward-looking policies were introduced to streamline processes, allowing the pharmaceutical sector to leapfrog to a stronger growth trajectory. "Despite geopolitical issues, India continued to supply medicines to over 200 countries, living up to its reputation as the 'pharmacy of the world'. The sector also faced challenges this year, however, as the industry expands its footprint around the world, it will need to continuously invest in upgrading manufacturing standards to keep its promise of being a high-quality, reliable supplier of medicines to the world,"

In the 2020-2030 period, it is expected that Indian pharma industry to grow at a compounded annual growth rate (CAGR) of \sim 12% to reach at US\$130 bn by 2030 from US\$41.7 bn in 2020. Though the pharmaceutical industry has grown at a CAGR of approx. 13% over the two decades, on the domestic front, the ambition translates into a growth rate of 10-11% over the coming decade.

The main reason for growth are i) India has most US-FDA compliant plant outside US. ii) Government support in Innovation and R&D iii) strong drugs manufacturing experts at lower cost of manufacturing in India i.e. about 33% lower than US and iv) Lauch of National Health Programme Ayushman Bharat has potential to grow Indian Pharma Sector etc.

In recent situation of Pandemic, Made-in-India drugs supplied to developed economies are known for their safety and quality. In recent years, India has seen increasing competition from China, which it has been able to leverage due to its inherent cost advantage, manufacturing intermediates and APIs at a cost much lower than those in India.

Prime Minister for promoting 'make in India' movement announced to the people become to vocal for local products. In response to the COVID-19 crisis, India's Union Cabinet approved investment package to boost the

SUNIL HEALTHCARE LIMITED

country's Pharma and API production and cut dependence on China. This was a major step in the creation of a self-sufficient healthcare ecosystem in the country.

It is expected that due to patent off of many companies, the export from India will grow, new affordable pharmaceutical product will be invented for sustainable growth of Indian Pharmaceutical industry. It is also expected India's formulation exports to increase at 13-14% CAGR from fiscals 2020-25.

"The key to success, going forward, will depend on regulatory simplification, increased industry-academia collaboration, and strengthening innovation mindset. This will pave the way for the industry to transition from "Volume" to "Value" leadership in the years to come,".

4. CHALLENGES:

Competition in the global market is a common phenomenon for any industry. The company is also facing the same but is quite competent to handle the competition successfully. In the domestic the numbers of players are increasing and the capacity is also increasing, but market demand is also gradually increasing. The main challenges is to cope up with price war situation. Further, Regulatory framework w.r.t. import restriction from China, on which Indian Pharmaceutical Sector majorly dependent on it is one of the great challenges, and combating with the same your Company is already in process of developing supplier of its Raw material from other Countries.

5. COMPANY OUTLOOK:

Your company is the one of the leading Hard shell capsule manufacturer in India and Pioneer in double lock and triple lock technology for capsules in India. The Company had started production of HPMC Capsule in August 2018 and in short span of time the sales brought in from HPMC have led to better performance. The Company has also started production of Pullulan Capsules.

Your Company is a **Certified Empty Hard Gelatin capsules shell and HPMC Capsules shell Manufacturer** in India providing the premium quality capsules to the clients. Your Company was WHO-GMP, ISO 9001:2015, ISO 14001:2015, ISO 45001:2018, ISO 22000:2018, Halal, and Kosher & USFDA for our quality standards. We manufacture the capsules at our state-of-the-art manufacturing unit under the observation of the scientific experts. The materials that we employ in the production obtained from the authorized vendors of the industry. Our capsules are 100% natural and safe as we have tested them on the predefined industrial international norms. Our quality experts ensure the best locking attributes which make the capsules perfect for any use.

The company is WHO-GMP certified Company and recognized Star Export House. With four decades of experience, and a strong brand equity "Sunloc", the company is a preferred vendor for large pharmaceutical companies. The company was the pioneer of double lock and Triple lock technology in India. With a strong focus on R &D, the company is constantly innovating its product line to cater to the industry requirements. The management is optimistic about the future outlook of the company in short, medium and long-term. The Company deals in Business segment of Manufacturing Empty Hard Capsule Shells and in nine sizes, which are 00, 0SEL, 0EL, 0,1,2,3, 4, 5. In this segment the company has reached to installed capacity of 16.5 billion capsules p.a. at the existing facility. The company enjoys immense credibility in various Global Market. The management of the company Continued focus on achieving cost optimization and yield improvements through Economies of Scale. The company also renewed interest in the business with an aim to become the one of the leading Hard Shell Capsule manufacturer in the world.

SUNIL HEALTHCARE LIMITED

6. RISK CONCERNS:

The Board of Directors of the Company and the Audit Committee shall periodically review and evaluate the risk management system of the Company so that the management controls the risks through properly defined network. Head of Departments shall be responsible for implementation of the risk management system as may be applicable to their respective areas of functioning and report to the Board and Audit Committee. Detailed report on Risk Analysis is a part of this Annual Report. The details of the Risk management policy are available on the website of the company i.e. www.sunilhealthcare.com/uploads/filemanager/6741q-5.pdf.

7. INTERNAL CONTROL SYSTEM AND ADEQUACY:

The Company maintains adequate internal control system and procedures commensurate with its size and nature of operations. The internal control systems are designed to provide a reasonable assurance over reliability in financial reporting, ensure appropriate authorization of transactions, safeguarding the assets of the Company and prevent misuse/ losses and legal compliances.

The internal control system includes a well-defined delegation of authority and a comprehensive Management Information System coupled with quarterly reviews of operational and financial performance, a well-structured budgeting process with regular monitoring of expenses and Internal audit. The Internal Audit reports are periodically reviewed by the management and the Audit Committee and necessary improvements are undertaken, if required.

8. FINANCIAL PERFORMANCE:

Sunil Healthcare reported Revenues from operation ₹ 11182.95 lakhs, EBITDA of ₹ 2093.61 lakhs, PBT of ₹ 975.86 Lakhs and Profit after Tax (PAT) ₹ 697.69 Lakhs, other Comprehensive Income is (₹ 4.11) Lakh in the FY 2022-23.

The comparative financial analysis with previous financial year are as under:

- ✓ **Sales: T**he revenue from operation in the current year decreased by 3.90%.
- ✓ **Earning Before Interest, Depreciation and Tax: -** EBIDT increased by 8.11 % as compared to previous financial year.
- ✓ **Finance Cost:** Finance cost increased by 19.45% as compared to previous financial year.
- ✓ **Net Profit:** The net profit increased by 2.95 % as compared to previous year.
- ✓ **Loss in Other comprehensive Income (OCI)** reduced by 31.16% as compared to financial year 2021-22.
- ✓ **EPS:** The EPS increased by 2.87 % as compared to previous financial year

9. HUMAN RESOURCES:

The well-disciplined workforce which has served the company for 48 years lies at the very foundation of the company's major achievements and shall well continue for the years to come. The management has always carried out systematic appraisal of performance and imparted training at periodic intervals. The company has always recognized talent and has judiciously followed the principle of rewarding performance. The Company maintained healthy, cordial and harmonious industrial relations at all levels. Despite severe competition, the enthusiasm and unstinting efforts of the employee have enabled the Company to remain at the forefront of the industry.

SUNIL HEALTHCARE LIMITED

In today's comparative world where creativity and innovation are increasingly becoming important, development of Human Resource is the call of the day. The Company is taking various steps to develop the skills and enhance the knowledge of the human resource which include the following:

- a. Comprehensive and user friendly Performance Management System has been implemented to create a result oriented culture.
- Development needs have been identified through Performance Management System.
 These needs are being fulfilled through various training programs and lectures by internal as well as external faculty.
- c. Regular Training programs are conducted comprising behavioral and technical programme.

 Total 221 numbers of Employees are on roll of the company as on March 31, 2023.

10. DETAILS OF SIGNIFICANT CHANGES IN KEY FINANCIAL RATIOS, ALONGWITH EXPLANATIONS:

Ratios	Variation as compared to previous years with reason
Debtors Turnover	During the financial year 2022-23 Debtor Turnover Ratio is decreased by 40.5 % as compared to financial year 2021-22, due to decrease in Sales and increase in trade receivable.
Inventory Turnover	During the Financial year 2022-23, Inventory Turnover Ratio is decreased by 23.4% as compared to Previous financial year 2021-22 due to decrease in Sales and increase in inventory.
Interest Coverage Ratio	No significant changes in Interest Coverage Ratio in Financial year 2022-23 as compared to FY 2021-22.
Current Ratio	No significant changes in Current Ratio in FY 2022-23 as compared to FY 2021-22.
Debt Equity Ratio	No significant changes in Debt Equity Ratio in FY 2022-23 as compared to FY 2021-22.
Operating Profit Margin (%)	No significant changes in Operating Profit Margin Ratio in FY 2022-23 as compared to FY 2021-22.
Net Profit Margin (%)	No significant changes in Net Profit Margin Ratio in FY 2022-23 as compared to FY 2021-22.
Return on Net worth (Equity)	No significant changes in Return on Net Worth (Equity) Ratio in FY 2022-23 as compared to FY 2021-22.



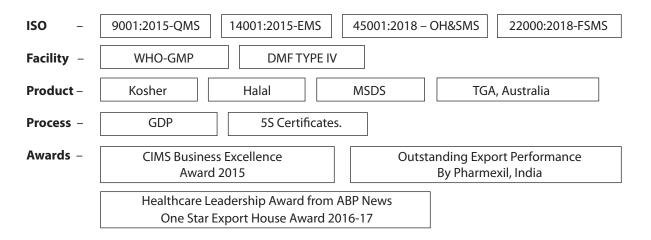
11. QUALITY INITIATIVE

A) Our Quality policy is:


"We shall produce capsules for customer's delight by continual focused improvement plans"

We maintain a consistent quality of our product as per the norms of WHO-GMP. To maintain the stringent quality norms, we have modern quality Control Laboratory equipped with latest equipment's and qualified persons to operate them. Our Quality Assurance works hand in hand with our production to ensure products of customer's requirement.

The Company is registered with US FDA, which reflects standard of its quality. The Company has received the following certification in quality, which shows further, its quality standards:



CERTIFICATION-RAW MATERIAL (GELATIN)





B) QUALITY FOCUS: Your Company had adopted below quality control measures at its plant in overall production process till final disposal for making its capsules defect free:



- Internationally accepted measures;
- TPAM, 5 S, Jishu Hozen across production line;
- Six sigma for process control;
- Stringent in process quality checks;
- · Statistical sampling and testing;
- · Hourly Checks.
- Stringent In-house specifications to comply pharmacopoeia standards
- KYC (Know Your Customer) program to comply with Customer's requirement



- Stringent quality Compliance measures adopted for zero defect capsules;
- Process R&D : Industry Leader for efficient utilization of primary Raw materials;
- Automatic Inspection Machines for automated visual Inspection.

12. INFORMATION TECHNOLOGY

We are using modern technology available for improvement of Business processes across the functions by automating the routine administration tasks and creating various knowledge management databases. The Company also has its web site www.sunilhealthcare.com to provide all the details about the Company and its product. The Company has successfully migrated its operations on the SAP. Through strict vigilance aided by controls and alerts, the Company aims to further improve its operations, bring in greater efficiencies, and further tighten internal controls and systems

13. CAUTIONARY STATEMENT:

Statement in this Report, particularly those which relate to Management Discussion and Analysis, describing the Company's objectives, projections, estimates and expectations may constitute "forward looking statement" within the meaning of applicable laws and regulations. Actual results might differ materially from those either.

On the behalf of Board

Anil Kumar Khaitan

Chairman cum Managing Director & CEO DIN-00759951 Place – New Delhi Dated- May 29, 2023

SUNIL HEALTHCARE LIMITED Regd. Office:

38E/252A, Vijay Tower, Shahpur Jat, New Delhi-110049

CIN No: L24302DL1973PLC189662 Phone No: +91-11-49435555/00 Fax no 011-43850087 Email ID: info@sunilhealthcare.com Web; www.sunilhealthcare.com

SUNIL HEALTHCARE LIMITED

References:

- 1. Consolidated FDI Policy, Press Information Bureau (PIB), Media Reports, Pharmaceuticals Export Promotion Council, AIOCD-AWACS, IQVIA.
- 2. Pharmaceutical Companies in India, Indian Pharma Industry- IBEF
- 3. Pharma industry in India: Invest in Indian Pharma Sector (investindia.gov.in)
- 4. English Annual Report 2022-23 (1).pdf (pharmaceuticals.gov.in)
- 5. Sector Report: Pharmaceuticals (crisil.com)
- 6. https://www.indianchemicalnews.com/policy/economic-survey-2022-23-industry-sector-witness-growth-of-41-16268
- 7. https://www.businesstoday.in/industry/pharma/story/indian-pharma-in-2023-industry-experts-give-big-thumbs-up-to-the-sector-heres-what-they-are-saying-357290-2022-12-21
- 8. http://www.pharmabiz.com/NewsDetails.aspx?aid=157517&sid=1
- 9. https://pib.gov.in/PressReleasePage.aspx?PRID=1885753
- 10. https://medicinespatentpool.org/news-publications-post/the-medicines-patent-pool-launches-an-ambitious-three-year-strategy-for-greater-access-to-medicines-and-health-technologies-for-those-in-need#:~:text=MPP's%20 strategy%20for%202023%2D2025,MPP%2Dlicensed%20products%20each%20year.
- 11. https://medicinespatentpool.org/news-publications-post/27-generic-manufacturers-sign-agreements-with-mpp-to-produce-molnupiravir#:~:text=Geneva%20%E2%80%93%20The%20Medicines%20Patent%20 Pool,%2Dincome%20countries%20(LMICs).
- 12. https://www.hindustantimes.com/brand-stories/union-budget-2023-24-transformational-for-healthcare-sector-101676024724734.html#:~:text=The%202023%2D24%20budget%20incorporated,with%20the%20 current%20medical%20colleges.

SUNIL HEALTHCARE LIMITED

SUNIL HEALTHCARE LIMITED

Regd. Office: 38E/252-A, Vijay Tower, Shahpurjat, New Delhi-110049
CIN-L24302DL1973PLC189662/Email;- info@sunilhealthcare.com/Webiste: www.sunilhealthcare.com
Tel;-+91-11-49435555/00, Fax; +91-11-43850087

RISK ANALYSIS

Risk Identification

Risk Management is a key aspect of the "Corporate Governance Principles and Code of Conduct" which aims to improvise the governance practices across the Company's activities. Risk management policy and processes will enable the Company to proactively manage uncertainty and changes in the internal and external environment to limit negative impacts and capitalize on opportunities. The probable material effects of an uncertain environment (both internal as well as external) on business goals are identified. The factors which could affect the performance vis-à-vis the stated objectives are determined.

Each and every activity is analyzed and the internal and external forces acting on them along with the negative resultant which could possibly surface is identified where internal factors are perceived to be the drivers, adequate policy – procedure checks are installed within the business processes for earlier recognition and corrective measures to overcome the same. In case of external drivers, a continuous cost benefit analysis is done to take a proactive approach and safe guard the business outcome on a substantial basis.

Risk Management and Control

It involves prioritization and assessment of risks, which hinder the achievement of the Company's goals and to devise appropriate controls to mitigate these risks, then evaluating and reviewing the control mechanism and redesigning it from time to time in the light of its effectiveness. The Company ensures sensitivity to detect risk, ensuring flexibility to respond to risk and ensuring capability of resources to mitigate risk.

Market related Risk

Competitors

The Company is expecting to derive a good part of its revenues from outside India, by entering new overseas markets and by expanding its customers base in the countries which it already has its presence.

Within India, the Company' have an extensive marketing network and Company's Brand Name '**SUNLOC**' have significant goodwill among the customers.

The Company is optimistic that with its quality product and good customer relations will enable it to enhance its presence in its chosen markets.

• Concentration Risk

Dependence on few customers.

The Company is pursuing a two-pronged risk minimization strategy increasing revenues from key customers on an absolute basis but decreasing their proportion in the Company's overall revenues. Further the Company is trying to add some new customers.

The Company is concentrating on serving a rationalized customer base in the domestic market accompanied by

SUNIL HEALTHCARE LIMITED

higher satisfaction and retention levels as an effective counter to the new entrant in the business.

In the international market the Company intends to focus on select geographical areas to begin with leading to a disproportionate business concentration. The Company is moving to unserved geographies and would continue to explore new markets across the globe, with wider customer base. The proportion of a particular customer should not be more than 35% of the total revenue from Domestic or Exports business at any point of time

• Business segments

The Company deals in Business segment of Manufacturing Hard Gelatin Capsule Shells. During the year 2017-18, installed capacity was increased to 13 billion capsules per year. In the first quarter of Financial Year 2021-22 the Production Capacity of manufacturing of Empty Hard Capsule shell increased to 13.80 billion p.a., and in 2nd quarter the installed capacity was increased to 15 billion capsules per annum from 13.80 billion capsules per annum.

• Geographical Concentration of business.

During the year 2021-22, total Exports was for about 24.51 % of the Company's revenues. During current fiscal the Company is expecting to increase its exports sales share in total company's revenue. During the year the Company is exploring new area for increasing their presence in global market.

Within India, the Company enjoys a major presence in all geographical segments; North and West India contributing a major part of the Company's revenues because of the sheer size of this market and logistics convenience.

Financial Risk

Business Process

The Company's management reviews all the operational data on regular basis to assess and manage risks and controls related to business processes and financial disclosures. The database is regularly updated and data mining and continuous monitoring is done to mitigate the potential risks associated with financial behavior of business.

• Foreign currency risk

In the Current year about 40 % of the Company's revenue from capsules business is expected from export, any fluctuation in which could have an impact on the Company's top line as well as bottom line. The Company has laid down standard operating procedures to de-risk itself against currency volatility and out sources expert advice whenever required.

• Receivables Management Risk

The Company has a defined credit policy duly approved and reviewed by the Management from time to time, which is strictly monitored. The policy categorically stipulates the extension of credit only on a selective basis after a thorough customer evaluation. In most of the cases, dispatch is made after adequate securitisation and any default is not likely to have a significant effect on the company's total profitability.

• Payable Management Risk

The Company has defined credit policy duly approved and reviewed by the Management from time to time which is strictly monitored for its suppliers The Company is developing its new supplier/service providers on

SUNIL HEALTHCARE LIMITED

continuous basis so that for each item or service Company must have more than one supplier/customer to mitigate any risk associated therein. Contract for supply or material/service is also in place with supplier/service provider for short term to long term basis.

Strategic Risk

• Proprietary risks/ contingencies

The Company has initiated adequate insurance covers to hedge against natural risks in the business. These are assessed on a regular basis and the Company takes the best possible coverage of insurance from the well-established public and private sector insurance companies.

Operational Risks

• Cost Competitiveness

The Company has invested in large, world-class plants to encash economics of scale to enhance quality and reduce costs. Short term to long term contracts have been made with its suppliers/service provider to mitigate the risk of increasing inflation.

Manpower related risks

The Company values its employees as main driver of sustainable growth. In view of this, it has instituted defined roles and responsibilities across various levels accompanied by robust systems to ensure appropriate information flow and better productivity.

Skilled manpower for the manufacturing and marketing functions is abundantly available. The Company enjoys a fair blend of youth and experience; it has a prudent mix of a competent and experienced Board as well as young and energetic operational team. Team building and motivation oriented activities are in place to build a highly motivated team with positive mindset.

Inventory Risk

The Company has defined its inventory in three categories – Vital, Essential and Desirable (VED) with minimum inventory level of each item has been defined and duly placed in ERP software commensurate with the above mentioned three categories. Regular monitoring to keep the minimum inventory without effecting the business operation is also in place.

Raw Material & Energy Risk

In the present competitive business scenario the risk of good quality and uninterrupted supply of raw material and energy within reasonable rate is vital. The Company has short term to long term contracts with raw material suppliers to ensure good quality and uninterrupted supply of material within in reasonable rate.

Compliance Risks

Contractual risks

The Company is exposed to possible liabilities that could arise from the non-performance of certain contractual conditions. Presently the Company doesn't foresee any such risk as Company has established a review and documentation process for contracts.



Each contract to be executed by or on behalf of the Company requires vetting from the Company's legal and secretarial department before execution. While vetting contracts, the department evaluates the legal risk involved and ascertains legal responsibilities.

Compliance and Environmental risks

The Company is committed to being a responsible corporate citizen and respects the laws and regulations of the countries in which it operates. The Company has an informed and proactive legal cell, which ensures compliance with various statutes. Besides, it also takes advice from reputed law firms from time to time. The legal cell advises the Company on various compliance issues and ensures their alignment with the laws of jurisdiction as well as to the territory where the Company operates. The Board reviews the detailed Compliance Report on quarterly basis. The Board reviews the detailed Compliance Report on quarterly basis. The Company has cloud based compliance software where all the compliance related detail are in place to get the timely alert from the software perse to complete the compliance before the due dates.

The Company also recognizes the need for sustainability with a minimal impact on the ecology and environment. In view of this, the Company makes continuous investments in treating effluents. These investments result in compliance with the most progressive global standards.

Cautionary Statement

This report on risk management provides the details of the risk which may be faced by the Company. Risks detailed here are not exhaustive but are for information purposes only. The actual risks faced by the Company in future may vary substantially from those outlined herein. Some of the statements written herein are forward looking and should not be construed as a guarantee of performance. The readers must exercise their own due diligence before forming any opinion based on this report.

On the behalf of Board

Anil Kumar Khaitan

Chairman cum Managing Director & CEO DIN-00759951 Place – New Delhi Dated- May 29, 2023 SUNIL HEALTHCARE LIMITED Regd. Office:

38E/252A, Vijay Tower, Shahpur Jat, New Delhi-110049

CIN No: L24302DL1973PLC189662 Phone No: +91-11-49435555/00 Fax no 011-43850087

Email ID: info@sunilhealthcare.com Web; www.sunilhealthcare.com



ANNEXURE - H

CERTIFICATE OF NON-DISQUALIFICATION OF DIRECTORS

To, The Shareholders, M/s. Sunil Healthcare Limited 38E/252A-Vijay Tower, 3rd floor, Panchsheel Commercial Complex, Shahpur Jat, New Delhi-110049

Sub: CERTIFICATE OF NON-DISQUALIFICATION OF DIRECTORS

Ref: Regulation 34 (3) and Schedule V part C clause (10) (i) of the SEBI (Listing Obligation and Disclosure Requirements) Regulations, 2015.

In our Opinion and to the best of our information and according to the verifications and examination of the disclosures received under Section 184/189, 170, 164 and 149 of the Companies Act, 2013 (the Act) and DIN status at the portal, www.mca.gov.in, as considered necessary and explanations furnished by the Company and its officers, we certify that none of the Directors on the Board, mentioned hereunder, have been debarred or disqualified from being appointed or continuing as Director of company by the Securities Exchange Board of India, Ministry of Corporate Affairs or any such statutory authority.

S. No.	Name of Director	Designation	Director Identification No. (DIN)
1.	Mr. Anil Kumar Khaitan	Chairman & Managing Director	00759951
2.	Bejon Kumar Misra	Director (Independent)	01015633
3.	Mr. Rakesh Mohan	Director (Independent)	07352915
4.	Mr. Sanjay Kaushik	Director (Non-Executive)	00329013
5.	Mrs. Mudita Chaturvedi	Director (Independent)	02384403
6.	Dr. (Mr.) Harish Pal Kumar	Director (Independent)	01826010
7.	Mr. Krishna Venkatachalam Rajan	Director (Non-Executive)	02777067

This certificate is based on the information and records available up to this date and we have no responsibility to update this certificate for the events and circumstances occurring after the date of certificate.

For JAIN SHARMA & ASSOCIATES

Company Secretaries,

FCS TARA CHAND SHARMA

PROPRIETOR FCS No.:5749 CP No.: 4078 Place: Jaipur

Date: 29.05.2023

SUNIL HEALTHCARE LIMITED

ANNEXURE I

CEO/CFO CERTIFICATE UNDER REGULATION 17 (8) FOR FINANCIAL YEAR 2022-23

To **The Board of Directors**, SUNIL HEALTHCARE LIMITED New Delhi

Dear Sir(s),

We have examined the compliance of conditions of Corporate Governance of Sunil Healthcare Limited, having its registered office at 38 E/ 252-A, Vijay Tower, Shahpurjat, New Delhi-110049 for the year ended 31st March 2023 as stipulated in Regulation 17 (8) of SEBI (Listing Obligation & Disclosure Requirement), Regulation, 2015 (Listing Regulation) of the Said Company with Stock Exchange.

In our opinion and to the best of our information and according to the explanations given to us and the representations made by the officials of the Company, we hereby certify that:

- (a) We have reviewed financial statements and the cash flow statement of the Company for the year ended 31st March 2023 and to the best of our knowledge and belief:
 - (i) These statements do not contain any materially untrue statement or omit any material fact or contain statements that might be misleading;
 - (ii) These statements together present a true and fair view of the company's affairs and are in compliance with existing accounting standards, applicable laws and regulations.
- (b) To the best of our knowledge and belief, no transactions entered into by the company during the year 31st March 2023 are fraudulent, illegal or violative of the company's code of conduct.
- (c) We accept responsibility for establishing and maintaining internal controls for financial reporting and we have evaluated the effectiveness of internal control systems of the company pertaining to financial reporting and we have disclosed to the auditors and the Audit Committee, deficiencies in the design or operation of such internal controls, if any, of which we are aware and the steps have been taken to rectify these deficiencies.
- (d) We have indicated to the auditors and the Audit committee that:-
 - (i) There are no significant changes in internal control over financial reporting during the year;
 - (ii) There are no Significant changes in accounting policies during the year and
 - (iii) There are no Instances of fraud /significant fraud of which we have become aware and the involvement therein, if any, of the management or an employee having a significant role in the company's internal control system over financial reporting.

For **SUNIL HEALTHCARE LIMITED.**

ANIL KHAITAN (Chairman & Managing Director)

PAWAN RATHI (Chief Financial Officer)

Place: New Delhi Date: 29.05.2023



SUNIL HEALTHCARE LIMITED

Regd. Office: 38E/252-A, Vijay Tower, Shahpurjat, New Delhi-110049 **CIN-**L24302DL1973PLC189662

Email;- info@sunilhealthcare.com **Webiste:** www.sunilhealthcare.com **Tel**;-+91-11-49435555/00 **Fax**; +91-11-43850087

DECLARATION OF COMPLIANCE OF THE CODE OF CONDUCT

To,
Sunil Healthcare Limited
38E/252-A, Vijay Tower, Shahpurjat
New Delhi-110049

Pursuant to the requirements of SEBI (LODR) Regulations, 2015, I hereby confirm that all the Board members and Senior Management Personnel of Sunil Healthcare Limited have affirmed compliance with the Code of Business Conduct and Ethics for the year ended 31st March, 2023.

Anil Kumar Khaitan Chairman cum Managing Director & CEO DIN-00759951

Place: New Delhi Date: May 29, 2023



INDEPENDENT AUDITOR'S REPORT

To the Members of Sunil Healthcare Limited

Report on the Audit of the Standalone Financial Statements

Opinion

We have audited the accompanying standalone financial statements of Sunil Healthcare Limited ("the Company"), which comprise the Balance sheet as at March 31 2023, the Statement of Profit and Loss including Other Comprehensive Income, the Statement of Changes in Equity and the Cash Flow Statement for the year then ended, and notes to the financial statements, including a summary of significant accounting policies and other explanatory information (hereinafter referred to as "the financial statements").

In our opinion and to the best of our information and according to the explanations given to us, the aforesaid standalone financial statements give the information required by the Companies Act, 2013 ("the Act") in the manner so required and give a true and fair view in conformity with the accounting principles generally accepted in India, of the state of affairs of the Company as at March 31, 2023, its profit including other comprehensive income, the changes in equity and its cash flows for the year ended on that date.

Basis for Opinion

We conducted our audit of the standalone financial statements in accordance with the Standards on Auditing (SAs), as specified under section 143(10) of the Act. Our responsibilities under those Standards are further described in the 'Auditor's Responsibilities for the Audit of the Standalone Financial Statements' section of our report. We are independent of the Company in accordance with the 'Code of Ethics' issued by the Institute of Chartered Accountants of India together with the ethical requirements that are relevant to our audit of the standalone financial statements under the provisions of the Act and the Rules thereunder, and we have fulfilled our other ethical responsibilities in accordance with these requirements and the Code of Ethics. We believe that the audit evidence obtained by us is sufficient and appropriate to provide a basis for our audit opinion on the standalone financial statements.

Key Audit Matters

Key audit matters are those matters that, in our professional judgment, were of most significance in our audit of the standalone financial statements for the financial year ended March 31, 2023. These matters were addressed in the context of our audit of the standalone financial statements as a whole, and in forming our opinion thereon, and we do not provide a separate opinion on these matters. We have determined the matters described below to be the key audit matters to be communicated in our report.

S.N.	Key Audit Matter	Auditor's Response
1	Revenue Recognition	How our audit addressed the key audit matter:
	For the financial year ended 31 March, 2023, the Company has recorded revenue from operation amounting to Rs. 11,182.95 Lakhs as disclosed in Note 25 to the standalone financial statements. The accounting policies for revenue recognition are set out in Note 1.7.H to the standalone financial statements of the Company. We have identified sales cut-off to be significant because of the high volume of transactions and the varying sales, contractual, commercial and billing terms. Revenue recognition is susceptible to the higher risk that the revenue is recognized when the control of goods has not been transferred to the	We assessed the overall sales process and the relevant systems and the design of controls over the capture and recording of revenue transactions. We have tested the effectiveness of controls on the processes related to revenue recognition relevant to our audit. We performed sample testing on revenue and checked that the revenue recognition criteria are appropriately applied. We have also performed cut-off tests to ensure the Company has complied with proper cut-off procedures and revenue is recognized in the appropriate accounting period. We found the Company's revenue recognition to be consistent with its accounting policy. We are satisfied that the Company's revenue has been appropriately recognized and in the relevant
	customers.	accounting period.



S.N.	Key Audit Matter	Auditor's Response
2.	Valuation of inventories	How our audit addressed the key audit matter:
	We refer to Note 6 and 1.7.I to the standalone financial statements. As at March 31, 2023, the total carrying amount of inventories was Rs. 1,245.72 Lakhs. The assessment of impairment of inventories involves significant estimation uncertainty, subjective assumptions and the application of significant judgment. Reviews are made periodically by management on inventories for obsolescence and decline in net realizable value below cost. Allowances are recorded against the inventories for any such declines based on historical obsolescence and slow-moving history. Key factors considered include the nature of the stock, its ageing and turnover rate.	We have analyzed the ageing of the inventories, reviewed the historical trend on whether there were significant inventories written off or reversal of the allowances for inventory obsolescence. We conducted a detailed discussion with the key management and considered their views on the adequacy of allowances for inventory obsolescence considering the current economic environment. We have also reviewed the subsequent selling prices in the ordinary course of business and compared against the carrying amounts of the inventories on a sample basis at the reporting date. We found management's assessment of the allowance for inventory obsolescence to be reasonable based on available evidence.

Other Matter

The comparative financial information of the Company for the year ended March 31, 2022 are based on the previously issued financial statements prepared in accordance with the Accounting Standards referred in section 133 of the Companies Act' 2013 audited by the predecessor auditor whose report for the year ended March 31, 2022 dated May 06, 2022 expressed an unmodified opinion on those financial statements.

Other Information

The Company's Board of Directors is responsible for the other information. The other information comprises the information included in the Annual report, but does not include the standalone financial statements and our auditor's report thereon. We have obtained all other information prior to the date of this auditor's report.

Our opinion on the standalone financial statements does not cover the other information and we do not express any form of assurance conclusion thereon.

In connection with our audit of the standalone financial statements, our responsibility is to read the other information and, in doing so, consider whether the other information is materially inconsistent with the standalone financial statements or our knowledge obtained in the audit or otherwise appears to be materially misstated. If, based on the work we have performed, we conclude that there is a material misstatement of this other information; we are required to report that fact. We have nothing to report in this regard.

Responsibilities of Management for the Standalone Financial Statements

The Company's Board of Directors is responsible for the matters stated in Section 134(5) of the Companies Act, 2013 ("the Act") with respect to the preparation of these Standalone Financial Statements that give a true and fair view of the financial position, financial performance including other comprehensive income ,cash flows and statement of changes in equity of the Company in accordance with the accounting principles generally accepted in India, including the Indian Accounting Standards specified under Section 133 of the Act, read with the Companies (Indian Accounting Standards) Rules, 2015 as amended. This responsibility also includes maintenance of adequate accounting records in accordance with the provisions of the Act for safeguarding the assets of the Company and for preventing and detecting frauds and other irregularities; selection and application of appropriate accounting policies; making judgments and estimates that are reasonable and prudent; and design, implementation and maintenance of adequate internal financial controls, that were operating effectively for ensuring the accuracy and completeness of the accounting records, relevant to the preparation and presentation of the Standalone Financial statements that give a true and fair view and are free from material misstatement, whether due to fraud or error.

SUNIL HEALTHCARE LIMITED

In preparing the standalone financial statements, management is responsible for assessing the Company's ability to continue as a going concern, disclosing, as applicable, matters related to going concern and using the going concern basis of accounting unless management either intends to liquidate the Company or to cease operations, or has no realistic alternative but to do so.

The Board of Directors are also responsible for overseeing the Company's financial reporting process.

Auditor's Responsibilities for the Audit of the Standalone Financial Statements

Our objectives are to obtain reasonable assurance about whether the standalone financial statements as a whole are free from material misstatement, whether due to fraud or error, and to issue an auditor's report that includes our opinion. Reasonable assurance is a high level of assurance, but is not a guarantee that an audit conducted in accordance with SAs will always detect a material misstatement when it exists. Misstatements can arise from fraud or error and are considered material if, individually or in the aggregate, they could reasonably be expected to influence the economic decisions of users taken on the basis of these standalone financial statements.

As part of an audit in accordance with SAs, we exercise professional judgment and maintain professional skepticism throughout the audit. We also:

- Identify and assess the risks of material misstatement of the standalone financial statements, whether due to fraud or error,
 design and perform audit procedures responsive to those risks, and obtain audit evidence that is sufficient and appropriate
 to provide a basis for our opinion. The risk of not detecting a material misstatement resulting from fraud is higher than for
 one resulting from error, as fraud may involve collusion, forgery, intentional omissions, misrepresentations, or the override
 of internal control.
- Obtain an understanding of internal control relevant to the audit in order to design audit procedures that are appropriate
 in the circumstances. Under section 143(3)(i) of the Companies Act 2013, we are also responsible for expressing our opinion
 on whether the Company has adequate internal financial controls system in place and the operating effectiveness of such
 controls.
- Evaluate the appropriateness of accounting policies used and the reasonableness of accounting estimates and related disclosures made by management.
- Conclude on the appropriateness of management's use of the going concern basis of accounting and, based on the audit evidence obtained, whether a material uncertainty exists related to events or conditions that may cast significant doubt on the Company's ability to continue as a going concern. If we conclude that a material uncertainty exists, we are required to draw attention in our auditor's report to the related disclosures in the stndalone financial statements or, if such disclosures are inadequate, to modify our opinion. Our conclusions are based on the audit evidence obtained up to the date of our auditor's report. However, future events or conditions may cause the Company to cease to continue as a going concern.
- Evaluate the overall presentation, structure and content of the standalone financial statements, including the disclosures, and whether the standalone financial statements represent the underlying transactions and events in a manner that achieves fair presentation.

Materiality is the magnitude of misstatements in the standalone financial statements that, individually or in aggregate, makes it probable that the economic decisions of a reasonably knowledgeable user of the standalone financial statements may be influenced. We consider

quantitative materiality and qualitative factors in (i) planning the scope of our audit work and in evaluating the results of our work; and (ii) to evaluate the effect of any identified misstatements in the standalone financial statements.

We communicate with those charged with governance regarding, among other matters, the planned scope and timing of the audit and significant audit findings, including any significant deficiencies in internal control that we identify during our audit.

SUNIL HEALTHCARE LIMITED

We also provide those charged with governance with a statement that we have complied with relevant ethical requirements regarding independence, and to communicate with them all relationships and other matters that may reasonably be thought to bear on our independence, and where applicable, related safeguards.

From the matters communicated with those charged with governance, we determine those matters that were of most significance in the audit of the standalone financial statements of the current period and are therefore the key audit matters. We describe these matters in our auditor's report unless law or regulation precludes public disclosure about the matter or when, in extremely rare circumstances, we determine that a matter should not be communicated in our report because the adverse consequences of doing so would reasonably be expected to outweigh the public interest benefits of such communication.

Report on Other Legal and Regulatory Requirements

- 1. As required by the Companies (Auditor's Report) Order, 2016 ("the Order"), issued by the Central Government of India in terms of sub-section (11) of section 143 of the Act, we give in the "Annexure A" a statement on the matters specified in paragraphs 3 and 4 of the Order.
- 2. As required by Section 143(3) of the Act, we report that:
 - (a) We have sought and obtained all the information and explanations which to the best of our knowledge and belief were necessary for the purposes of our audit;
 - (b) In our opinion, proper books of account as required by law have been kept by the Company so far as it appears from our examination of those books:
 - (c) The Balance Sheet, the Statement of Profit and Loss including Other Comprehensive Income, the Statement of Change in Equity and the Statement of Cash Flows dealt with by this Report are in agreement with the books of account;
 - (d) In our opinion, the aforesaid standalone financial statements comply with the Indian Accounting Standards (Ind AS) specified under Section 133 of the Act;
 - (e) On the basis of the written representations received from the directors as on March 31, 2023 taken on record by the Board of Directors, none of the directors is disqualified as on March 31, 2023 from being appointed as a director in terms of Section 164 (2) of the Act;
 - (f) With respect to the adequacy of the internal financial controls with reference to standalone financial statements and the operating effectiveness of such controls, refer to our separate Report in "Annexure B" to this report;
 - (g) With respect to the other matters to be included in the Auditor's Report in accordance with Rule 11 of the Companies (Audit and Auditors) Rules, 2014, as amended in our opinion and to the best of our information and according to the explanations given to us:
 - i. The Company has disclosed the impact of pending litigations on its financial position in its standalone financial statements Refer Note 33 to the standalone financial statements;
 - ii. The Company did not have material foreseeable losses in long-term contracts including derivative contracts;
 - iii. There has been no delay in transferring amounts, required to be transferred, to the Investor Education and Protection Fund by the Company.

iv.

(a) The management has represented that, to the best of it's knowledge and belief, as disclosed in Note 47 to the standalone financial statements, no funds have been advanced or loaned or invested (either from borrowed funds or share premium or any other sources or kind of funds) during the year by the Company to or in any other persons or entities, including foreign entities ("Intermediaries"), with the understanding, whether recorded in writing or otherwise, that the Intermediaries shall, whether, directly or indirectly lend or invest in other persons or entities identified in any manner whatsoever by or on behalf of the Company ("Ultimate Beneficiaries") or provide any guarantee, security or the like on behalf of the Ultimate Beneficiaries.

SUNIL HEALTHCARE LIMITED

- (b) The management has represented, that, to the best of its knowledge and belief, as disclosed in Note 47 to the standalone financial statements, no funds have been received by the Company from any persons or entities, including foreign entities ("Funding Parties") during the year, with the understanding, whether recorded in writing or otherwise, that the Company shall, whether, directly or indirectly, lend or invest in other persons or entities identified in any manner whatsoever by or on behalf of the Funding Party ("Ultimate Beneficiaries") or provide any guarantee, security or the like on behalf of the Ultimate Beneficiaries; and
- (c) Based on such audit procedures, we have considered reasonable and appropriate in the circumstances, nothing has come to our notice that has caused them to believe that the representations under sub-clause (a) and (b) contain any material mis-statement.
- v. The Company has paid/provided for remuneration to its directors in compliance with the relevant provisions of section 197 of the Act.
- vi. The Company has not declared/paid any dividend during the year therefore reporting regarding compliance of section 123 of the Companies Act, 2013 is not applicable.
- vii. Proviso to Rule 3(1) of the Companies (Accounts) Rules, 2014 for maintaining books of account using accounting software which has a feature of recording audit trail (edit log) facility is applicable for the Company with effect from April 1, 2023, and accordingly reporting under Rule 11(g) of the Companies (Audit and Auditors) Rule, 2014 is not applicable for the financial year ended March 31, 2023.

Other Matter

The comparative financial information of the Company for the year ended March 31, 2022 included in these standalone financial statements, are audited by the predecessor auditor whose report dated May 06, 2022 expressed an unmodified opinion on those financial statements.

For Singhi & Co. Chartered Accountants Firm Reg. No. 302049E

Bimal Kumar Sipani Partner Membership No. 088926 UDIN: 23088926BGXBBY9738

Place: Noida (Delhi-NCR) Date: May 29, 2023

Annexure A to Independent Auditor's Report of even date to the members of Sunil Healthcare Limited on the Standalone Financial Statement as of and for the year ended on March 31, 2023 (referred to paragraph 1 of our report on the other legal and regulatory requirements)

SUNIL HEALTHCARE LIMITED

- (i) a (A) The Company has maintained proper records showing full particulars including quantitative details and situation of property, plant and equipment.
 - (B) The Company has maintained proper records showing full particulars of intangible assets.
 - b. The Company has a planned programme of physical verification of its property, plant and equipment by which all property, plant and equipment are verified once in every three years. In accordance with this programme, property, plant and equipment are not physically verified during the current year.
 - C. The title deed of immovable property included in Property, Plant and Equipment and Right of Use Assets are held in the name of the Company.
 - d. On the basis of our examination of records of the Company, the Company has not revalued any of its Property, Plant and Equipment, Right of Use assets) and intangible assets during the year. Therefore, provisions of clause 3(i)(d) of the Order are not applicable to the Company.
 - e. According to the information and explanations given to us, no proceeding has been initiated or is pending against the Company for holding any benami property under the Prohibition of Benami Property Transactions Act, 2016 and the rules made thereunder. Therefore, provisions of clause 3(i)(e) of the order are not applicable to the Company.
- (ii) (a) According to the information and explanations given to us and records examined by us, the inventory has been physically verified by the management during the year and in our opinion, coverage and procedure of such verification by the management is appropriate. No discrepancies of 10% or more in the aggregate for each class of inventory were noticed as compared to the book records.
 - (b) The Company has been sanctioned working capital limit from banks on the basis of security of current assets. There is a difference between books of account of the respective quarters and quarterly returns/ statements filed by the Company with the banks. Refer note no. 48 to the standalone financial statement.
- (iii) a) Based on the books of account examined by us and according to information and explanation given to us, the Company has not granted loans or provided advances in the nature of loans, or stood guarantee, or provided security during the year.
 - b) In our opinion and according to the information and explanations given to us, the Company has not made any investment, granted any loan, advances in nature of loan, not provided any guarantee or given any security during the year.
 - c) Based on the books of account examined by us and according to information and explanation given to us, the Company has not granted any loan during the year for which repayment of principal and payment of interest thereon has not been stipulated.
 - d) Based on the books of account and other relevant records examined by us, there is no amount of principal and interest considered good for recovery were due for payment during the year. In the following cases repayment of principal and payment of interest thereon to the extent accounted for in the books of account and considered doubtful were overdue for more than 90 days.

Particulars	Rs. (in Lakhs)
Aggregated loan/advance in nature of loan to Related Parties	30.32
Aggregated interest on above	9.97
Loan/ Advance in nature of loan to Others	-
Aggregated interest on above	-
Total	40.29
Less: Provision for bad and doubtful balances	40.29
Net Carrying Value	-

e) According to the information and explanations given to us and on the basis of our examination of the records of the Company, there is no loan given falling due during the year, which has been renewed or extended or fresh loans given to settle the overdue of existing loans given to the same parties

f) Following loans given in earlier year and fully provided in the books of account, were repayable on demand or without specifying any terms or period of repayment.

Particulars	All other parties	Promoters	Related Parties
Aggregate amount of loan			
- Repayable on demand (A)	-	-	40.29
- Agreement does not specify any terms or period of payment (B)	-	-	-
Total (A+B)	-	-	40.29
Percentage of loans to the total loans	-	-	100%

There is no outstanding loan in nature of advance at the year end.

- (iv) The Company has not granted any loan or made investment or provided guarantee and security covered under section 185 and 186 of the Companies Act, 2013 during the year. Therefore, the provisions of clause 3(iv) of the Order are not applicable to the Company.
- (v) The Company has not accepted any deposit or amount which are deemed to be deposits covered under sections 73 to 76 of the Companies Act, 2013 and the Companies (Acceptance of Deposits) Rules, 2014 (as amended) during the year. Therefore, provisions of clause 3(v) of the Order are not applicable to the Company.
- (vi) We have broadly reviewed the books of account maintained by the Company pursuant to the rules made by the Central Government for the maintenance of cost records under section 148(1) of the Companies Act, 2013 in respect of the Company's products to which the said rules are applicable and are of the opinion that prima facie, the prescribed records have been made and maintained. We have, however, not made a detailed examination of the said records with a view to determine whether they are accurate or complete.
- (vii) (a) According to the records of the Company, the Company is generally regular in depositing amounts deducted/accrued in the books of account in respect of undisputed statutory dues including Provident Fund, Employee's State Insurance, Income-tax, Sales-tax, Service Tax, Goods and Service Tax, Duty of customs, Duty of excise, Value Added Tax, Cess and other material statutory dues, where applicable, with the appropriate authorities. There were no undisputed outstanding statutory dues as at the yearend for a period of more than six months from the date they became payable.
 - (b) According to the information and explanation given to us and the records of the Company examined by us, there are no statutory dues referred to in sub-clause (a) on account of any dispute except the followings where amount has been quantified:

Name of Statue	Nature of disputed dues	Amount * (Rs. in Lakhs)	Period to which it relates	Forum where dispute is pending
The Employees Provident Fund and Miscellaneous Provisions Act, 1952	Provident Fund	2.72	01.04.2014 to 31.03.2017	Provident Fund Department Delhi.

- (viii) According to the information and explanations given to us, there are no transactions which have not been recorded in the books of account but have been surrendered or disclosed as income in the tax assessments under the Income Tax Act, 1961 during the year.
- (ix)(a) The Company has not defaulted in repayment of loans and in the payment of interest thereon during the year. Therefore, the provisions of clause 3(ix)(a) of the Order are not applicable to the Company.
 - (b) According to the information and explanations given to us, the Company has not been declared wilful defaulter by any bank or financial institution or other lender during the year.
 - (c) Based on the books of account examined by us, term loans were applied for the purpose for which the loans were obtained during the year.

SUNIL HEALTHCARE LIMITED

- (d) According to the information and explanations given to us, and the procedures performed by us, and on an overall examination of the financial statements of the Company, we report that no funds raised on short-term basis during the year have been used for long-term purposes by the Company.
- (e) According to the information and explanations given to us, the Company has not taken any funds from any entity or person on account of or to meet the obligations of its subsidiaries. The Company has no associate or joint venture. Therefore, the provisions of clause 3(ix)(e) of the Order are not applicable to the Company.
- (f) According to the information and explanations given to us, the Company has not raised any loan during the year on pledge of securities held in its subsidiaries. The Company has no associate or joint venture.
- (x) (a) During the year, the Company did not raise any money by way of initial public offer or further public offer (including debt instruments). Therefore, provisions of clause 3(x)(a) of the Order are not applicable to the Company.
 - (b) The Company has not made any preferential allotment or private placement of shares or convertible debentures (fully, partially or optionally convertible) during the year. Therefore, the provisions of clause 3(x)(b) of the Order are not applicable to the Company.
- (xi) (a) Based upon the audit procedures performed and considering the principles of materiality outlined in Standards on Auditing for the purpose of reporting the true and fair view of the financial statements and according to the information and explanations given to us, we have neither come across any instance of fraud by the Company or on the Company noticed or reported during the year nor we have been informed of any such case by the management.during the course of the audit.
 - (b) According to the information and explanation given to us, no report under sub-section (12) of section 143 of the Act has been filed by the auditors in Form ADT-4 as prescribed under rule 13 of the Companies (Audit and Auditors) Rules, 2014 with the Central Government.
 - (c) According to the information and explanation given to us, no whistle blower complaints were received by the Company during the year. Therefore, the provisions of clause 3(xi)(b) of the Order are not applicable to the Company.
- (xii) In our opinion and according to the information and explanations given to us, the Company is not a Nidhi company. Therefore, the provisions of clause 3(xii) of the Order are not applicable to the Company.
- (xiii) According to the information and explanations given by the management and based on our examination of the records of the Company, transactions with the related parties are in compliance with section 177 and 188 of the Companies Act, 2013 where applicable and details for the same have been disclosed in the standalone financial statements as required by the applicable Indian accounting standards.
- (xiv) (a) Based on information and explanations given to us and our audit procedure applied, in our opinion, the Company has an internal audit system commensurate with the size and nature of its business.
 - (b) We have considered the internal audit reports of the Company issued till date for the period under audit.
- (xv) According to the information and explanations given by the management, the Company has not entered into any noncash transactions with directors or persons connected with them as referred to in section 192 of the Companies Act 2013. Therefore, the provisions of clause 3(xv) of the Order is not applicable to the Company.
- (xvi) (a) According to the information and explanations given to us, the Company is not required to be registered under section 45-IA of the Reserve Bank of India Act, 1934. Therefore, the provisions of clause 3(xvi)(a) of the Order are not applicable to the Company.
 - (b) In our opinion, the Company has not conducted any Non-Banking Financial or Housing Finance activities during the year. Therefore, the provisions of clause 3(xvi)(b) of the Order are not applicable to the Company.
 - (c) In our opinion, the Company is not a Core Investment Company (CIC) as defined in the regulations made by the Reserve Bank of India. Therefore, the provisions of clause 3(xvi)(c) of the Order are not applicable to the Company.
 - (d) According to the representations given by the management, there is no CIC as part of the Group.

SUNIL HEALTHCARE LIMITED

- (xvii) The Company has not incurred cash loss in the current financial year and in the immediately preceding financial year. Therefore, the provisions of clause 3(xvii) of the Order are not applicable to the Company.
- (xviii) There has been no resignation of statutory auditor during the year. Therefore, the provisions of clause 3(xviii) of the Order are not applicable to the Company.
- (xix) According to the information and explanations given to us and on the basis of the financial ratios, ageing and expected dates of realization of financial assets and payment of financial liabilities, other information accompanying the standalone financial statements, our knowledge of the Board of Directors and management plans and based on our examination of the evidence supporting the assumptions, nothing has come to our attention, which causes us to believe that any material uncertainty exists as on the date of the audit report that the Company is not capable of meeting its liabilities existing at the date of balance sheet as and when they fall due within a period of one year from the balance sheet date. We, however, state that this is not an assurance as to the future viability of the Company. We further state that our reporting is based on the facts up to the date of the audit report and we neither give any guarantee nor any assurance that all liabilities falling due within a period of one year from the balance sheet date, will get discharged by the Company as and when they fall due.
- (xx) The Company has no unspent amount relating to CSR activity, which is required to be transferred to a fund specified in Schedule VII to the Companies Act 2013. Therefore, the provisions of clause 3(xx) of the Order are not applicable to the Company.

For Singhi & Co. Chartered Accountants Firm Reg. No. 302049E

Bimal Kumar Sipani Partner Membership No. 088926 UDIN: 23088926BGXBBY9738

Place: Noida (Delhi-NCR)
Date: May 29, 2023

SUNIL HEALTHCARE LIMITED

ANNEXURE B to Independent Auditor's Report of even date to the member of Sunil Healthcare Limited on the Standalone Financial Statement as of and for the year ended on March 31, 2023 (refer to in paragraph 2(F) of our report on other legal and regulatory requirements)

We have audited the internal financial controls with reference to standalone financial statements of Sunil Healthcare Limited ('the Company") as of March 31, 2023 in conjunction with our audit of the standalone financial statements of the Company for the year ended on that date.

Management's Responsibility for Internal Financial Controls

The Company's management is responsible for establishing and maintaining internal financial controls based on the internal control over the financial reporting criteria established by the Company considering the essential components of internal control stated in the Guidance Note on Audit of Internal Financial Controls over Financial Reporting issued by the Institute of Chartered Accountants of India. These responsibilities include the design, implementation and maintenance of adequate internal financial controls that were operating effectively for ensuring the orderly and efficient conduct of its business, including adherence to Company's policies, the safeguarding of its assets, the prevention and detection of frauds and errors, the accuracy and completeness of the accounting records, and the timely preparation of reliable financial information, as required under the Companies Act, 2013.

Auditor's Responsibility

Our responsibility is to express an opinion on the Company's internal financial controls with reference to financial statements based on our audit. We conducted our audit in accordance with the Guidance Note on Audit of Internal Financial Controls Over Financial Reporting (the "guidance Note") and the standards on Auditing, issued by ICAI and deemed to be prescribed under section 143(10) of the Companies Act, 2013, to the extent applicable to as audit of internal financial controls, both applicable to an audit of Internal Financial Controls and, both issued by the Institute of Chartered Accountants of India. Those standards and the Guidance Note require that we comply with ethical requirements of and plan and perform the audit to obtain reasonable assurance about whether adequate internal financial controls with reference to financial statements was established and maintained and if such controls operated effectively in all material respects.

Our audit involves performing procedures to obtain audit evidence about the adequacy of the internal financial controls system with reference to financial statements and their operating effectiveness. Our audit of internal financial controls with reference to financial statements included obtaining an understanding of internal financial controls with reference to financial statements, assessing the risk that a material weakness exists, and testing and evaluating the design and operating effectiveness of internal control based on the assessed risk. The procedures selected depend on the auditor's judgement, including the assessment of the risks of material misstatement of the financial statements, whether due to fraud or error.

We believe that the audit evidence we have obtained is sufficient and appropriate to provide a basis for our audit opinion on the Company's internal financial controls system with reference to financial statements.

Meaning of Internal Financial controls with reference to financial statements

A Company's internal financial controls with reference to financial statements is a process designed to provide reasonable assurance regarding the reliability of financial reporting and the preparation of financial statements for external purposes in accordance with generally accepted accounting principles. A company's internal; financial control with reference to financial statements includes those policies and procedures that (1) pertain to the maintenance of records that, in reasonable detail, accurately and fairly reflect the transactions and dispositions of the assets of the company; (2) provide reasonable assurance that transactions are recorded as necessary to permit preparation of financial statements in accordance with generally accepted accounting principles, and that receipts and expenditures of the company are being made only in accordance with authorization of management and directors of the company; and (3) provide reasonable assurance regarding prevention or timely detection of unauthorized acquisition, use, or disposition of the company's assets that could have a material effect on the financial statements.



Inherent Limitations of Internal Financial controls with reference to financial statements

Because of the inherent limitations of Internal Financial controls with reference to financial statements, including the possibility of collusion or improper management override of controls, material misstatements due to error or fraud may occur and not be detected. Also, projections of any evaluation of the internal financial controls with reference to financial statements to future periods are subject to the risk that the internal financial controls with reference to financial statements may become inadequate because of changes in conditions, or that the degree of compliance with the policies or procedures may deteriorate.

Opinion

In our opinion the Company has, in all material respects, an adequate internal financial controls system with reference to standalone financial statements and such internal financial controls with reference to standalone financial statements were operating effectively as at March 31, 2023, based on the internal control over the financial reporting criteria established by the company considering the essential components of internal control stated in the Guidance Note on Audit of Internal Financial Controls over Financial Reporting issued by the Institute of Chartered Accountants of India.

For Singhi & Co. Chartered Accountants Firm Reg. No. 302049E

Bimal Kumar Sipani Partner Membership No. 088926 UDIN: 23088926BGXBBY9738

Place: Noida (Delhi-NCR)
Date: May 29, 2023



Standalone Balance Sheet as at 31st March, 2023

Particulars Assets	Notes	As at	As at
Assets		31st Mar, 2023	31st Mar, 2022
DJC D			
Non-current assets			
Property, Plant and Equipment	2(i)	5,473.07	5,520.87
Capital work-in-progress	2(i)	0.72	175.06
ight of Use Assets Other Intangible assets	2(ii) 2(iii)	1,557.63 12.27	1,458.84 16.79
inancial Assets	2(III)	12.27	10.79
i) Investments	3	0.10	116.28
ii) Other financial assets	4	199.37	99.28
Other non-current assets	5	25.03	113.96
Total Non-Current Assets	-	7,268.19	7,501.08
Current assets			
nventories	6	1,245.72	993.43
Financial Assets			
i) Trade receivables	7	3,550.68	2,199.86
ii) Cash and cash equivalents	8	1.58	3.42
iii) Bank balance other than (ii) above	9	334.93	319.26
iv) Loans	10		30.32
(v) Other financial assets	11 12	54.90	59.48
Current Tax Assets (net) Other current assets	12	151.45	7.10
Total Current Assets	13 _	151.45 5,339.26	104.37 3,717.24
Total Assets	-	12 607 45	11 210 22
otal Assets	-	12,607.45	11,218.32
QUITY AND LIABILITIES			
Equity Equity Share Capital	14	1,025.48	1,025.48
Other Equity	15	5,147.07	4,453.49
Total Equity	15 _	6,172.55	5,478.97
iabilities			
Non-current liabilities			
Financial liabilities			
i) Borrowings	16	901.38	1,082.74
ii) Lease Liabilities		79.25	21.75
Provisions	17	160.46	207.31
Deferred tax liabilities (Net)	18	789.79	680.69
Total Non-Current Liabilities		1,930.88	1,992.49
Current liabilities			
Financial liabilities			
i) Borrowings	19	2,620.04	2,339.52
ia) Lease Liabilities	20	78.23	24.41
ii) Trade payables Tatal Outstanding dues of misro enterprises and 8 small enterprises; and	20	143.35	213.61
Total Outstanding dues of micro enterprises and & small enterprises; and Total Outstanding dues other than micro enterprises and & small enterprises		1,295.09	614.57
iv) Other financial labilities	21	28.99	61.92
Other infancial labilities	22	180.13	359.37
current tax liabilities (Net)	23	48.12	24.75
rovisions	24	110.07	108.71
otal Current Liabilities	2 T .	4,504.02	3,746.86
Total Equity and Liabilities	-	12,607.45	11218.32
		12,007.43	11210.32

As per our report attached of even date

For and on behalf of Board of Directors

For Singhi & Co.

Chartered Accountants

ICAI Firm Registration No. 302049E

Bimal Kumar Sipani

Partner Membership No. 088926

Place: New Delhi Date: 29th May, 2023 **Anil Khaitan**

Chairman Cum Managing Director DIN No. 00759951

Satyendu Pattnaik Company Secretary Mem No.: F7736

Harish Pal Kumar Director DIN No. 01826010

Pawan Rathi Chief Financial Officer



Bimal Kumar Sipani

Place: New Delhi

Date: 29th May, 2023

Membership No. 088926

Partner

SUNIL HEALTHCARE LIMITED

Standalone Statement of Profit & Loss for the period ended 31st March, 2023

(All amounts are in Rupees lakhs, unless otherwise stated)

Harish Pal Kumar

DIN No. 01826010

Chief Financial Officer

Pawan Rathi

Director

Particulars	Notes	For the year ended 31st March, 2023	For the year ended 31st March, 2022
I. INCOME			
I. Revenue from Operations	25	11,182.95	11,637.29
II. Other Income	26	162.92	155.42
III. Total Income (I+II)		11,345.87	11,792.71
IV. EXPENSES			
Cost of Materials Consumed	27	4,984.14	4,290.14
Purchases of Stock in Trade		16.83	39.99
Changes in Inventories of Finished goods and Work-in-progress	28	(327.71)	360.72
Employee Benefits Expense	29	1,477.71	1,418.97
Finance Costs	30	416.75	348.88
Depreciation and Amortization expense	2	701.00	630.57
Other Expenses	31	3,101.29	3,746.33
Total Expenses (IV)		10,370.01	10,835.60
V. Profit/(Loss) before Tax(III-IV)		975.86	957.11
VI. Tax Expenses:			
(1) Current Tax			
For Current Year		167.49	152.39
For earlier year		-	(0.91)
(2) Deferred Tax	18	110.68	127.95
VII. Profit/(Loss) for the year (V-VI)		697.69	677.68
VIII. Other Comprehensive Income			
A. Items that will not be reclassified to profit or loss			
Remeasurement of defined benefit plan		(5.69)	(8.27)
Tax relating to above item		1.58	2.30
B. Items that will be reclassified to profit or loss		_	-
Total Other Comprehensive Income for the year		(4.11)	(5.97)
IX. Total Comprehensive Income for the year (VII+VIII)		693.59	671.71
Earnings per Equity Share (nominal value of share is Rs. 10/-)	32		
Basic & Diluted (in Rs.)		6.80	6.61
Significant Accounting Policies and Other Notes on Standalone Financials Statements.	1.1 - 49		
The accompanying Notes form an integral part of the Standalone Financial Statements.			
As per our report attached of even date	For and on behalf of I	Board of Directors	
For Singhi & Co.			
Chartered Accountants ICAI Firm Registration No. 302049E			

Anil Khaitan

Satyendu Pattnaik Company Secretary Mem No.: F7736

Chairman Cum Managing Director DIN No. 00759951



Standalone Statement of Cash Flows for the year ended 31st March, 2023

(All amounts are in Rupees lakhs, unless otherwise stated)

	Particulars	For the year ended 31st March 2023	For the year ended 31st Mar 2022
A.	Cash Flows From Operating Activities		
	Profit before Tax	975.86	957.11
	Adjustments for:	416.75	240.00
	Finance Costs	416.75	348.88
	Depreciation and Amortization Expenses	701.00	630.57
	Reversal of provision for expected credit loss	(20.78)	(41.93)
	Sundry balances written off	13.44	123.98
	Net (Gain)/Loss on sales of Property ,Plant and Equipment	(8.98)	0.13
	Interest Income	(21.09)	(21.63)
	Gain on fair valuation of mutual fund	(0.40)	(0.94)
	Profit on sale of Mutual Fund measured at fair value	(0.49)	(5.33)
	Bad Debts written off	31.81	345.90
	Provision for Impairment of Investment in Subsidiary	12.91	
	Provision for Impairment of Loan and Interest thereon to Subsidiary	40.30	(25.22)
	Unspent liabilities written back	(24.01)	(26.33)
	Unrealised (gain)/loss foreign currency transactions and translation/FCTR	(64.20)	(34.70)
	Operating profit before working capital changes	2,052.52	2,275.72
	Working Capital adjustments:		
	(Increase)/Decrease in Inventories	(252.29)	132.84
	(Increase)/Decrease in Trade and other Receivables	(1354.12)	334.87
	Increase /(Decrease) in Trade and other payable	403.78	(436.54)
	Cash generation from Operations	849.89	2,306.89
	Refund/(Payment) of Direct Taxes	(137.01)	(117.55)
	Net Cash generated from/ (used in) Operating Activities	712.88	2,189.34
B.	Cash Flows from Investing Activities	(422.00)	(004.04)
	Purchase of Property, Plant and Equipment & Intangible Assets including Capital work-in-progress	(420.08)	(904.01)
	Proceeds from sale of Property, Plant and Equipment	72.31	1.96
	Investment in Mutual Funds	-	(100.00)
	Sale of Mutual Funds	103.76	110.33
	Loan received back from subsidiaries	(115.67)	89.21
	Movement in Term Deposits	(115.67)	453.36
	Interest Received	19.51	14.40
	Net Cash generated from/ (used in) Investing Activities	(340.17)	(334.75)
c.	Cash Flows from Financing Activities		
	Receipts from Non Current Borrowings	370.50	314.00
	Repayment of Non Current Borrowings	(463.68)	(500.77)
	Loan repaid to Director	(157.00)	(363.00)
	Receipts/(Repayment) of Current Borrowings (Net)	328.55	(953.76)
	Payment of lease liability	(52.60)	(22.66)
	Finance Cost Paid	(400.31)	(329.78)
	Net Cash generated from/ (used in) Financing Activities	(374.54)	(1,855.97)
	Net Increase/ (Decrease) in Cash and Cash Equivalents (A+B+C)	(1.84)	(1.39)
	Add: Opening Cash and Cash Equivalents	3.42	4.81
	Closing Cash and Cash Equivalents	1.58	3.42
	Components of Cash & Cash equivalents		
	Cash in hand	1.12	3.01
	Balances with Schedule Banks In Current Accounts	0.46	0.41
	III CUITEIR ACCOUNTS	1.58	3.42
		1.58	3.42
Notes		1.56	3.42

Notes:

- a) The above Statement of Cash Flows has been prepared under the "Indirect Method" as set out in Ind AS -7 "Statement of Cash Flows"
- b) Movement of Liabilities covered under Financing Activities as per Ind AS 7 is given in Note No 44. The accompanying Notes form an integral part of the Standalone Financial Statements.

As per our report attached of even date

For and on behalf of Board of Directors

For Singhi & Co. Chartered Accountants

ICAI Firm Registration No. 302049E

Bimal Kumar Sipani

Partner Membership No. 088926

Place: New Delhi Date: 29th May, 2023 **Anil Khaitan** Chairman Cum Managing Director DIN No. 00759951

Satyendu Pattnaik Company Secretary Mem No.: F7736 **Harish Pal Kumar** Director DIN No. 01826010

Pawan Rathi Chief Financial Officer



Standalone Statement of Changes in Equity for the year ended 31st March 2023

(All amounts are in rupees lakhs, unless otherwise stated)

(a) Equity Share Capital & Reconciliation of number of shares outstanding at the beginning and end of the year:

Particulars	As at 31st March 2023		2023 As at 31st March 2022	
	No. of Shares	Amount	No. of Shares	Amount
Issued, subscribed and fully paid shares				
Balance at the beginning of the year	10,254,750	1,025.48	10,254,750	1,025.48
Changes in equity share capital due to prior period errors	-	-	-	-
Changes in equity share capital during the year	-	-	-	-
Balance at the end of the reporting period	10,254,750	1,025.48	10,254,750	1,025.48

(b) Other Equity

	R	eserves and Sur	olus	Total Other Equity
Particulars	Capital Redemption Reserve (i)	Retained earnings (ii)	Other Comprehensive Income	
			Revaluation Reserve on Leasehold Land (Right of Use Assets) (iii)	
Balance at April 1, 2021	7.50	3,479.65	294.63	3781.78
Profit/(Loss) for the year	-	677.68	-	677.68
Other Comprehensive Income for the year	-	(5.97)	-	(5.97)
Total Comprehensive Income for the year	-	671.71	-	671.71
Balance at March 31, 2022	7.50	4,151.36	294.63	4453.49
Profit/(Loss) for the year	-	697.69	-	697.69
Other Comprehensive Income for the year	-	(4.11)	-	(4.11)
Total Comprehensive Income for the year	-	693.58	-	693.59
Balance at March 31, 2023	7.50	4,844.94	294.63	5147.08

Notes:

- Capital Redemption Reserve: It represents amount transferred upon redemption of Preference Shares and can be utilized in accordance with the provisions of the Companies Act, 2013.
- Retained Earnings: Retained earnings are profits earned by the Company after transfer to general reserve and payment of dividend to shareholders.
- (iii) Revaluation Reserve on Leasehold Land (Right of Use Assets): It respresents gain on revaluation of leasehold land (refer note no. 39 (B) (i). The accompanying Notes are an integral part of the Standalone Financial Statements.

As per our report attached of even date

For and on behalf of Board of Directors

For Singhi & Co.

Chartered Accountants

ICAI Firm Registration No. 302049E

Bimal Kumar Sipani

Membership No. 088926

Satyendu Pattnaik

Chairman Cum Managing Director

Anil Khaitan

DIN No. 00759951

Harish Pal Kumar Director DIN No. 01826010

Place: New Delhi Date: 29th May, 2023 Company Secretary Mem No.: F7736

Pawan Rathi **Chief Financial Officer**

SUNIL HEALTHCARE LIMITED

Notes to Standalone Financial Statements for the year ended 31st March 2023

(All amounts are in Rupees lakhs, unless otherwise stated)

1.1 Reporting Entity

Sunil Healthcare Limited referred as "the Company" is domiciled in India. The registered office of the Company is at 38E/252A, Vijay Tower, Shahpurjat, New Delhi. Equity shares of the Company are listed in India on the BSE Limited and the Calcutta stock exchange.

The Company has manufacturing plant in Alwar (Rajasthan), India . The Company is a manufacturer of Empty Hard Gelatin, HPMC Capsule Shells & Ayurvedic Medicines.

1.2 Significant Accounting Policies

Accounting Policies have been consistently applied except where a newly issued accounting standards is initially adopted or a revision to an existing accounting standard.

1.3 Status of Compliance

The financial statements of the Company have been prepared in accordance with Indian Accounting Standards (Ind AS) prescribed under section 133 of the Companies Act 2013, read with Companies (Indian Accounting Standard) Rules, 2015 as amended time to time.

Accounting Policies have been consistently applied except where a newly issued Ind AS is initially adopted or a revision to an existing accounting standard required a change in the accounting policy hitherto in use.

The Board of Directors approved the financial statements for the year ended March 31, 2023 and authorised for issue on May 29, 2023. However, the shareholders of the Company have the power to amend the Financial Statements after the issue.

1.4 Basis of preparation

The financial statements have been prepared under the historical cost convention on accrual basis except for the followings:

- Non-current borrowings are initially measured at amortized cost.
- Investments other than investment in subsidiaries are measured at fair value at each reporting date.
- Defined benefit plans and Other long-term employee benefits are measured at fair value at each reporting date.
- Revaluation of leasehold land (Right of use assets)

Fair value is the price that would be received to sell an asset or paid to transfer a liability in an orderly transaction between market participants at the measurement date, regardless of whether that price is directly observable or estimated using another valuation technique. In estimating the fair value of an asset or a liability, the Company takes into account the characteristics of the asset or liability, if market participants would take those characteristics into account when pricing the asset or liability at the measurement date. Fair value for measurement and/or disclosure purposes in these financial statements is determined on such a basis, except for leasing transactions that are within the scope of Ind AS 116 – Leases, and measurements that have some similarities to fair value but are not fair value, such as net realisable value in Ind AS 2 – Inventories or value in use in Ind AS 36 – Impairment of Assets.

In addition, for financial reporting purposes, fair value measurements are categorised into Level 1, 2 or 3 based on the degree to which the inputs to the fair value measurements are observable and the significance of the inputs to the fair value measurement in its entirety, which are described as follows:

- Level 1: inputs are quoted prices (unadjusted) in active markets for identical assets or liabilities that the company can access at the measurement date;
- Level 2: inputs other than quoted prices included within Level 1, that are observable for the asset or liability, either directly or indirectly; and
- Level 3: inputs are unobservable inputs for the asset or liability.

1.5 Functional and presentation currency

These financial statements are presented in Indian National Rupee ('INR'), which is the Company's functional currency. All amounts have been rounded to the nearest lakhs, unless otherwise indicated.

1.6 Use of judgements and estimates

The preparation of the Company's standalone financial statements requires management to make judgements, estimates and assumptions that affect the reported amounts of revenues, expenses, assets and liabilities, and the accompanying disclosures, and the disclosure of contingent liabilities. Uncertainty about these assumptions and estimates could result in outcomes that require a material adjustment to the carrying amount of assets or liabilities affected in future periods.

Estimates and underlying assumptions are reviewed on an ongoing basis. Revisions to estimates are recognised prospectively.

SUNIL HEALTHCARE LIMITED

Judgements

Information about the judgements made in applying accounting policies that have the most significant effects on the amounts recognised in the financial statements have been given below:

- assessing the lease term (including anticipated renewals) and the applicable discount rate.
- Classification of financial assets: assessment of business model within which the assets are held and assessment of whether the contractual terms of the financial asset are solely payments of principal and interest on the principal amount outstanding.

Assumptions and estimation uncertainties

Information about assumptions and estimation uncertainties that have a significant risk of resulting in a material adjustment in the financial statements for the every period ended is included below:

- Measurement of defined benefit obligations: key actuarial assumptions;
- Recognition of deferred tax assets: availability of future taxable profit against which carry-forward tax losses can be used;
- Impairment test: key assumptions underlying recoverable amounts;
- Useful life and residual value of Property, Plant and Equipment, Intangible Assets and Right of Use assets;
- Recognition and measurement of provisions and contingencies: key assumptions about the likelihood and magnitude of an outflow of resources
- Assessment of recoverablity of receivables and advances and such assessment requires significant management judgement based on financial position of the counter-parties, market information and other relevant factors.

1.7 Summary of Significant Accounting Policies

The significant accounting policies applied by the Company in the preparation of its financial statements are listed below. Such accounting policies have been applied consistently to all the periods presented in these financial statements, unless otherwise indicated.

A. Current versus non-current classification

The Company presents assets and liabilities in the balance sheet based on current/ non-current classification.

An asset is classified as current when it is:

- Expected to be realised or intended to be sold or consumed in normal operating cycle;
- Held primarily for the purpose of trading;
- Expected to be realised within twelve months after the reporting period, or
- Cash and Cash equivalents unless restricted from being exchanged or used to settle a liability for at least twelve months after the reporting period, or

All other assets are classified as non-current.

A liability is classified as current when:

- Expected to be settled in normal operating cycle;
- Held primarily for the purpose of trading;
- Expected to be settled within twelve months after the reporting period, or
- -there is no unconditional right to defer the settlement of the liability for at least twelve months after the reporting period.

The Company classifies all other liabilities as non-current.

Deferred tax assets and liabilities are classified as non-current assets and non-current liabilities respectively.

The operating cycle is the time between the acquisition of assets for processing and their realisation in cash and cash equivalents. The Company has identified twelve months as its operating cycle.

B Property, Plant and Equipment (PPE)

Recognition and Measurement

Property, plant and equipment are stated at cost of acquisition or construction less accumulated depreciation and impairment, if any. For this purpose, cost includes deemed cost which represents the carrying value of property, plant and equipment recognised as at 1st April, 2015 measured as per the previous Generally Accepted Accounting Principles (GAAP). Cost includes all direct costs and expenditures incurred to bring the asset to its working condition and location for its intended use. Borrowing costs incurred during the period of construction is capitalised as part of cost of qualifying asset.

An item of property, plant and equipment is recognised as an asset if it is probable that future economic benefits associated with the item will flow to the Company and its cost can be measured reliably. This recognition principle is applied to costs incurred initially to acquire an item of property, plant and equipment and also to costs incurred subsequently to add to, replace part of. All other repair and maintenance costs, including regular servicing, are recognised in the statement of profit and loss as incurred. When a replacement occurs, the carrying value of the replaced part is derecognised. Where an item of property, plant and equipment comprises major components having different useful lives, these components are accounted for as separate items.

SUNIL HEALTHCARE LIMITED

Depreciation

Depreciation on all assets commences from the dates the assets are available for their intended use and are spread over their estimated useful economic lives. The estimated useful lives of assets and residual values are regularly reviewed and, when necessary, are revised.

Depreciation is provided on straight line method using the rates arrived at on the basis of estimated useful lives given in Schedule II of the Companies Act, 2013. Estimated useful life (years)

Plant and Machinery

Capsule Manufacturing Machines - 40 Years (single shift)
Capsule Printing Machines - 40 Years (single shift)

Electrical Installation

33KV Transformer - 40 Years (single shift)

Capital work-in-progress

Capital work-in-progress comprises of assets in the course of construction for production or/and supply of goods or services or administrative purposes, are carried at cost, less any recognised impairment loss. At the point when an asset is operating at management's intended use, the cost of construction is transferred to the appropriate category of property, plant and equipment. Costs associated with the commissioning of an asset are capitalised where the asset is available for use and commissioning has been completed.

De-recognisation

An item of property, plant and equipment is de-recognised upon disposal or when no future economic benefits are expected to arise from the continued use of the asset. Any gain or loss arising on the disposal or retirement of an item of property, plant and equipment is determined as the difference between net disposal proceeds and the carrying amount of the asset and is recognised in the Statement of Profit & Loss.

C Intangible assets

Intangible Assets (Other than Goodwill) acquired separately are stated at cost less accumulated amortization and impairment loss, if any. Cost includes deemed cost w.r.t assets acquired prior to April 1, 2015 which represents the carrying value of property, plant and equipment as at April 1, 2017 measured as per the previous Generally Accepted Accounting Principles (GAAP). Intangible assets are amortized on straight line method basis over the estimated useful life. Estimated useful life of the Software is considered as 6 years and Patent is considered as 10 years.

Amortisation methods, useful lives and residual values are reviewed at each financial year end and changes, if any, are accounted for prospectively.

An intangible asset is de-recognised on disposal, or when no future economic benefits are expected from use or disposal. Gains or losses arising from derecognition of an intangible asset, measured as the difference between the net disposal proceeds and the carrying amount of the asset are recognised in the Statement of Profit & Loss when the asset is derecognised.

D Impairment of non-financial assets

At each reporting date, the Company reviews the carrying amounts of its non-financial assets (other than inventories and deferred tax assets) to determine whether there is any indication on impairment. If any such indication exists, then the recoverable amount of assets is estimated.

For impairment testing, assets are grouped together into the smallest group of assets that generates cash inflows from continuing use that are largely independent of the cash inflows of other assets or Cash Generating Unit (CGUs).

The recoverable amount of an asset or CGU is the greater of its value in use and its fair value less costs to sell. Value in use is based on the estimated future cash flows, discounted to their present value using a pre-tax discount rate that reflects current market assessments of the time value of money and the risks specific to the asset or CGU. An impairment loss is recognised if the carrying amount of an asset or CGU exceeds its recoverable amount.

Impairment loss in respect of assets other than goodwill is reversed only to the extent that the assets carrying amount does not exceed the carrying amount that would have been determined, net of depreciation or amortisation, if no impairment loss had been recognised in prior years. A reversal of impairment loss is recognised immediately in the Statement of Profit & Loss.

E Borrowing Cost

Borrowing costs directly attributable to the acquisition, construction of qualifying assets are capitalised as part of the cost of such assets upto the assets are substantially ready for their intended use.

The loan origination costs directly attributable to the acquisition of borrowings (e.g. loan processing fee, upfront fee) are amortised on the basis of the Effective Interest Rate (EIR) method over the term of the loan.

All other borrowing costs are recognised in the statement of profit and loss in the period in which they are incurred.

Borrowing costs includes unwinding charges of redeemable preference shares.

SUNIL HEALTHCARE LIMITED

F Foreign currency transactions

Transactions in foreign currencies are recorded by the Company at their respective functional currency at the exchange rates prevailing at the date of the transaction first qualifies for recognition. Monetary assets and liabilities denominated in foreign currency are translated to the functional currency at the exchange rates prevailing at the reporting date

Exchange differences arising on settlement or translation of monetary items are recognised in the Statement of Profit & Loss with the exception of the following:

- exchange differences on foreign currency borrowings included in the borrowing cost when they are regarded as an adjustment to interest costs on those foreign currency borrowings;

Non-monetary items that are measured at historical cost in a foreign currency are translated using the exchange rates at the date of initial transactions. Non-monetary items measure at fair value in a foreign currency are translated using the exchange rates at the date when the fair value is determined.

G Employee benefits

Short term employee benefits

Short-term employee benefits are expensed in the year in which the related services are provided. A liability is recognised for the amount expected to be paid if the Company has a present legal or constructive obligation to pay this amount as a result of past service provided by the employee and the obligation can be estimated reliably.

Defined contribution plans

Employee benefits in the form of Provident Fund (with Government Authorities) is defined as contribution plan and charged as expenses during the period in which the employees perform the services.

Defined benefit plans

For defined benefit plans, the cost of providing benefits is determined using the projected unit credit method, with actuarial valuations being carried out at the end of each annual reporting period. The present value of the defined benefit obligation is determined by discounting the estimated future cash outflows using market yields available on government bonds.

The effect of the remeasurement changes (comprising actuarial gains and losses) to the asset ceiling (if applicable) and the return on plan assets (excluding interest), is reflected in the balance sheet with a charge or credit recognised in other comprehensive income in the period in which they occur.

Remeasurement gains and losses arising from experience adjustments and changes in actuarial assumptions are recognised in the period in which they occur, directly in OCI and such re-measurement gain / loss are not reclassified to the Statement of Profit and Loss in the subsequent periods. They are included in retained earnings in the statement of changes in equity. Remeasurement recognised in other comprehensive income is reflected immediately in other equity and will not be reclassified to the Statement of Profit & Loss. Past service cost is recognised in the Statement of Profit & Loss in the period of a plan amendment. Net interest is calculated by applying the discount rate at the beginning of the period to the net defined benefit liability or asset. Defined benefit costs are categorised as follows:

- service cost (including current service cost, past service cost, as well as gains and losses on curtailments and settlements);
- net interest expense or income; and
- remeasurement

The Company presents the first two components of defined benefit costs in the statement of profit and loss in the line item employee benefits expense.

The retirement benefit obligation recognised in the Balance sheet represents the actual deficit or surplus in the Company's defined benefit plans. Any surplus resulting from this calculation is limited to the present value of any economic benefits available in the form of refunds from the plans or reductions in future contributions to the plans.

Other long-term employee benefits

The Company has long term employment benefit plans i.e. accumulated leave. Accumulated leave is encashed to eligible employees at the time of retirement. The liability for accumulated leave, which is a defined benefit scheme, is provided based on actuarial valuation as at the Balance Sheet date, based on Projected Unit Credit Method, carried out by an independent actuary.

H Revenue Recognition Revenue from sales of goods

The Company recognizes revenue when it satisfies a performance obligation in accordance with the provisions of contract with the customer. Revenue towards satisfaction of a performance obligation is measured at the amount of transaction price allocated to that performance obligation. This is achieved when control of the product has been transferred to the customer, which is generally determined when title, ownership, risk of obsolescence and loss pass to the customer and the Company has the present right to payment, all of which occurs at a point in time upon shipment or delivery of the product. The Company considers shipping and handling activities as costs to fulfill the promise to transfer the related products and the customer payments for shipping and handling costs are recorded as a component of revenue component of revenue.

SUNIL HEALTHCARE LIMITED

The majority of the Company's contracts related to product sales include only one performance obligation, which is to deliver products to customers based on orders received.

Revenue from the sale of goods is measured at the transaction price. Transaction price represents net value of goods and services provided to customers after deducting for certain incentives including, but not limited to discounts, volume rebates, incentive programs etc. For incentives offered to customers, the Company makes estimates related to customer performance and sales volume to determine the total amounts earned and to be recorded as deductions. The estimate is made in such a manner, which ensures that it is highly probable that a significant reversal in the amount of cumulative revenue recognised will not occur. The actual amounts may differ from these estimates and are accounted for prospectively. No element of significant financing is deemed present as the sales are made with a credit term, which is consistent with market practice.

Interest income

Interest income from a financial asset is recognised when it is probable that the economic benefits will flow to the Company and the amount of income can be measured reliably. Interest income is accrued on a time proprtionate basis, by reference to the principal outstanding and at the effective interest rate applicable, which is the rate that exactly discounts estimated future cash receipts through the expected life of the financial asset to that asset's net carrying amount on initial recognition.

Dividends

Dividend income is recognised when the company's right to receive dividend is established.

Goods and service tax (GST) on above, whenever applicable, is not received by the Company on its own account. Rather, it is tax collected on value added to the goods and services by the Company on behalf of the government. Accordingly, it is excluded from revenue.

I Inventories

Inventories are valued at lower of cost and net realisable value. Cost of manufactured finished goods and work in progress is determined by taking cost of material consumed, labour and related overheads. Cost of raw materials and packing materials, stock in trade and stores & spares are computed on weighted average basis. Purchases cost of raw materials and packing materials, stock in trade and stores & spares are net of input tax credits, rebates and discounts. Net realisable value is the estimated selling price in the ordinary course of business, less estimated costs of completion and to make the sale. However, materials and other items held for use in the production of finished goods are not written down below cost if the finished products in which they will be incorporated are expected to be sold at or above cost. Provision for cost of obsolescence and other anticipated losses, wherever considered necessary, are recognised in the books of account.

J Provisions, Contingent Liabilities and Contingent Assets

Based on the best estimate provisions are recognized when there is a present obligation (legal or constructive) as a result of a past event and it is probable ("more likely than not") that it is required to settle the obligation, and a reliable estimate can be made of the amount of the obligation at reporting date.

A contingent liability is a possible obligation that arises from a past event, with the resolution of the contingency dependent on uncertain future events, or a present obligation where no outflow is probable. Major contingent liabilities are disclosed in the financial statements unless the possibility of an outflow of economic resources is remote.

Contingent assets are not recognized in the financial statements but disclosed, where an inflow of economic benefit is probable.

K Measurement of fair value

a) Financial instruments

The estimated fair value of the Company's financial instruments is based on market prices and valuation techniques. Valuations are made with the objective to include relevant factors that market participants would consider in setting a price, and to apply accepted economic and financial methodologies for the pricing of financial instruments. References for less active markets are carefully reviewed to establish relevant and comparable data.

b) Marketable and non-marketable equity securities

Fair value for quoted securities is based on quoted market prices as of the reporting date. Fair value for unquoted securities is calculated based on commonly accepted valuation techniques utilizing significant unobservable data. If fair value cannot be measured reliably unlisted shares are recognized at cost.

c) Leasehold land

Fair valuation of leasehold land at revaluation date is estimated by the independent valuer in accordance with measurement principles as prescribed in Indian Accounting Standards (IND AS).

L Financial instruments

Financial Assets

Initial recognition and measurement

Financial assets (except trade receivables) are measured initially at fair value adjusted for transaction costs, except for those carried at fair value through profit or loss which are measured initially at fair value. However, trade receivables that do not contain a significant financing component are measured at transaction price.

SUNIL HEALTHCARE LIMITED

Classifications and Subsequent measurement

The Company classifies its financial assets as subsequently measured at either amortised cost or fair value depending on the Company's business model for managing the financial assets and the contractual cash flow characteristics of the financial assets.

Financial assets at amortised cost

A financial asset is measured at amortised cost only if both of the following conditions are met:

- it is held within a business model whose objective is to hold assets in order to collect contractual cash flows.
- the contractual terms of the financial assets represent contractual cash flows that are solely payments of principal and interest.

After initial measurement, such financial assets are subsequently measured at amortised cost using the Effective Interest Rate ('EIR') method. Amortised cost is calculated by taking into account any discount or premium on acquisition and fees or costs that are an integral part of the EIR. The EIR amortisation is included as finance income in the Statement of Profit & Loss. The losses arising from impairment are recognised in the Statement of Profit & Loss.

Financial assets at fair value through Other Comprehensive Income (FVOCI)

Financial assets with contractual cash flow characteristics that are solely payments of principal and interest and held in a business model whose objective is achieved by both collecting contractual cash flows and selling financial assets are classified to be measured at FVOCI.

Financial assets at fair value through Profit & Loss (FVTPL)

Financial assets, which does not meet the criteria for categorization as at amortized cost or as FVOCI, are classified as at FVTPL.

In addition, the Company may elect to classify a Financial assets, which otherwise meets amortized cost or FVTPL criteria, as at FVOCI. However, such election is allowed only if doing so reduces or eliminates a measurement or recognition inconsistency (referred to as 'accounting mismatch').

Financial assets included within the FVTPL category are measured at fair value with all changes recognized in the Statement of Profit & Loss

Equity Instruments

All equity instruments in scope of Ind AS 109 are measured at fair value. On initial recognition an equity investment that is not held for trading, the Company may irrevocably elect to present subsequent changes in fair value in OCI. This election is made on an investment-by-investment basis.

All other Financial Instruments are classified as measured at FVTPL except investment in equity instruments of subsidiaries which are carried at cost less provision for impairment, if any.

Derecognition of financial assets

A financial asset (or, where applicable, a part of a financial asset or part of a Company of similar financial assets) is primarily derecognised (i.e. removed from the company's balance sheet) when:

- The rights to receive cash flows from the asset have expired, or
- The company has transferred its rights to receive cash flows from the asset or has assumed an obligation to pay the received cash flows in full without material delay to a third party under a 'pass-through' arrangement; and either (a) the company has transferred substantially all the risks and rewards of the asset, or (b) the company has neither transferred nor retained substantially all the risks and rewards of the asset, but has transferred control of the asset

When the company has transferred its rights to receive cash flows from an asset or has entered into a pass-through arrangement, it evaluates if and to what extent it has retained the risks and rewards of ownership. When it has neither transferred nor retained substantially all of the risks and rewards of the asset, nor transferred control of the asset, the company continues to recognize the transferred asset to the extent of the company's continuing involvement. In that case, the company also recognizes an associated liability. The transferred asset and the associated liability are measured on a basis that reflects the rights and obligations that the company has retained.

Continuing involvement that takes the form of a guarantee over the transferred asset is measured at the lower of the original carrying amount of the asset and the maximum amount of consideration that the company could be required to repay.

On derecognition of a financial asset, the difference between the carrying amount of the asset (or the carrying amount allocated to the portion of the asset derecognised) and the sum of (i) the consideration received (including any new asset obtained less any new liability assumed) and (ii) any cumulative gain or loss that had been recognised in OCI is recognised in the Statement of Profit & Loss.

Impairment of financial assets

The Company assesses on a forward looking basis the expected credit losses associated with its assets carried at amortised cost and FVOCI debt instruments. The impairment methodology applied depends on whether there has been a significant increase in credit risk.

SUNIL HEALTHCARE LIMITED

With regard to trade receivable, the Company applies the simplified approach as permitted by Ind AS 109, Financial Instruments, which requires expected lifetime losses to be recognised from the initial recognition of the trade receivables.

Financial liabilities

Initial recognition and measurement

Financial liabilities are classified, at initial recognition, as financial liabilities at fair value through profit or loss, amortised cost, as appropriate.

All financial liabilities are recognised initially at fair value and, in the case of amortised cost, net of directly attributable transaction costs.

Classifications and subsequent measurement

The measurement of financial liabilities depends on their classification, as described below:

Financial Liabilities measured at amortised cost

After initial recognition, interest-bearing loans and borrowings are subsequently measured at amortised cost using the EIR method. Gains and losses are recognised in profit or loss when the liabilities are derecognised as well as through the EIR amortisation process.

Amortised cost is calculated by taking into account any discount or premium on acquisition and fees or costs that are an integral part of the EIR. The EIR amortisation is included as finance costs in the statement of profit and loss.

Financial liabilities at fair value through profit or loss

Financial liabilities at fair value through profit or loss include financial liabilities designated upon initial recognition as at fair value through Statement of Profit or Loss.

Gains or losses on liabilities held for trading are recognised in the Statement of Profit & Loss.

Financial liabilities designated upon initial recognition at fair value through profit or loss are designated as such at the initial date of recognition, and only if the criteria in Ind AS 109 are satisfied. For liabilities designated as FVTPL, fair value gains! losses attributable to changes in own credit risk are recognized in OCI. These gains! loss are not subsequently transferred to P&L. However, the Company may transfer the cumulative gain or loss within equity. All other changes in fair value of such liability are recognised in the statement of profit or loss.

Derecognition of financial liabilities

The company derecognises a financial liability when its contractual obligations are discharged or cancelled, or expired.

M Income tax

Income tax expense comprises current and deferred tax. It is recognised in profit or loss except to the extent that it relates to items recognised directly in equity or in Other Comprehensive Income.

Current tax

Current tax comprises the expected tax payable or receivable on the taxable income or loss for the year and any adjustment to the tax payable or receivable in respect of previous years. It is measured using tax rates enacted enacted at the reporting date. Current tax assets and liabilities are offset only if, the Company:

- a) Has a legally enforceable right to set off the recognised amounts; and
- b) Intends either to settle on a net basis, or to realise the asset and settle the liability simultaneously.

SUNIL HEALTHCARE LIMITED

Deferred tax

Deferred tax is recognised on differences between the carrying amounts of assets and liabilities in the Balance Sheet and the corresponding tax bases used in the computation of taxable profit. Deferred tax liabilities are generally recognised for all taxable temporary differences. Deferred tax assets are generally recognised for all deductible temporary differences to the extent that it is probable that taxable profits will be available against which those deductible temporary differences can be utilised. Such assets and liabilities are not recognised if the temporary difference arises from initial recognition of goodwill or from the initial recognition (other than in a business combination) of other assets and liabilities in a transaction that affects neither the taxable profit nor the accounting profit.

The carrying amount of deferred tax assets is reviewed at each balance sheet date and reduced to the extent that it is no longer probable that sufficient taxable profits will be available to allow all or part of the asset to be recovered.

Deferred tax assets and liabilities are measured at the tax rates that are expected to apply in the period in which the liability is settled or the asset realised, based on tax rates (and tax laws) that have been enacted or substantively enacted by the Balance Sheet date.

Minimum Alternative Tax (MAT) is recognized as an asset only when and to the extent there is convincing evidence that the Company will pay normal income tax during the specified period. In the year in which the MAT credit becomes eligible to be recognized as an asset, the said asset is created by way of credit to the statement of profit and loss and included in deferred tax assets. The Company reviews the same at each balance sheet date and writes down the carrying amount of MAT entitlement to the extent there is no longer convincing evidence to the effect that Company will pay normal income tax during the specified period.

N Leases

The determination of whether an arrangement is (or contains) a lease is based on the substance of the arrangement at the inception of the lease. The arrangement is (or contains) a lease if fulfillment of the arrangement is dependent on the use of a specific asset or assets and the arrangement conveys a right to use the asset or assets, even if that right is not explicitly specified in an arrangement.

Company as a lessor

Leases in which the Company does not transfer substantially all the risks and rewards of ownership of an asset are classified as operating leases. Rental income from operating leases is recognised on a straight-line basis over the term of the relevant lease. Initial direct costs incurred in negotiating and arranging an operating lease are added to the carrying amount of the leased asset and recognised over the lease term on the same basis as rental income. Contingent rents are recognised as revenue in the period in which they are earned. LeasesareclassifiedasfinanceleaseswhensubstantiallyalloftherisksandrewardsofownershiparetransferredfromtheCompanytothelessee. Amounts due from lessees under financeleases are recorded as receivables at the Company's net investment in the leases. Finance lease income is allocated to accounting periods so as to reflect a constant periodic rate of return on the net investment outstanding in respect of the lease.

Company as a lessee

The Company assesses whether a contract is or contains a lease, at inception of the contract. The Company recognises a right-of-use asset and a corresponding lease liability with respect to all lease arrangements in which it is the lessee, except for short-term leases (defined as leases with a lease term of 12 months or less) and leases of low value assets. For these leases, the Company recognises the lease payments as an operating expense on a straight-line basis over the lease term, unless another systematic basis is more representative of the time pattern in which economic benefits from the leased assets are consumed. Contingent and variable rentals are recognised as expense in the periods in which they are incurred.

Lease Liability

The lease payments that are not paid at the commencement date, are discounted using the interest rate implicit in the lease. If that rate cannot be readily determined, which is generally the case for leases in the Company, the lessee's incremental borrowing rate is used, being the rate that the individual lessee would have to pay to borrow the funds necessary to obtain an asset of similar value as that of right-of-use asset in a similar economic environment with similar terms, security and conditions.

Lease payments included in the measurement of the lease liability comprise:

- Fixed lease payments (including in-substance fixed payments) payable during the lease term and under reasonably certain extension options, less any lease incentives;
- · Variable lease payments that depend on an index or rate, initially measured using the index or rate at the commencement date;
- The amount expected to be payable by the lessee under residual value guarantees;
- The exercise price of purchase options, if the lessee is reasonably certain to exercise the options; and
- · Payments of penalties for terminating the lease, if the lease term reflects the exercise of an option to terminate the lease.

The lease liability is presented as a separate line in the Balance Sheet.

The lease liability is subsequently measured by increasing the carrying amount to reflect interest on the lease liability (using the effective interest method) and by reducing the carrying amount to reflect the lease payments made.

The Company remeasures the lease liability (and makes a corresponding adjustment to the related right-of-use asset) whenever:

- The lease term has changed or there is a change in the assessment of exercise of a purchase option, in which case the lease liability is remeasured by discounting the revised lease payments using a revised discount rate.
- A lease contract is modified and the lease modification is not accounted for as a separate lease, in which case the lease liability is remeasured by discounting the revised lease payments using a revised discount rate.

SUNIL HEALTHCARE LIMITED

Right of Use (ROU) Assets

The ROU assets comprise the initial measurement of the corresponding lease liability, lease payments made at or before the commencement day and any initial direct costs. They are subsequently measured at cost less accumulated depreciation and impairment losses. Whenever the company incurs an obligation for costs to dismantle and remove a leased asset, restore the site on which it is located or restore the underlying asset to the condition required by the terms and conditions of the lease, a provision is recognised and measured under Ind AS 37- Provisions, Contingent Liabilities and Contingent Assets. The costs are included in the related right-of-use asset.

ROU assets are depreciated over the shorter period of the lease term or useful life of the underlying asset. If the company is reasonably certain to exercise a purchase option, the right-of-use asset is depreciated over the underlying asset's useful life. The depreciation starts at the commencement date of the lease. Premium on Leasehold land is being amortised over the period of lease tenure. Leasehold land is revalued at interval of every 4 years to reflect current fair value. Refer foot note "Revaluation Reserve on Leasehold Land (Right of Use Assets)" in Statement of change in Equity.

The ROU assets are presented as a separate line in the Balance Sheet and details of assets are given ROU note under "Notes forming part of the Financial Statement"

The Company applies Ind AS 36- Impairment of Assets to determine whether a right-of-use asset is impaired and accounts for any identified impairment loss as per its accounting policy on 'property, plant and equipment'.

As a practical expedient, Ind AS 116 permits lessee not to separate non-lease components when bifurcation of the payments is not available between the two components, and instead account for any lease and associated non-lease components as a single arrangement. The Company has used this practical expedient.

Extension and termination options are included in many of the leases. In determining the lease term the management considers all facts and circumstances that create an economic incentive to exercise an extension option, or not exercise a termination option.

O Cash and cash equivalents

Cash and cash equivalents comprise cash at bank and in hand and short-term deposits with an original maturity of three months or less.

P Seament Reporting

Operating segments are reported in a manner consistent with the internal reporting provided to the chief operating decision maker. The board of directors of the Company has been identified as being the chief operating decision maker by the Management of the company.

Q Government Grants

Government grants are recognised at its fair value, where there is a reasonable assurance that such grants will be received and compliance with the conditions attached therewith have been met.

Government grants related to expenditure on property, plant and equipment are credited to the statement of profit and loss over the useful lives of qualifying assets or other systematic basis representative of the pattern of fulfilment of obligations associated with the grant received. Grants received less amounts credited to the statement of profit and loss at the reporting date are included in the balance sheet as deferred income.

R Earning Per Share (EPS)

The Company presents basic and diluted earnings per share ("EPS") data for its equity shares. Basic EPS is calculated by dividing the profit or loss attributable to equity shareholders of the Company by the weighted average number of equity shares outstanding during the period. Diluted EPS is determined by adjusting the profit or loss attributable to equity shareholders and the weighted average number of equity shares outstanding for the effects of all dilutive potential equity shares.

S Standard issued but not yet effective

Ministry of Corporate Affairs ("MCA") notifies new standard or amendments to the existing standards under Companies (Indian Accounting Standards) Rules as issued from time to time. On March 31, 2023, MCA amended the Companies (Indian Accounting Standards) Amendment Rules, 2023, applicable from April 1, 2023, as below:

Ind AS 1 – Material accounting policies - The amendments mainly related to shifting of disclosure of erstwhile "significant accounting policies" in the notes to the financial statements to material accounting policy information requiring companies to reframe their accounting policies to make them more "entity specific. This amendment aligns with the "material" concept already required under International Financial Reporting Standards (IFRS). The Company does not expect this amendment to have any significant impact in its financial statement.

Ind AS 8 – Definition of accounting estimates - The amendments specify definition of 'change in accounting estimate' replaced with the definition of 'accounting estimates'. The Company does not expect this amendment to have any significant impact in its financial statement.

Ind AS 12 – Income taxes – Annual Improvements to Ind AS (2021) - The amendment clarifies that in cases of transactions where equal amounts of assets and liabilities are recognised on initial recognition, the initial recognition exemption does not apply. Also, If a company has not yet recognised deferred tax asset and deferred tax liability on right-of-use assets and lease liabilities or has recognised deferred tax asset or deferred tax liability on net basis, that company shall have to recognise deferred tax assets and deferred tax liabilities on gross basis based on the carrying amount of right-of-use assets and lease liabilities existing at the beginning of 1 April 2022. The Company does not expect this amendment to have any significant impact in its financial statement.

Notes to Standalone Financial Statements for the year ended 31st March 2023

(All amounts are in Rupees lakhs, unless otherwise stated)

2 (i) Property, Plant and Equipment

Particulars	Buildings	Plant and Equipment	Electric Installations	Furniture and Fixtures	Office Equipments	Art Work	Vehicles	Total	Capital work - in - Progress
Gross Block									
As at 31st March 2021	556.95	6,328.58	343.77	346.06	41.18	-	481.43	8,097.97	0.69
Transfer to Right of Use Assets	-	-	-	-	-	-	-	-	-
Additions	58.28	461.95	51.74	47.80	10.96	5.04	12.79	648.56	786.04
Deductions/ Adjustments	-	1.57	-	0.67	7.08	-		9.32	611.67
As at 31st March 2022	615.23	6,788.96	395.51	393.19	45.06	5.04	494.22	8,737.21	175.06
Transfer to Right of Use Assets	-	-	-	-	-		-	-	-
Additions	98.75	307.28	17.70	58.93	3.50	-	161.24	647.40	249.39
Deductions/ Adjustments	2.17	8.21	-	-	0.27	-	249.40	260.05	423.73
As at 31st March 2023	711.81	7,088.03	413.21	452.12	48.29	5.04	406.06	9,124.56	0.72
Accumulated Depreciation									
As at 31st March 2021	114.57	1,898.67	141.33	166.91	30.14	-	269.26	2,620.88	-
Transfer to Right of Use Assets	-	-	-	-	-	-	-	-	-
Additions	23.27	450.67	33.86	35.09	4.38	-	54.46	601.73	-
Deductions/ Adjustments	-	(0.83)	-	0.64	6.46	-	-	6.27	-
As at 31st March 2022	137.84	2,350.17	175.19	201.36	28.06	-	323.72	3,216.35	-
Transfer to Right of Use Assets								-	
Additions	27.24	465.91	38.05	34.93	4.24	-	60.98	631.35	-
Deductions/ Adjustments	0.40	(0.52)		-	0.15	-	196.17	196.20	-
As at 31st March 2023	164.68	2,816.60	213.24	236.29	32.15	-	188.53	3,651.50	-
Net block									
As at 31st March 2022	477.39	4,438.79	220.32	191.83	17.00	5.04	170.50	5,520.87	175.06
As at 31st March 2023	547.13	4,271.43	199.97	215.83	16.14	5.04	217.53	5,473.07	0.72

⁽i) Assets pledged and Hypothecated against borrowings: (Refer note no.19 and 16)

⁽ii) Vehicle Includes Rs. 127.02 lakhs (31st March 2022- Rs. 130.85 Lakhs) carrying amount are hypothecated against the finance scheme from banks.

⁽iii) For Capital work in progress aging refer note no 47.

⁽iii) There was no time overrun and/or cost overrun for the projects as at March 31, 2023 and March 31, 2022.



2 (ii) Right of Use Assets

Particulars	Leasehold Land	Buildings	Total
Gross Block			
As at 31st March 2021	1,414.64	72.44	1,487.08
Recognised as on 01st April 2020	-	-	-
Deductions/ Adjustments		-	-
As at 31st March 2022	1,414.64	72.44	1,487.08
Recognised as on 01st April 2022	-	163.91	163.91
Transfer from PPE	-		-
Deductions/ Adjustments			-
As at 31st March 2023	1,414.64	236.35	1,650.99
Accumulated Depreciation			-
As at 31st March 2021	0.04	4.04	4.08
Additions	0.01	24.15	24.16
Deductions/ Adjustments	-	-	-
As at 31st March 2022	0.05	28.19	28.24
Transfer from PPE	-		-
Additions	-	65.13	65.13
Deductions/ Adjustments	-		-
As at 31st March 2023	0.05	93.31	93.36
Net block			-
As at 31st March 2022	1,414.59	44.25	1,458.84
As at 31st March 2023	1,414.59	143.04	1,557.63

2 (iii) Intangible Assets

Particulars	Software	Patent	Total
Gross Block			
As at 31st March 2021	30.54	20.43	50.97
Additions	1.40	-	1.40
Deductions/ Adjustments	-	-	-
As at 31st March 2022	31.94	20.43	52.37
Additions	-	-	-
Deductions/ Adjustments	-	-	-
As at 31st March 2023	31.94	20.43	52.37
Accumulated Depreciation			
As at 31st March 2021	22.30	8.59	30.89
Additions	2.65	2.04	4.69
Deductions/ Adjustments	-	-	-
As at 31st March 2022	24.95	10.63	35.58
Additions	2.48	2.04	4.52
Deductions/ Adjustments	-	-	-
As at 31st March 2023	27.43	12.67	40.10
Net block			
As at 31st March 2022	6.99	9.80	16.79
As at 31st March 2023	4.51	7.76	12.27

Note

(i) Patent is pending for registration with respective department.



Notes to Standalone Financial Statements for the year ended 31st March 2023

(All amounts are in Rupees lakhs, unless otherwise stated)

b. As taken, Valued and Certified by the Management

		As at 31st Mar 2023	As at 31st March 2022
3	Investments		
A.	Investment in Equity Instruments (Unquoted, fully paid up)measured at cost		
	(i) Subsidiary Companies		
	2,999 Equity Shares (31st March 2019-2,999 shares) of MXP 1 per each of Sunil Healthcare Mexico SA.De. CV.	0.10	0.10
	2,000 Equity Shares (31st March 2019-2,000 shares) of USD 10 per each of Sunil Healthcare North America LLC	12.91	12.91
	Provision for Impairment of Investment in subsidiary	(12.91)	-
В.	Investment in Mutual Fund (Unquoted) (valued at fair value through profit & loss)		
	4,99,975.01 Units (31st March 2021-Nil units) of Rs. 10 each of SBI Saving Fund (652G)	-	51.43
	2,49,262.15 Units (31st March 2021- Nil Units) of Rs. 10 each of SBI Balance Advantage Fund-Regular Fund	-	25.69
	43,479.57 Units (31st March 2021- Nil Units) of Rs. 57.50 each of SBI Blue Chip Fund-Regular Plan-Growth	-	26.15
		0.10	116.28
	a. Aggregate amount of investments are given below:		
	Aggregate book value of unquoted investments	13.01	13.01
	Aggregate book value of quoted investments	-	103.27
	A support of the second of the	(40.04)	
	Aggregate amount of impairment in value of investments	(12.91)	-
4	Other Non-Current Financial Assets	(12.91)	-
4	_	(12.91)	-
4	Other Non-Current Financial Assets	99.37	99.28
4	Other Non-Current Financial Assets (Unsecured, Considered Good Unless Stated Otherwise)		- 99.28 -
4	Other Non-Current Financial Assets (Unsecured, Considered Good Unless Stated Otherwise) Security Deposits Term Deposits with remaining maturity of more than 12	99.37	99.28 - 99.28
4	Other Non-Current Financial Assets (Unsecured, Considered Good Unless Stated Otherwise) Security Deposits Term Deposits with remaining maturity of more than 12	99.37 100.00	-
	Other Non-Current Financial Assets (Unsecured, Considered Good Unless Stated Otherwise) Security Deposits Term Deposits with remaining maturity of more than 12 months Pledged against Guarantee / Margin money	99.37 100.00	-
	Other Non-Current Financial Assets (Unsecured, Considered Good Unless Stated Otherwise) Security Deposits Term Deposits with remaining maturity of more than 12 months Pledged against Guarantee / Margin money Other Non-Current Assets	99.37 100.00 199.37	99.28
	Other Non-Current Financial Assets (Unsecured, Considered Good Unless Stated Otherwise) Security Deposits Term Deposits with remaining maturity of more than 12 months Pledged against Guarantee / Margin money Other Non-Current Assets Deposit under protest	99.37 100.00 199.37 0.81 6.28 17.94	99.28 0.81 98.28 14.87
	Other Non-Current Financial Assets (Unsecured, Considered Good Unless Stated Otherwise) Security Deposits Term Deposits with remaining maturity of more than 12 months Pledged against Guarantee / Margin money Other Non-Current Assets Deposit under protest Capital Advances	99.37 100.00 199.37 0.81 6.28	99.28 0.81 98.28
5	Other Non-Current Financial Assets (Unsecured, Considered Good Unless Stated Otherwise) Security Deposits Term Deposits with remaining maturity of more than 12 months Pledged against Guarantee / Margin money Other Non-Current Assets Deposit under protest Capital Advances Prepaid Expenses	99.37 100.00 199.37 0.81 6.28 17.94	99.28 0.81 98.28 14.87
5	Other Non-Current Financial Assets (Unsecured, Considered Good Unless Stated Otherwise) Security Deposits Term Deposits with remaining maturity of more than 12 months Pledged against Guarantee / Margin money Other Non-Current Assets Deposit under protest Capital Advances Prepaid Expenses	99.37 100.00 199.37 0.81 6.28 17.94	99.28 0.81 98.28 14.87
5	Other Non-Current Financial Assets (Unsecured, Considered Good Unless Stated Otherwise) Security Deposits Term Deposits with remaining maturity of more than 12 months Pledged against Guarantee / Margin money Other Non-Current Assets Deposit under protest Capital Advances Prepaid Expenses Inventories (Valued at Lower of Cost and Net Realisable Value)	99.37 100.00 199.37 0.81 6.28 17.94 25.03	99.28 0.81 98.28 14.87 113.96
5	Other Non-Current Financial Assets (Unsecured, Considered Good Unless Stated Otherwise) Security Deposits Term Deposits with remaining maturity of more than 12 months Pledged against Guarantee / Margin money Other Non-Current Assets Deposit under protest Capital Advances Prepaid Expenses Inventories (Valued at Lower of Cost and Net Realisable Value) Raw materials	99.37 100.00 199.37 0.81 6.28 17.94 25.03	99.28 0.81 98.28 14.87 113.96
5	Other Non-Current Financial Assets (Unsecured, Considered Good Unless Stated Otherwise) Security Deposits Term Deposits with remaining maturity of more than 12 months Pledged against Guarantee / Margin money Other Non-Current Assets Deposit under protest Capital Advances Prepaid Expenses Inventories (Valued at Lower of Cost and Net Realisable Value) Raw materials Work in progress	99.37 100.00 199.37 0.81 6.28 17.94 25.03	99.28 0.81 98.28 14.87 113.96 367.71 262.59 99.19
5	Other Non-Current Financial Assets (Unsecured, Considered Good Unless Stated Otherwise) Security Deposits Term Deposits with remaining maturity of more than 12 months Pledged against Guarantee / Margin money Other Non-Current Assets Deposit under protest Capital Advances Prepaid Expenses Inventories (Valued at Lower of Cost and Net Realisable Value) Raw materials Work in progress Finished goods	99.37 100.00 199.37 0.81 6.28 17.94 25.03	99.28 0.81 98.28 14.87 113.96 367.71 262.59 99.19 10.06
5	Other Non-Current Financial Assets (Unsecured, Considered Good Unless Stated Otherwise) Security Deposits Term Deposits with remaining maturity of more than 12 months Pledged against Guarantee / Margin money Other Non-Current Assets Deposit under protest Capital Advances Prepaid Expenses Inventories (Valued at Lower of Cost and Net Realisable Value) Raw materials Work in progress Finished goods Capsule - Scrap	99.37 100.00 199.37 0.81 6.28 17.94 25.03 329.37 354.77 338.95 5.83	99.28 0.81 98.28 14.87 113.96



7	Trade	Dago	ivah	

	3,550.68	2,199.86
Less: Provision for expected credit losses	167.14	187.92
	3,717.82	2,387.78
Trade Receivables - Have Significant increase in Credit Risk	167.14	187.92
Unsecured Considered Good	3,550.68	2,199.86
	3,550.68	2,199.85
Less: Provision for expected credit losses	167.14	187.92
	3,717.82	2,387.78
Trade receivables from others	2,881.25	1,711.23
Trade receivables from related parties*	836.57	676.55
Trade Receivables		

 $^{^{\}ast}$ Refer Note No. 38 for Related party disclosures.

Ageing for Trade Receivables as on 31st March 2023 is as follows:

	Outstanding for following periods from due date of payments						
Particulars	Not Due	Less Than 6 Months	6 Month to 1 Year	1-2 Years	2-3 Years	More Than 3 Years	Total
Undisputed Trade Receivables- Considered Goods	1,780.16	1,120.66	301.47	314.58	32.84	0.97	3,550.68
2) Undisputed Trade Receivables-Which have Significant Increase in Credit Risk	-	1	13.57	5.82	0.04	147.71	167.14
3) Undisputed Trade Receivables-Credit Impaired	-	-	-	-	-	-	-
4) Disputed Trade Receivables-Considered Goods	-	-	-	-	-	-	-
5) Disputed Trade Receivables-Which have Significant Increase in Credit Risk	-	-	-	-	-	-	-
6) Disputed Trade Receivables-Credit Impaired	-	-	-	-	-	-	-
Total	1,780.16	1,120.66	315.04	320.40	32.88	148.68	3,717.82

Unbilled trade receivables is Nil as at 31st March 2023.

Ageing for Trade Receivables as on 31st March, 2022 is as follows:

	Outstanding for following periods from due date of payments						
Particulars	Not Due	Less Than 6 Months	6 Month to 1 Year	1-2 Years	2-3 Years	More Than 3 Years	Total
Undisputed Trade Receivables- Considered Goods	1,515.64	173.49	146.00	117.68	169.87	77.18	2,199.86
2) Undisputed Trade Receivables-Which have Significant Increase in Credit Risk	-	25.28	-	15.69	7.20	139.75	187.92
3) Undisputed Trade Receivables-Credit Impaired	-	1	1	-	1	1	-
4) Disputed Trade Receivables-Considered Goods	-	-	-	-	-	-	-
5) Disputed Trade Receivables-Which have Significant Increase in Credit Risk	-	-	-	-	-	-	-
6) Disputed Trade Receivables-Credit Impaired	-	-	-	-	-	-	-
Total	1,515.64	198.77	146.00	133.37	177.07	216.93	2,387.78

Unbilled trade receivables is Nil as at 31st March, 2022.



8	Cash and Cash Equivalents		
8	Cash on hand	1.12	3.01
	Balances with Banks	1.12	3.01
	On Currents Accounts	0.46	0.41
	on carrents Accounts	1.58	3.42
9	Other Bank Balances		
	Term Deposits having remaining maturity less than 12 months	207.63	200.00
	Term Deposits pledged against Guarantee / Margin money	227.24	119.20
	Less: Transfer to Other Non-Current Financial Assets (More	100.00	-
	than 12 months)		
		334.87	319.20
	Deposit with Post Office	0.06	0.06
		334.93	319.26
10	Loans		
	Unsecured, Considered good		
	Loan to Subsidiary Companies*	-	30.32
	Unsecured Considered Credit impaired		
	Loan to Subsidiary Companies*	30.32	-
	Allowances for Loss		
	Loan to Subsidiary Companies*	(30.32)	-
		-	30.32
	*Refer Note No. 38 for Related party disclosures.		
11	Other Current Financial Assets		
	Accrued Interest*	32.65	31.07
	Other receivables	2.43	0.94
	Recoverable from Subsidiary Companies*	29.79	27.47
		64.87	59.48
	Provision for Loss*	(9.97)	-
		54.9	59.48
	*Refer Note No. 38 for Related party disclosures.		
12	Current Tax Assets (Net)		
	Advance tax and TDS deducted at source (Net of provision of income tax)	-	7.10
	income taxy	-	7.10
13	Other Current Assets		
, ,	Prepaid Expenses	40.97	35.77
	Export Incentive Receivable	0.81	-
	Other Advances	82.73	50.40
	Input Tax Credit	-	10.15
	Others *	26.94	8.05
		151.45	104.37
	* Others includes advance against expenses and advance to employees.		

14 Equity Share Capital

A. Authorized, Issued, Subscribed and Paid-up Share Capital Authorized:

	1 025 48	1 025 48
1,02,54,750 (31st March 2022 - 1,02,54,750) Equity Shares of Rs 10 /-each fully paid up	1,025.48	1,025.48
Issued, Subsribed and Fully Paid up:		
	1,700.00	1,700.00
Non Participatory Preference Shares of Rs 100/- each #		
6,20,000 (31st March 2022 - NIL) Redeemable Non Cumulative and	620	620
1,08,00,000 (31st March 2022 - 1,08,00,000) equity Shares of Rs 10 /-each.	1,080.00	1,080.00

[#] For subsribed and paid up (Refer Note No 16)

B Reconciliation of number of Equity Shares outstanding at the beginning and at the end of year are given below:

	 2022-23		2021-22		
	Numbers	Rs in Lakhs	Numbers	Rs in Lakhs	
Equity Shares outstanding at the beginning of the year	10,254,750	1025.48	10254750	1,025.48	
Equity Shares issued during the year	-		-	-	
Equity Shares outstanding at the end of the year	10,254,750	1025.48	10254750	1,025.48	

C Terms/Right, Preferences and Restrictions attached to equity shares

The Company has single class of equity shares having a par value of Rs. 10 per share. Accordingly, all equity shares rank equally with regard to dividends and share in the company's residual assets on winding up. The equity shares are entitled to receive dividend as declared from time to time. The voting rights of an equity shareholder on a poll (not on show of hands) are in proportion to his/its share of the paid-up equity share capital of the company. Voting rights cannot be exercised in respect of shares on which any call or other sums presently payable has not been paid. Failure to pay any amount called up on shares may lead to their forfeiture.

D List of shareholders holding more than 5% of the Equity Share Capital of the Company (In numbers)

Name of shareholder	As at 31st N	larch 2023	As at 31st March 2022		
	No. of Shares held	Percentage of Holding	No. of Shares held	Percentage of Holding	
Mr. Anil Kumar Khaitan	5,942,494	57.95%	5,942,494	57.95%	
M/S Magnum Computers Private Limited	1,327,211	12.94%	1,327,211	12.94%	
M/S Sunloc Foods Pvt Ltd	543,690	5.30%	543,690	5.30%	

E No shares have been allotted without payment of cash or by way of bonus shares during the period of five years immediately preceeding the balance sheet date.

F Disclosure of Shareholding of Promoters

Disclosure of shareholding of promoters for Financial year ended on 31st March, 2023 is as follows:

Name of the shareholder	As at 31 March 2023 As at 31 March 2022		% Change		
	No. of Shares	% of Holding	No. of Shares	% of Holding	during the year
Mr. Anil Kumar Khaitan	5,942,494	57.95	5,942,494	57.95	-
Mrs. Renu Modi	270,600	2.64	270,600	2.64	-
M/S Magnum Computers Private Limited	1,327,211	12.94	1,327,211	12.94	-
	7,540,305	73.53	7,540,305	73.53	

Disclosure of shareholding of promoters for Financial year ended on 31st March, 2022 is as follows:

Name of the shareholder	As at 31 M	As at 31 March 2022		As at 31 March 2021	
	No. of Shares	% of Holding	No. of Shares	% of Holding	during the
					year
Mr. Anil Kumar Khaitan	5,942,494	57.95	5,942,494	57.95	-
Mrs. Renu Modi	270,600	2.64	270,600	2.64	-
M/S Magnum Computers Private Limited	1,327,211	12.94	1,327,211	12.94	-
	7,540,305	73.53	7,540,305	73.53	



		As at	As at
		31st Mar 2023	31st March 2022
15	Other Equity		
	Capital Redemption Reserve	7.50	7.50
	Retained Earnings	4,844.94	4,151.36
	Revaluation Reserve on Leasehold Land (Right of Use Asset)	294.63	294.63
		5,147.07	4,453.49
(i)	Capital Redemption Reserve		
	Balance at the beginning of the year	7.50	7.50
	Addition/ (Transfer) during the year		-
(ii)	Retained Earnings	7.50	7.50
(11)	Balance at the beginning of the year	4,151.36	3,479.65
	Add: Profit/(Loss) during the year	697.69	677.68
	Add: Remesurement of definied benefit plan	(4.11)	(5.97)
	Add. Nemestrement of definited benefit plan	4,844.94	4,151.36
(iii)	Revaluation Reserve on Leasehold Land (Right of Use Asset)		4,151.50
(111)	Balance at the beginning of the year	294.63	294.63
	Addition during the year	254.03	2)4.03
	redution during the year	294.63	294.63
	Total Other Equity	5,147.07	4,453.49
	ioui ouici Equity		1, 133.13
16	Borrowings - Non- current		
	Secured		
	Term Loans From Banks	593.11	802.44
	From Financial Institution	280.68	226.98
	Vehicle Loans		
	From Banks	41.53	7.50
	From Financial Institutions	54.07	11.70
	Unsecured	34.07	11.70
	Term Loans		
	From Banks	_	7.89
	From Bodies Corporate	31.00	31.00
	From Financial Institution	-	5.77
	From a Director	161.00	318.00
	Redeemable Preference Shares (refer note C)	115.77	100.46
		1,276.86	1,511.74
	Less: Current Maturities of Non Current Borrowings		
	Secured		
	Term Loans		
	From Banks	252.94	209.33
	From Financial Institution	106.07	164.59
	Vehicle Loans		
	From Banks	8.74	7.50
	From Financial Institution	7.73	4.25
	Unsecured		



Term Loans		
From Banks	-	7.89
From Financial Institution	-	4.44
From Bodies Corporate	-	31.00
	375.48	429.00
	901.38	1,082.74

Notes:

A. Security

- 1 Term loans of Rs. 873.79 Lakhs are secured by specific movable or immovable plant, property and equipment financed by lender. The same is also personally guaranteed by Chairman cum Managing Director and his relatives.
- 2 Vehicle loan are secured by specific vehicle financed by respective banks and financial Institution.

B. Repayment of term loans and Rate of interest

1. Term loans of Rs. 62.39 Lakhs (31st March2022 - Rs. 104 lakhs) from financial institution is repayable in 18 monthly installment (Previous year-30 Installment) and carries interest rate ranging 9.5% to 11.5% per annum.

Term Loan of Rs 62.41 Lakhs from a financial Institution taken during the year is repayble in 36 monthly installments starting from July 2024 and carries interest rate of 10% to 12.30% per annum.

Term Loan of Rs 155.88 Lakhs from a financial Institution taken during the year is repayble in 26 monthly installments starting from May 2023 and carries interest rate of 11.50% per annum.

2. Term Loan of Rs. 279.11 Lakhs (31st March,2021 - Rs. 488.44 lakhs) is repayable in 16 monthly installment (Previous year - 28 Installments) and carries interest rate 7.4% to 9.5% per annum.

Term Loan of Rs 314.00 Lakhs from a Bank taken during previous year is repayble in 36 monthly installments starting from November 2023 and carries interest rate of 9.50% per annum.

3. Vehicle loan of Rs. 54.07 Lakhs (31st March, 2022 - Rs. 19.20 lakhs) is repayable in 26 monthly installment (Previous year - 24 Installments) and carries interest rate ranging 9.05 % per annum (Previous year - 9% to 15% per annum).

Vehicle loan of Rs. 41.23 Lakhs (31st March,2022 - Rs. Nil) taken during the year is repayable in 50 monthly installment and carries interest rate ranging 7.65 % per annum.

- 4. Unsecured loan of Rs. 161.00 Lakhs (31st March2022 Rs. 318.00 lakhs) from a director are repayable in the year 2024 and carries interest rate ranging 9.25% per annum.
- 5. Unsecured loan of Rs. 31.00 Lakhs (31st March2022 Rs. 31.00 lakhs) from a body corporate in the year 2024 and carries interest rate ranging 9.25% per annum.

	As at 31st March 2023	As at 31st March 2022
C. Terms/Right, Preferences and Restrictions attached to Preference shares (i) 5,82,500 (31st March 2019 - NIL) Redeemable Non Cumulative and Non Participatory Preference Shares of Rs 100/- each*	582.50	582.50
Premium on above preference shares* * Refer Note No 38(B)(ii)	582.50	582.50

(ii) Reconciliation of Preference Shares outstanding at the beginning and at the end of year are given below:

Preference Shares outstanding at the beginning of the year
Add: Issued during the year
Preference Shares outstanding at the end of the year

2022-23		2021-22	
Numbers	Rs in Lakhs	Numbers	Rs in Lakhs
582,500	582.50	582,500	582.50
-	-	-	-
582,500	582.50	582,500	582.50

The Company has issued 5,82,500, 0.01% Redeemable non cumulative preference shares of Rs. 100 each at a premium of Rs. 100 each and are redeemable at a premium of Rs. 100 each which are redeemable at a premium of Rs. 100 each upon expiry of 20 years from the date of allotement i.e. 4th July, 2019. These preference share holders have priority over equity share holders on dividend payment and capital repayment in case of winding up of the Company. The voting rights of the persons holding the Preference Shares shall be in accordance with the provisions of Section 47 and other applicable provisions, if any, of the Companies Act, 2013.

17	Provisions - Non-Current
----	---------------------------------

Employees Benefits	160.46	207.31
	160.46	207.31



Notes to Standalone Financial Statements for the year ended 31st March 2023

(All amounts are in Rupees lakhs, unless otherwise stated)

18 Deferred tax liabilities (net)

A. Movement in deferred tax balances

Particulars	As at 31st March 2022	Recognized in P&L	Recognized in OCI	As at 31st Mar 2023
Deferred Tax Liabilities				
Property, plant and equipments and intangible assets	923.11	(2.78)	-	920.33
Fair Value of Redeemable Preference Shares	296.15	(4.25)	-	291.90
Others	0.91	(0.91)	-	-
Sub-Total (a)	1,220.17	(7.94)	-	1,212.23
Deferred Tax Assets				
Accrued expenses deductible on payment basis	87.92	14.24	(1.58)	75.26
MAT credit entitlement	211.59	(73.86)	-	285.45
Carryforward business losses including unabsorbred depreciation	188.21	188.21		-
Provision for loss allowance	52.28	5.78	-	46.50
Others	(0.53)	(15.76)	-	15.23
Sub-Total (b)	539.48	(118.62)	1.58	422.44
Net Deferred Tax Liability (a)-(b)	680.69	110.67	(1.58)	789.79

Particulars	As at 31st March 2021	Recognized in P&L	Recognized in OCI	As at 31st Mar 2022
Deferred Tax Liabilities				
Property, plant and equipments and intangible assets	903.28	19.83	-	923.11
Fair Value of Redeemable Preference Shares	299.85	(3.70)	-	296.15
Others	0.65	0.26	-	0.91
Sub-Total (a)	1,203.78	16.39	-	1,220.17
Deferred Tax Assets				
Accrued expenses deductible on payment basis	84.55	(1.07)	2.30	87.92
MAT credit entitlement	65.55	(146.04)	-	211.59
Carryforward business losses including unabsorbred depreciation	436.44	(248.23)	-	188.21
Provision for loss allowance	63.94	(11.66)	-	52.28
Others	(1.75)	(1.22)	-	(0.53)
Sub-Total (b)	648.73	111.56	2.30	539.48
Net Deferred Tax Liability (a)-(b)	555.04	127.95	(2.30)	680.69

The Group has unabsorbed depreciation, carry forward business losses and unutilised MAT Credit accumulation as on the reporting date. As per the approved business plan and projections of the Company, the Group expects to utilize business losses, unabsorbed depreciation and MAT Credit within precribed/reasonable period. Further, in view of unabsorbed depreciation and MAT credit entilement, the Group has not exercised option under section 115 BAA of the Income Tax Act, 1961 and continue to recognise the taxes on income for the year and defer tax as per the normal tax rate at which management expect to recover or settle the defer tax. Group will review the above position at each year end.



B. Amounts recognised in the Statement of Profit or Loss

Particulars	For the year ended 31st March 2023	For the year ended 31st March 2022
Current tax expense		
Current year	167.49	152.39
Income tax for earlier year	-	(0.91)
	167.49	151.48
Deferred tax expense Charge/(Credit)		
Origination and reversal of temporary differences	110.68	127.95
	110.68	127.95
Total Tax Expense	278.17	279.43

C. Amounts recognised in Other Comprehensive Income

Particulars	For the year ended 31st March 2023	For the year ended 31st March 2022
Deferred Tax (Charge)/Credit		
Remeasurements of defined benefit obligation	(1.58)	2.30
Revaluation of leasehold land (Right of use assets)	-	-
	(1.58)	2.30

D. Reconciliation of Tax expense

Particulars	For the year ended 31st March 2023	For the year ended 31st March 2022
Accounting profit/(loss) before tax	975.86	957.10
Tax using the Company's domestic tax rate @ 27.82% (Previous Year-27.82%)	271.48	266.27
Tax effect of:		
Non-deductible expenses	18.78	5.59
MAT credit taken related to previous year	(6.35)	-
Changes in estimates related to prior years	-	(0.91)
Others	(5.74)	8.49
	278.17	279.43

19

SUNIL HEALTHCARE LIMITED

	As at	As at
	31st Mar 2023	31st March 2022
Borrowings - Current		
Secured		
Working capital facilites from a bank	1,593.73	1,174.74
Buyer's Import Credit	650.83	735.78
	2,244.56	1,910.52
Current Maturities of Non Current Borrowings		
Secured	375.48	385.67
Unsecured		43.33
	375.48	429.00
	2,620.04	2,339.52

Note:

- (a) Working capital facilities (includig Buyers' import credit) from bank is secured by first charge by way of hypothecation of inventories, receivables, bills, and other chargeable current assets of the Company (both present and future) and extension of first mortgage / hypothecation charge on the entire Property, Plant and Equipment of Company except those non current assets financed by the body corporates. The same is also personally guaranteed by Chairman cum Managing director and a relative and carries interest rate of 11.15% per annum linked with 1 year MCLR (previous year 9.4% per annum linked with 1 year MCLR).
- (b) The other unsecured loans from bodies corporate and directors carries interest rate of 8.50%-9.25% per annum (Previous year- 12%- 17%).

20 Trade payables

	1,438,44	828.18
small enterprises#		
Total Outstanding dues of Creditors other than Micro enterprises and	1,295.09	614.57
Total Outstanding dues of Micro enterprises and Small enterprises*	143.35	213.61

^{*} For MSME disclosure, refer Note No. 41.

Ageing for Trade Payables outstanding as at March 31, 2023 is as follows:

Particulars	Unbilled	Not Due	Outstandin	Outstanding for following periods from due date of payments			
			Less Than 1 Year	1-2 Years	2-3 Years	More Than 3 Years	
1) MSME		45.74	92.81	4.80	-	-	143.35
2) Others	130.50	935.38	227.90	1.16	0.15		1,295.09
3) Disputed Dues - MSME	-	-	-	-	-	-	-
4) Disputed Dues - Others	-	-	-	-	-	-	-
Total	130.50	981.12	320.71	5.96	0.15	-	1,438.44

Ageing for Trade Payables outstanding as at March 31, 2022 is as follows:

Particulars	Unbilled	Not Due	Outstandin	Outstanding for following periods from due date of payments			
			Less Than 1 Year	1-2 Years	2-3 Years	More Than 3 Years	
1) MSME	-	97.76	115.80	0.05	0.00	-	213.61
2) Others	197.85	165.90	231.44	0.92	3.69	14.77	614.57
3) Disputed Dues - MSME	-	-	-	-	-	-	-
4) Disputed Dues - Others	-	-	-	-	-	-	-
Total	197.85	263.66	347.24	0.97	3.69	14.77	828.18

[#] Refer Note No. 37 for Related party disclosures.



		As at	As at
		31st Mar 2023	31st March 2022
21	Other Current Financial Liabilities		
	Interest Accrued but not due*	14.70	8.09
	Capital Creditors**	14.29	53.83
		28.99	61.92
	* Refer Note No. 38 for Related party disclosures.		
	** Capital Creditors includes MSME Creditors of Rs. 3.98 Lakhs (31st March 2022- Rs.15.38 Lakhs)		
22	Other Current Liabilities		
	Statutory dues	54.35	27.46
	Advances from customers	7.81	228.68
	Interest Payable on MSME Dues	15.34	6.52
	Accruals to employees and others	102.63	96.71
		180.13	359.37
23	Current Tax Liability(net)		
	Current Tax Liability(net)	48.12	24.75
		48.12	24.75
24	Provisions- Current		
	Employees Benefits	110.07	108.71
		110.07	108.71



25

SUNIL HEALTHCARE LIMITED

Notes to Standalone Financial Statements for the year ended 31st March 2023

(All amounts are in Rupees lakhs, unless otherwise stated)

	For the Peri	e Period ended
	31st March 2023	31st March 2022
Revenue from Operations:		
Sale of Products		
Empty Capsules	11,179.46	11,636.72
Other Operating Revenue		
Export Incentives	3.49	0.57
	11,182.95	11,637.29
	Sale of Products Empty Capsules Other Operating Revenue	Revenue from Operations: Sale of Products Empty Capsules 11,179.46 Other Operating Revenue Export Incentives 3.49

As per the terms of the contract with its customers, all performance obligations are completed at point of time since the Company has a right to receive consideration from its customers for all completed performance obligations. Accordingly, the Company has availed the practical expedient available under paragraph 121 of Ind AS 115 and dispensed with the additional disclosures with respect to performance obligations that remained unsatisfied (or partially unsatisfied) at the balance sheet date. Further, since the terms of the contracts directly identify the transaction price for each of the completed performance obligations, in all material respects, there are no elements of transaction price which have not been included in the revenue recognised in the Financial Statement. Also, there is no difference between the contract price and the revenue from contract with customers.

- a) For Unsatisfied performance obligation (contract liabilities), refer note no.22.
- b) The above revenues have been recongnised at point of time.
- c) Payment terms with customers generally ranges between 0 to 150 days from the completion of performance obligation. Considering the same, the Company elects to use practical expedient as given in IND AS 115 "Revenue from contracts with customers", hence there are no significant financing component in any transaction with the customers.
- d) Sale of the products within india Rs. 8,446.72 lakhs (Previous Year Rs. 8,784.96 lakhs) and outside india Rs. 2,736.23 lakhs (Previous Year Rs. 2,852.33 lakhs are mainly through intermediaries.
- e) For contract assets and balances, refer note no. 7.

Less: Transfer to Capital Work-in-Progress/Capitalised

26 Other Income:

Colour & Chemical

27

other income.		
Interest Income	21.09	21.63
Unspent liabilities written back	24.01	26.33
Net gain on foreign currency transactions and translation	78.29	58.42
Provision no longer required, written back	2.00	41.93
Gain on fair valuation of mutual fund	-	0.94
Profit on sale of Mutual Fund measured at fair value	0.49	5.33
Net Profit on Sale of Property, Plant and Equipment	8.98	-
Miscellaneous Income	28.06	0.84
	162.92	155.42
Cost of Materials Consumed: Raw Material		
Gelatine	4,798.87	4,099.88

199.68

14.41

4,998.55

4,984.14

216.48

4,316.36

4,290.14

26.22



		As A	it
		31st March 2023	31st March 2022
28	Changes in Inventories of Finished goods and Work-in-progress		
	Opening Inventories		
	Work-in-Progress	262.59	597.25
	Finished Goods	99.19	132.06
	Capsule Scrap*	10.06	3.25
	-	371.84	732.56
	Less: Closing Inventories		
	Work-in-Progress	354.77	262.59
	Finished Goods	338.95	99.19
	Capsule Scrap	5.83	10.06
		699.55	371.84
	Change in inventories	(327.71)	360.72
	*Includes inventory generated Rs. 0.92 Lakhs (Previous year Rs. 2.49 Lakhs) on commissioning of new product line.		
	*Includes figures include Rs. 0.92 lakhs transfer on commissioning of new product line on June 1, 2022.		
29	Employee Benefits Expenses:		
	Salaries and Wages	1,310.27	1,259.08
	Contribution to Provident and other Funds	89.39	82.42
	Gratuity Expense	32.85	30.48
	Employee Welfare	46.53	52.91
		1,479.04	1,424.89
	Less: Transfer to Capital Work-in-Progress/Capitalised	1.33	5.92
		1,477.71	1,418.97
30	Finance Costs:		
	Interest Expenses	308.84	245.04
	Interest on lease liabilities	13.63	4.33
	Unwinding charges of Preference Shares	15.30	13.28
	Other Borrowing Costs	68.21	80.17
	Interest on Statutory dues	10.77	6.06
	-	416.75	348.88



	31st March 2023	31st March 2022
30.2 Depreciation and Amortization Expenses:		
Depreciation on Property, Plant and Equipements	631.35	601.73
Depreciation on Right of Use Assets	65.13	24.16
Amortization on Intangiable Assets	4.52	4.69
	701.00	630.58
31 Other Expenses:		
Consumption of Stores and Spares	71.88	89.60
Power and Fuel	934.55	889.97
Job Work charges	316.74	375.72
Packing Materials	302.89	273.31
Repairs to Buildings	41.21	34.06
Repairs to Machinery	221.65	306.11
Repairs to Others	31.74	37.63
Travelling & Conveyance	102.44	42.60
Legal & Professional Charges	117.52	98.94
Rates and Taxes	10.47	18.66
Rent	8.83	16.51
Insurance	71.40	71.20
Auditors' Remuneration - (a)	9.38	11.93
Freight and Forwarding Expenses (Net)	511.13	552.08
Selling Commission	5.66	26.04
Claim paid to Supplier	-	172.55
Donation	7.97	-
Directors' Fee	4.85	4.34
Loss on sale/ of property, plant and equipment (Net)	-	0.13
Bad Debts Written off	31.81	319.34
Provision for Expected Credit Loss	(20.78)	-
CSR expense - (b)	27.90	11.24
Provision for Impairment of Investment in a Subsidiary	12.91	-
Provision for Impairment of Loan and Interest thereon to a Subsidiary	40.30	-
Sundry balances Written off	13.44	150.54
Miscellaneous	279.30	255.11
	3,101.98	3,757.61
Less: Transfer to Capital Work-in-Progress/Capitalised	0.69	11.28
	3,101.29	3,746.33



		As At		
		31st March 2023	31st March 2022	
(a).	Details of Auditors' Remuneration are as follows:			
	Statutory Auditors:			
	For Audit	3.00	2.70	
	For consolidation	0.70	0.80	
	For Quarterly Review	1.50	1.50	
	For Tax Audit	1.25	1.35	
	For Company Law matters	0.40	0.33	
	For Certification & Others	2.37	4.85	
	Reimbursement of expenses	0.16	0.40	
		9.38	11.93	

(b) Details of Corporate Social Responsibility (CSR) expenditure:

	For the year ended 31 March 2023	For the year ended 31 March 2022
a) Gross amount required to be spent by the Company during the year	8.82	0.03
b) Amount spent during the year:		
i) Construction /acquisition of any asset	-	-
ii) On purposes other than (i) above	27.90	11.24
c) Shortfall at the end of year	-	-
d) Total of previous year shortfall	-	-
e) Reason for shortfall	-	-
f) Nature of CSR activities	-	-
g) Details of related party transactions in relation to CSR expenditure as per relevant		

g) Details of related party transactions in relation to CSR expenditure as per relevant Accounting Standard

32 Earning per Share (EPS) of Rs. 10/- each

Basic EPS amounts are calculated by dividing the profit/(loss) for the year attributable to equity holders of the Company by the weighted average number of equity shares outstanding during the year.

Diluted EPS amounts are calculated by dividing the profit/(loss) attributable to equity holders (after adjusting impact on profit of dilutive potential equity shares) by the aggregate of weighted average number of equity shares outstanding during the year and the weighted average number of equity shares that would be issued on conversion of all the dilutive potential equity shares into equity shares.

	Year ended	Year ended
	31st March, 2023	31st March, 2022
Profit/(Loss) attributable to equity holders of the Company	697.69	677.68
Weighted average number of equity shares outstanding at the end of the year for basic and diluted EPS	10254750	10254750
Face value of per share	10.00	10.00
Basic and Diluted EPS (in Rs.)	6.80	6.61



33 Contingent liabilities, contingent assets and commitments

Particulars	As at 31st	As at 31st
	March. 2023	March, 2022

A Contingent liabilities in respect of:

Claims against the Company not acknowledged as debts

(i) Demand for interest and penalty on delay deposit of provident fund under the Employees provident 2.72 2.72 fund and miscallaneous provisions Act, 1952, disputed by the Company

In the Opinion of the management, the Company has fair chances of success in the above case and thus chances of liability devolving on the Company is not probable and hence no provision in respect thereof has been made in the books.

B Commitments

(i) Estimated value of contracts (net of adavnces) remaining to be executed on capital account and not provided for (Advances paid Rs.6.28 Lakhs in current year(31 March 2022- Rs.98.28 Lakhs))

C Others, not considiered as Contingent liability

(i) The Company has procured certain capital goods in earlier years under EPCG Scheme at concessional rate of duty against commitment to fullfill export obligation. As on 31st March, 2023 the Company is contingently liable to pay differential custom duty Rs. 123.55 lakhs (31 March 2022- Rs. 123.55 lakhs) on balance fullfillment of export obligation. In view of past export performance and future projections, the management is hopeful of completing the export obligation within stipulated time and expect no cash outflow on this account. (ii) The Company has procured certain raw materials under advance license scheme without payment of custom duty against commitment to fullfill export obligation. As on 31st March, 2022 the Company is contingently liable to pay custom duty Rs. 24.86 Lakhs (31 March 2022-Rs.140.20 lakhs) on balance fullfillment of export obligation. In view of past export performance and future projections, the management is hopeful of completing the export obligation within stipulated time, and expect no cash outflow this account.

Disclosure required under Schedule V read with Regulation 34 (3) and 53 (f) of the SEBI (Listing Obligation and Disclosure Requirement)
Regulation, 2015 and disclosure required under section 186 (4) of the Companies Act, 2013

Particulars of disclosures as required under Schedule V read with Regulation 34 (3) and 53 (f) of the SEBI (Listing Obligation and Disclosure Requirement) Regulation, 2015 and disclosure required under section 186 (4) of the Companies Act, 2013:

Particulars	Purpose	Rate of Interest	Outstanding as at 31st March 2023	Maximum Amount Outstanding during the year ended 31st March, 2023	Outstanding as at 31st March 2022	Maximum Amount Outstanding during the previous year ended 31st March, 2022
Sunil Healthcare -North America	General purpose	_	-	30.32	30.32	120.07
Sunil Healthcare -Mexico	General purpose		29.79	29.79	27.47	27.47

Note:

Above includes Rs. 29.79 (31st March, 2022- Rs 27.47 Lakhs) pertaining to expenditure incurred by the company on behalf of the above subsidiaries which are fully recoverable.

During the current year, the Company has provided Rs. 30.32 lakhs against loans as doubtful.

Details of Investments made (At cost or FVTPL) as required by Section 186(4) of Companies Act, 2013:

Particulars	As at 31st March 2023	As at 31st March 2022
Sunil Healthcare Mexico SA.De. CV.	0.1	0.10
Sunil Healthcare North America LLC*	0	12.91

^{*}During the year, the Company has provided for impairment of Rs. 12.91 lakhs.

Detail of loans or advances in nature of loans granted either repayable on demand or without specifying any terms or period of repayment.

	As at Mai	rch 2023	As at Marc	ch 2022
Type of Borrower	Total loans & advances in nature of loans	Percentage to total loans & advances in nature of loans	Total loans & advances in nature of loans	Percentage to total loans & advances in nature of loans
Promoters	0	-	0	0
Directors	0	-	0	0
KMPs	0	-	0	0
Other related parties	0	-	30.32	100%
Total	0	0	30.32	100%

35 Unhedged foreign exchange derivatives and exposures outstanding at the year-end:

Particulars		Amount (Foreign Currency in Lakhs)	Amount (Equivalent Rs. in Lakhs)	Amount (Foreign Currency in Lakhs)	Amount (Equivalent Rs. in Lakhs)
		31st Marc	ch, 2023	31st Marc	h, 2022
Derivatives					
Forward contract		-	-	-	-
Open Exposures					
Receivables					
	USD	20.46	1,681.88	15.32	1,161.74
	EURO	1.39	124.55	0.05	4.60
Payables					
	USD	13.61	1,118.59	12.92	979.25

36 Employee benefits

The Company contributes to the following post-employment defined benefit plans in India.

(i) Defined Contribution Plans:

The Company makes contributions towards provident fund to a defined contribution retirement benefit plan for qualifying employees. Under the plan, the Company is required to contribute a specified percentage of payroll cost to the retirement benefit plan to fund the benefits.

Particulars	For the year ended	
	31st March, 2023	31st March, 2022
Contribution to Provident Fund	89.39	82.42

(ii) Defined Benefit Plan:

The Company provides for gratuity for employees in India as per the Payment of Gratuity Act, 1972. Employees who are in continuous service for a period of 5 years are eligible for gratuity. The amount of gratuity payable on retirement/termination is the employees last drawn basic salary per month computed proportionately for 15 days salary multiplied for the number of years of service. Gratuity liability is being contributed to the scheme formed and administrated by LIC.

The most recent actuarial valuation of plan assets and the present value of the defined benefit obligation for gratuity were carried out as at 31 March 2023. The present value of the defined benefit obligations and the related current service cost and past service cost, were measured using the Projected Unit Credit Method.



A. Movement in net defined benefit (asset) liability

The following table shows a reconciliation from the opening balances to the closing balances for net defined benefit (asset) liability and its components:

		31st March, 2	023	3	1st March, 2022	
Particulars	Defined benefit obligation	Fair value of plan assets	"Net defined benefit (asset)/ liability"	Defined benefit obligation	Fair value of plan assets	"Net defined benefit (asset)/ liability"
Balance as at opening date of the year	210.05	40.24	169.81	182.92	19.80	163.12
Included in statement of profit and loss						
Current service cost	20.55	-	20.55	19.48	-	19.48
Interest cost / (income)	15.22	2.91	12.31	12.34	1.34	11.00
	35.77	2.91	32.86	31.82	1.34	30.48
Included in OCI						
Remeasurements loss / (gain)						
-Actuarial loss / (gain) arising from:						
-Demographic assumptions	-	-	-	-	-	-
-Financial assumptions	(10.68)	-	(10.68)	(8.21)	-	(8.21)
-Experience adjustment	16.34	-	16.34	16.53	-	16.53
-On plan assets	-	(0.04)	0.04	-	0.05	(0.05)
	5.66	(0.04)	5.70	8.32	0.05	8.27
Other						
Contributions paid by the employer	-	13.91	(13.91)	-	32.06	(32.06)
Benefits paid	(12.82)	(5.98)	(6.84)	(13.01)	(13.01)	-
	(12.82)	7.93	(20.75)	(13.01)	19.05	(32.06)
Balance as at year end	238.66	51.04	187.61	210.05	40.24	169.81

B. Plan assets 31-Mar-23 31-Mar-22

 Fund managed by insurer
 100%

 100%
 100%

 100%
 100%

In the absence of detailed information regarding plan assets which is funded with Insurance Company, the composition of each major category of plan assets, the percentage or amount for each category to the fair value of plan assets has not been disclosed.

C. Actuarial assumptions 31-Mar-23 31-Mar-22

The following were the principal actuarial assumptions at the reporting date (expressed as weighted averages).

Discount rate 7.45% 7.25%



Expected rate of future salary increase

Nil for the first year and 3% thereafter

Mortality

100% of IALM 100% of

Assumptions regarding future mortality have been based on published statistics and mortality tables.

The company expects to pay Rs 204.10 187.61 Lakhs (31 March 2022- Rs. 169.81 Lakhs) in contribution to its defined benefit plans in the next year.

IAI M

D. Sensitivity analysis

Reasonably possible changes at the reporting date to one of the relevant actuarial assumptions, holding other assumptions constant, would have affected the defined benefit obligation by the amounts shown below.

Particulars	31-1	31-Mar-23		31-Mar-22	
	Increase	Decrease	Increase	Decrease	
Discount rate (-/+1% Movement)	222.82	256.83	195.23	227.17	
Salary Growth rate (-/+1% Movement)	257.55	221.96	227.75	194.52	

Sensitivities due to mortality & withdrawals are insignificant & hence ignored. Sensitivities as to rate of inflation, rate of increase of pensions in payment, rate of increase of pensions before retirement & life expectancy are not applicable being a lump sum benefit on retirement.

Although the analysis does not take account of the full distribution of cash flows expected under the plan, it does provide an approximation of the sensitivity of the assumptions shown.

E. Description of Risk Exposures:

Valuations are based on certain assumptions, which are dynamic in nature and vary over time. As such Company is exposed to various risks as follow -

- A) Salary Increases- Higher than expected increase in salary will increase the defined benefit obligation.
- B) Investment Risk Assets / liabilities mismatch and actual investment return on assets lower than the discount rate assumed at the last valuation date can impact the liability / Assets.
- C) Discount Rate Reduction in discount rate in subsequent valuations can increase the plan's liability.
- D) Demographic risk: This is the risk of variability of results due to unsystematic nature of decrements that includes mortality, withdrawals, disability and retirement. The effect of these decrements on the defined benefit obligation is not straight forward and depends on the combination of salary increase, discount rate and vesting criteria. It is important not to overstate withdrawals because in the financial analysis the employee benefit of a short career employee typically costs less per year as compared to a long service employee.

37 Related party Transactions

Related parties and their relationships as identified by the Company

i) Key Managerial Personnel (KMP) and their relatives

NameDesignation and RelationshipMr. Anil Kumar KhaitanChairman cum Managing DirectorMrs. Sarita KhaitanStrategy officer, Wife of Key Management PersonalMr. Ishan KhaitanPresident Operation and Marketing, Son of Key Management Personal



Mrs. Aanchal Khaitan Manager Business Development, Daughter in law of

Key Management Personal

Mr. Kahaan Khaitan President Procurement, Son of Key Management Personal

Mr. Rakesh Mohan Independent Director and KMP under IndAS

Mr. Sanjay kumar Kaushik Director and KMP under IndAS

Mr. Harish Pal Kumar Independent Director and KMP under IndAS

Mr. Krishna Venkatachalam Rajan Director and KMP under IndAS

Mr. Bejon Kumar Mishra Independent Director and KMP under IndAS Mrs. Mudita Chaturvedi Independent Director and KMP under IndAS

Mr. Pawan Rathi Chief Financial Officer

Mr. Santosh Sharma Company Secretary (till 10th August, 2022)

Mr. Satyendu Pattnaik Compliance Officer/Company Secretary (w.e.f., 12th August, 2022)

ii) Subsidiary Companies

Sunil Healthcare North America LLC Sunil Healthcare Mexico SA De CV

B. Transactions with the above in the ordinary course of business

	Nature of Transaction	For the y	ear ended
		31-Mar-23	31-Mar-22
a)	Payments to Key Managerial Personnel and their relatives		
	(i) Short-term Employee benefits	190.06	178.07
	Mr. Anil Kumar Khaitan	29.05	29.63
	Mrs. Sarita Khaitan	29.18	28.29
	Mr. Ishan Khaitan	28.64	28.93
	Mr. Kahaan Khaitan	28.69	28.93
	Mrs. Anchal khaitan	5.68	5.68
	Mr. Pawan Rathi	35.98	32.75
	Mr. Santosh Sharma	14.87	20.14
	Mr. Satyendu Pattnaik	13.11	0
	Directors' Sitting Fee:		
	Mr. Rakesh Mohan	0.85	0.77
	Mr. Sanjay kumar Kaushik	1.19	1.02
	Mr. Harish Pal Kumar	1.11	0.94
	Mr. Krishna Venkatachalam Rajan	0.51	0.43
	Mr. Bejon Kumar Mishra	0.77	0.85
	Mrs. Mudita Chaturvedi	0.43	0.34
	excludes provision in respect of gratuity, compensated absences etc. as the same is determined on an actuarial basis for company as whole.		
	(ii) Rent, Repair and Maintenance	45.43	24.78
	Mrs. Sarita Khaitan	45.43	24.78
	(iii) Loan Repayament	157.00	363.00
	Mr. Anil Kumar Khaitan	157.00	363.00



(iv) Interest paid/payable	21.91	46
Mr. Anil Kumar Khaitan	21.91	46
Closing balance at the year end:		
Mr. Anil Kumar Khaitan	730.58	884
- Loan outstanding	161.00	318
- Salary Payable	4.58	
- Payable against redeemable non - convertible preference shares	565.00	56
Mrs. Sarita Khaitan	1.51	1
- Salary Payable	1.51	
Mr. Ishan Khaitan	1.59	1
- Salary Payable	1.59	
Mr. Kahaan Khaitan	1.67	(
- Salary Payable	1.67	
Mrs. Anchal khaitan	0.41	(
- Salary Payable	0.41	
Mr. Pawan Rathi	1.56	:
- Salary Payable	1.56	:
Mr. Santosh Sharma	-	
- Salary Payable	-	
Mr. Satyendu Pattnaik	1.31	
- Salary Payable	1.31	
With Subsidiary Companies are as under		
Nature of Transaction	For the ye	ear ended
	3/31/2023	31-03-20
Sunil Healthcare North America LLC	53.20	
- Provision for Impairemnt of Loan Receivable	30.32	
- Provision for Impairemnt of Interest Receivable	9.97	
- Provision for Impairemnt of Investment made	12.91	
Closing balance at the year end:	-	40
- Loan Receivable	-	3
- Interest Receivable	-	
Sunil Healthcare Mexico SA DE CV	344.50	267
- Sales	344.50	26
Closing balance at the year end:	866.36	704
- Trade Receivables	836.57	67
- Advance Receivable	29.79	2
Terms and conditions of transactions with related parties: Outstanding balances at the year-end are unsecured and settlement occurs in cash.Term conditions for Loan refer Note No.17 & 34.	ns and	



38 Financial instruments – Fair values and risk management

I. Fair value measurements

A. Financial instruments by category

Set out below, is a comparison by class of the carrying amounts and fair value category of the Company's financial instruments

Particulars	culars As at 31st March, 2023		As at 31st March, 2022	2	
	Amortised Cost	FVTPL	Amortised Cost	FVTPL	
Financial assets					
Investments - Non Current	-	-	-	103.27	
Loans - Current	-	-	30.32	-	
Trade receivables	3,550.68	-	2,199.86	-	
Cash and cash equivalents	1.58	-	3.42	-	
Bank balances other than above	334.93	-	319.26	-	
Others					
Non Current	199.37	-	99.28	-	
Current	54.90	-	59.48	-	
	4,141.46	-	2,711.64	103.27	
Financial liabilities					
Borrowings					
Non-current	901.38	-	1,082.74	-	
Current	2,620.04	-	2,339.52	-	
Trade payables	1,438.44	-	828.18	-	
Other - Current	28.99	-	61.92	-	
Lease Liabilities	157.48		46.16		
	5,146.33	-	4,358.50	-	

B. Fair value hierarchy

The company uses the following hierarchy for determining and disclosing the fair value of financial instruments by valuation technique:

Level 1 inputs are quoted prices /net asset value (unadjusted) in active markets for identical assets or liabilities that the company can access at the measurement date:

Level 2 inputs are inputs, other than quoted prices (unadjusted) included within Level 1, that are observable for the asset or liability, either directly or indirectly; and

Level 3 inputs are unobservable inputs for the asset or liability.

The Company has assessed that the fair value of trade receivables, cash and cash equivalents, other bank balances, other current financial assets, trade payables and other current financial liabilities approximate to their carrying amounts largely due to the short-term maturities of these instruments. Where such items are non-current in nature, the same has been classified as Level 3 and fair value determined present value. Similarly, unquoted equity instruments in subsidiaries company have been considered at cost less impairement, if any, and has been excluded in the fair value measurement disclosed below.

The fair value of the financial assets and liabilities is included at the amount at which the instrument could be exchanged in a current transaction between willing parties, other than in a forced or liquidation sale. The following methods and assumptions were used to estimate the fair values:

- Borrowings are evaluated by the Company based on parameters such as interest rates.



- The fair value of other financial liabilities, is estimated by discounting future cash flows using rates currently available for debt on similar terms, credit risk and remaining maturities.
- The fair values of the Company's interest-bearing borrowings and loans are determined by using DCF method using discount rate that reflects the issuer's borrowing rate as at the end of the reporting period. No own non- performance risk as at 31st March 2023 was assessed. The following table provides the fair value measurement hierarchy of the Company's assets and liabilities.

Quantitative disclosures fair value measurement hierarchy for assets as at 31st March 2023:

Particulars			As at 31 March 2	2023	Total
	Carrying Value	Quoted prices in active markets (Level 1)	Significant observable inputs (Level 2)	Significant unobservable inputs (Level 3)	
Financial assets					
Investments - Non Current					
Other Non-Current Financial Assets	199.37	-	-	199.37	199.37
Leasehold Land	1,414.59	-	-	1,414.59	1,414.59
Total financial assets	1,613.96	-	-	1,613.96	1,613.96
Financial liabilities					
Borrowings					
Non-current - Redeemable Preference Shares (including interest component)	115.77	-	-	115.77	115.77
Total financial liabilities	115.77	-	-	115.77	115.77

There are no transfers between level 1 and level 2 during the year.

Quantitative disclosures fair value measurement hierarchy for assets as at 31st March 2022:

Particulars	As at 31 March 2022					
	Carrying Value	Quoted prices in active markets (Level 1)	Significant observable inputs (Level 2)	Significant unobservable inputs (Level 3)		
Financial assets						
Investments - Non Current	103.27	103	-	-	103.27	
Leasehold Land	99.28	-	-	99.28	99.28	
Other Non-Current Financial Assets	1,414.59	-	-	1,414.59	1,414.59	
Total financial assets	1,617.14	103.27	0	1,513.87	1,617.14	
Financial liabilities						
Borrowings						
Non-current - Redeemable Preference Shares (including interest component)	100.46	-	-	100.46	100.46	
Total financial liabilities	100.46	-	-	100.46	100.46	

There are no transfers between level 1 and level 2 during the year

Significant unobservable inputs considered in Level 3 Fair valuation are as under:-

- (i) Valuation of lease hold Land (right of use Assets) was carried out by Market Approach uses prices and other relevant information generated by market transactions involving comaprable assets and considers qualitative and quantitative factors (Comparable companies valuation method) by using market multiples or matrix pricing (comapare with Benchmarks) in financial year 2019-20. It reveals that similar properties are available for sale in nearby area in the range of Rs 12,500 to Rs 14,000 per Square Yard depending upon various attributes such as size, shape, location, frontage, frontage to depth ration, marketability, demand & supply of similar properties in the said locality.
- (ii) (a) In the year of issuance, valuation of preference shares was carried out by independent valuer using NPV of projected cash flows based on discounted cash flow method, wherein NPV of the preference shares measured based on security available, statement of credit rating of instruments, trading in stock exchange, etc.
 - The estimated fair value of RPS is Rs 67.98 Lakhs as on allotement date i.e. 4th July 2019 considering repayment period of 20 years and market interest rate of 14.20%.
 - (b) Rate of return considered 14.20% which includes risk free return of 7.20% based on 20 years bond rate and Risk preminum of 7.00%. Risk premium has been considered due to the reasons like lack of liquidty due to unquoted instruments, declining operations since March 2019, customer concentration Risk, other business risk as per credit rating which has also downgraded.

II. Financial risk management objectives and policies

The Company's principal financial liabilities, comprise borrowings, trade and other payables and lease liabilities. The main purpose of these financial liabilities is to finance and support the Company's operations. The Company's principal financial assets include loans, trade and other receivables, cash and cash equivalents and other bank balances that derive directly from its operations. The Company also holds FVTPL investments and investment in subsidiary companies measured at cost, unless otherwise as stated.

i. Risk management framework

The Company's board of directors has overall responsibility for the establishment and oversight of the Company's risk management framework. The board of directors has established the processes to ensure that executive management controls risks through the mechanism of property defined framework.

The Company's risk management policies are established to identify and analyse the risks faced by the Company, to set appropriate risk limits and controls and to monitor risks and adherence to limits. Risk management policies and systems are reviewed by the board annually to reflect changes in market conditions and the Company's activities. The Company, through its training and management standards and procedures, aims to maintain a disciplined and constructive control environment in which all employees understand their roles and obligations.

The Company's Audit Committee oversees compliance with the Company's risk management policies and procedures, and reviews the adequacy of the risk management framework in relation to the risks faced by the Company. The Audit Committee is assisted in its oversight role by Internal Audit. Internal Audit undertakes both regular and ad hoc reviews of risk management controls and procedures, the results of which are reported to the Audit Committee.

ii. Credit risk

Credit risk is the risk that counterparty will not meet its obligations under a financial instrument or customer contract, leading to a financial loss. The Company is exposed to credit risk from its operating activities (primarily trade receivables) and from its financing activities, including Loans, deposits with banks and financial institutions and other financial instruments.

Trade receivables

The Company's exposure to credit risk is influenced mainly by the individual characteristics of each customer. However, management also considers the factors that may influence the credit risk of its customer base, including the default risk of the industry and country in which customers operate.

The Company establishes a provision for expected credit losses that represents its expected credit losses in respect of trade receivables. The management uses a simplified approach for the purpose of computation of expected credit loss for trade receivables.



The Company has taken the credit insurance policy for its domestic customers to mitigate the financial loss in case default in payment. Risk on export customers is covered through the ECGC Ltd.

The gross carrying amount of trade receivables is Rs. 3,717.82 Lakhs (31 March 2022 - Rs.2,387.78 Lakhs).

Reconciliation of provision for expected credit losses - Trade receivables

Particulars	3-31-2023	31-03-2022
Opening balance	187.92	229.85
Less: Reversed during the year	20.78	41.93
Closing balance	167.14	187.92

The following table provides information about exposure to credit risk and expected credit loss for trade receivables for customers for the year ended 31st March 2023:

	Gross Carrying Amount	Weighted- Average Loss Rate	Loss Allowance
Not Due	1780.16	0%	-
Less Than 6 Months	1120.66	0%	-
6 Month to 1 Year	315.04	4%	13.57
1-2 Years	320.4	2%	5.82
2-3 Years	32.88	0%	0.04
More Than 3 Years	148.68	99%	147.71
	3717.82		167.14

The following table provides information about exposure to credit risk and expected credit loss for trade receivables for customers for the year ended 31st March 2022:

	Gross Carrying Amount	Weighted- Average Loss Rate	Loss Allowance
Not Due	1515.64	0%	-
Less Than 6 Months	198.77	13%	25.28
6 Month to 1 Year	146	0%	-
1-2 Years	133.37	12%	15.69
2-3 Years	177.07	4%	7.20
More Than 3 Years	216.93	64%	139.75
	2387.78		187.92

iii. Liquidity risk

Liquidity risk is the risk that the Company will encounter difficulty in meeting the obligations associated with its financial liabilities that are settled by delivering cash or another financial asset. The Company's approach to managing liquidity is to ensure, as far as possible, that it will have sufficient liquidity to meet its liabilities when they are fallen due, under both normal and stressed conditions, without incurring unacceptable losses or risking damage to the Company's reputation.

Prudent liquidity risk management implies maintaining sufficient cash and marketable securities and the availability of funding through an adequate amount of committed credit facilities to meet obligations when due and to close out market positions. Due to the dynamic nature of the underlying businesses, Company treasury maintains flexibility in funding by maintaining availability under committed credit lines.

Management monitors rolling forecasts of the Company's liquidity position (comprising the undrawn borrowing facilities) and cash and cash equivalents on the basis of expected future cash flows. In addition, the Company's liquidity management strategy involves projecting cash flows in major currencies and considering the level of liquid assets necessary to meet these, monitoring balance sheet liquidity ratios against internal and external regulatory requirements and maintaining debt financing plans.

Maturities of financial liabilities

The following are the remaining contractual maturities of financial liabilities at the reporting date. The amounts are gross and undiscounted, and exclude contractual interest payments and the impact of netting agreements.

	Carrying Amount 31st March, 2023		Contractu	al undiscounted o	ash flows	
Particulars		On demand	Less than 1 Year	1-5 Years	More than 5 years	Total
Financial Liabilities						
Borrowings	3,405.65	1,593.73	1,026.31	785.61	-	3,405.65
Redeemable Preference shares	115.77	-	-	-	1,165.00	1,165.00
Trade payables	1,438.44	-	1,438.44	-	-	1,438.44
Other current financial liabilities	28.99		28.99	-	-	28.99
Lease Liability	157.48	-	89.76	84.08	-	173.84
Total Financial liabilities	5,146.33	1,593.73	2,583.50	869.68	1,165.00	6,211.91
Particulars	Carrying Amount 31st March, 2022		Contractu	al undiscounted o	ash flows	
		On demand	Less than 1 Year	1-5 Years	More than 5 years	Total
Financial Liabilities						
Non-current Borrowings	3321.800	1,174.74	1,164.78	982.28	-	3,321.80
Redeemable Preference shares	100.46	-	-	-	1,165.00	1,165.00
Trade payables	828.18	-	828.18	-	-	828.18
Other current financial liabilities	61.92	-	61.92	-	-	61.92
Lease Liability	46.16	-	24.41	21.75		46.16
Total Financial liabilities	4,358.52	1,174.74	2,079.29	1,004.03	1,165.00	5,423.06

iv. Market risk

Market risk is the risk that the fair value of future cash flows of a financial instrument will fluctuate because of changes in market prices. Market risk comprises three types of risk: currency risk, interest rate risk and other price risk, such as equity price risk. Financial instruments affected by market risk include loans and borrowings, deposits. The Company is not effected by equity price risk.

a. Currency risk

The Company is exposed to foreign exchange risk arising from foreign currency transactions, primarily with respect to the USD and small exposure in Euro . Foreign exchange risk arises from future commercial transactions and recognised assets and liabilities denominated in a currency that is not the company's functional currency (Rs.). The risk is measured through a forecast of highly probable foreign currency cash flows. Currency risks related to the principal amounts of the Company's foreign currency payables, have been partially hedged using forward contracts taken by the Company, whenever necessary. The objective of the hedges is to minimise the volatility of the Rs. cash flows of highly probable forecast transactions by hedging the foreign exchange inflows on regular basis.

In respect of other monetary assets and liabilities denominated in foreign currencies, the Company's policy is to ensure that its net exposure is kept to an acceptable level by buying or selling foreign currencies at spot rates when necessary to address short-term imbalances.

Exposure to currency risk

The summary quantitative data about the Company's exposure to currency risk as reported to the management of the Company is as follows:

Particulars	As at 31 March 2023			
	USD (US Dollar)	EUR (Euro)	USD (US Dollar)	EUR (Euro)
Receivables	20.46	1.39	15.32	0.05
Payables	13.61	-	12.92	-
Net statement of financial position exposure	6.85	1.39	2.41	0.05

The following significant exchange rates have been applied

Particulars	Year end spot rates			
	31 March 2023	31 March 2022		
USD 1	82.22	75.81		
EUR 1	89.61	84.66		

Sensitivity analysis

The following tables demonstrate the sensitivity to a reasonably possible change in USD and EUR exchange rates, with all other variables held constant. The impact on the Company's profit before tax due to changes in the fair value of monetary assets and liabilities is given below. The Company's exposure to other foreign currency is not material.

Particulars	Impact on Statemen Profit and loss	t of Impact on Equit	Impact on Equity, net of tax	
	Strengthening Weak	ning Strengthening	Weakening	
31st March 2023				
USD (10% movement)	(56.33) 56.3	(40.66)	40.66	
Euro (10% movement)	(12.46) 12.4	46 (8.99)	8.99	
31st March 2022				
USD (10% movement)	(18.25) 18.2	25 (13.17)	13.17	
Euro (10% movement)	(0.46) 0.4	6 (0.33)	0.33	

Interest rate risk

Interest rate risk is the risk that the fair value or future cash flows of a financial instrument will fluctuate because of changes in market interest rates. The Company's exposure to the risk of changes in market interest rates relates primarily to the loan given and borrowings taken. Currently the Company's borrowings are within acceptable risk levels, as determined by the management, hence the Company has not taken any swaps to hedge the interest rate risk.

Exposure to interest rate risk

The interest rate profile of the Company's interest-bearing financial instruments as reported to the management of the Company is as follows.

	Nominal Amount			
Particulars	31st March, 2023	31st March 2022		
Fixed-rate instruments				
Borrowings	287.30	381.84		
Variable-rate instruments				
Borrowings	3,234.12	3,040.41		

Cash flow sensitivity analysis for variable-rate instruments

The following table demonstrates the sensitivity to a reasonably possible change in interest rates on that portion of borrowings affected, with all other variables held constant, the Company's profit before tax is affected through the impact on floating rate borrowings, present rate is 7.12% (P.Y. Nil), the impact of change in rate is as follows:

Particulars	Impact on Statement of Profit and loss		Impact on Equity, net of tax	
	50 bp Decrease	50 bp Increase	50 bp Decrease	50 bp Increase
31st March 2022				
Variable-rate instruments	16.17	(16.17)	11.67	(11.67)
Cash flow sensitivity	16.17	(16.17)	11.67	(11.67)
31st March 2022				
Variable-rate instruments	15.20	(15.20)	10.97	(10.97)
Cash flow sensitivity	15.20	(15.20)	10.97	(10.97)

Fair value sensitivity analysis for fixed-rate instruments

The Company does not account for any financial liabilities at fair value through profit or loss. Therefore, the company shall not be affected due to change in interest rates at the reporting date.

39 Segment information

Information about geographical areas

The board of directors of the Company which have been identified as being the chief operating decision maker (CODM), evaluate the Company's performance. Based on identical products the Company deals in, which have similar risks and rewards, the entire business has been considered as a single segment i.e. Empty Capsules, in terms of Ind AS-108 on segment reporting. The Empty Capsules segment is managed on a worldwide basis, but manufacturing facilities and sales offices are primarily in India. The geographic information analyses, the Company's revenue and non-current assets by the Company's country of domicile and other countries. In presenting the geographic information, segment revenue has been based on the geographic location of customers and segment assets were based on the geographic location of the assets.



Particulars	For FY 2022-23			For FY 2021-22		
	Within India	Outside India	Total	Within India	Outside India	Total
Revenue from Operations	8,446.72	2,736.23	11,182.95	8,784.96	2,852.33	11,637.29

All non current assets except trade receivables are located in India.

Major Customer

Two major customers has individually contributed more than 10% of the revenue from operation of the Company.

40 Capital management

For the purpose of the Company's capital management, capital includes issued equity capital, share premium and all other equity reserves attributable to the equity holders of the Company. The primary objective of the Company's capital management is to maximise the shareholder value.

The Company manages its capital structure and makes adjustments in light of changes in economic conditions and the requirements of the financial covenants. To maintain or adjust the capital structure, the Company may adjust the dividend payment to shareholders, return capital to shareholders or issue new shares. The Company monitors capital using a gearing ratio, which is net debt divided by total capital plus net debt. The Company includes within net debt, interest bearing loans and borrowings less cash and cash equivalents.

Particulars	As at 31st March, 2023	As at 31st March, 2022
Equity Share Capital (Note-14)	1,025.48	1,025.48
Other Equity (Note-15)	5,147.07	4,453.49
Total Equity (A)	6,172.55	5,478.97
Non-Current Borrowings (Note-16)	901.38	1,082.74
Current Borrowings (Note-19)	2,620.04	2,339.52
Total Debts (B)	3,521.42	3,422.25
Total Equity and Debts (C=A+B)	9,693.97	8,901.22
Gearing Ratio (D=B/C)	0.36	0.38

In order to achieve this overall objective, the Company's capital management, amongst other things, aims to ensure that it meets financial covenants attached to the interest-bearing loans and borrowings that define capital structure requirements. Breaches in meeting the financial covenants would permit the bank to immediately call loans and borrowings. There have been no breaches in the financial covenants of any interest-bearing loans and borrowing in the current year and previous year.



41 Based on the information available, as identified by the management there are certain vendors who have confirmed that they are covered under the Micro, Small and Medium Enterprises Development Act, 2006. Disclosures relating to dues of Micro and Small enterprises under section 22 of 'The Micro, Small and Medium Enterprises Development Act, 2006, are given below:

Particulars	As at 31st March 2023	As at 31st March 2022
The principal amount and the interest due thereon remaining unpaid to any supplier as at the end of accounting years.		
- Principal amount due to micro and small enterprises	143.35	210.53
- Interest due on above	15.34	6.52
The amount of interest paid by the buyer in terms of section 16, of the Micro Small and Medium Enterprise Development Act, 2006 along with the amounts of the payment made to the supplier beyond the appointed day during the year.	Nil	Nil
The amount of interest due and payable for the period of delay in making payment (which have been paid but beyond the appointed day during the year) but without adding the interest specified under Micro Small and Medium Enterprise Development Act, 2006.	3.74	Nil
The amount of interest accrued and remaining unpaid at the end of each accounting year, and	15.34	6.52
The amount of further interest remaining due and payable even in the succeeding periods, until such date when the interest dues as above are actually paid to the small enterprise for the purpose of disallowance as a deductible expenditure under Section 23 of the Micro Small and Medium Enterprise Development Act, 2006.	15.34	6.52

42 Group information

Information about subsidiaries

S. No.	Principal Activities	% Equity Interest		Method accounting investment	of of
		As at 31 March 2023	As at 31 March 2022		
1	Trading of Capsules	99.97%	99.97%	Cost	
2	Trading of Capsules	100.00%	100.00%	Cost	

43 The Company incurred Rs. 8.83 lakhs (31st March 2022-Rs. 16.51 lakhs) for the year ended March 31, 2023 towards expenses relating to short-term leases.



44 Movement of Liabilities covered under Financing Activities as per IND AS - 7 - "Statement of Cash Flows" is as follows:

Particulars	Borrowings	Lease Liabilities	Interest accrued but not due
Balance as on 31st March 2021	4,913.22	68.82	10.88
Cash Flow movement	(1,503.53)	(22.66)	(329.78)
Non Cash movement	-		
- Interest Expense	-		348.88
- Unwinding charges on preference shares	13.28	-	(13.28)
- Others	(0.71)	-	-
Balance as on 31st March 2022	3,422.27	46.16	16.70
Cash flows movement:			
- Proceeds/(repayment) of liabilities	78.37	(52.60)	(400.31)
Non Cash movement	-		
- Interest Expense	-		416.75
- Initial Recognition of Lease Liabilities	-		
- Unwinding charges on preference shares	15.30	163.92	(15.30)
- Others	5.49		(3.14)
Balance as on 31st March 2023	3,521.42	157.48	14.70

45 Analytical Ratios

The following reflects the	ratios and the dat	a used in its compu	tation:			
Particulars	Numerator	Denominator	Ra	itios	% Change	Reason for Varriance
			31-Mar-23	31-Mar-22		
Current Ratio	Current Assets	Current Liabilities	1.19	1.02	16.02%	Due to increase in Current Assets and decease in Current Liabilites
Debt-Equity Ratio	Total debt	Shareholder's Equity	0.57	0.62	-8.66%	Due to reduction of Debts.
Debt Service Coverage Ratio	Earnings available for debt service	Debt Service	0.51	0.49	5.56%	Due to increase in EBITA and decrease in debts.
Return on equity Ratio	Net Profits after taxes	Avg. Shareholder's Equity	0.11	0.12	-8.62%	Due to inrease in net profit after tax and increase in shareholder's equity
Inventory Turnover Ratio	Sales	Average Inventory	9.99	10.98	-9.05%	Due to decrease in sales and increase in inventory.
Trade Receivable Turnover Ratio	Sales	Average Accounts Receivable	3.89	4.67	-16.83%	Due to increase in trade receivables.
Trade Payable Turnover Ratio	Purchases	Average Trade Payables	6.54	5.67	15.39%	Due to increase in trade payables.
Net Capital Turnover Ratio	Sales	Working Capital	24.45	147.27	-90.91%	Due to increase in working Capital.
Net Profit Ratio	Net Profit	Sales	0.06	0.06	7.16%	Due to increase in net profit after tax and sales.
Return on Capital Employed Ratio	Earning before interest and taxes	Capital Employed	0.22	0.28	-21.83%	
Return on Investment ratio	Return on Mutual fund	Average Investment in mutual fund	0.01	0.06	-84.14%	Due to decrease in Investment in mutual fund.



46 Capital Work in Progress Ageing:

Ageing for Capital work-in-progress as at March 31, 2023 is as follows:

Period	Less than 1 Year	1-2 years	2-3 years	More than 3 years	Total
Amount in Lakhs	0.02	-	-	0.70	0.72

Ageing for Capital work-in-progress as at March 31, 2022 is as follows:

Period	Less than 1 Year	1-2 years	2-3 years	More than 3 years	Total
Amount in Lakhs	174.36	-	-	0.70	175.06

^{*}Project execution plans are modulated basis capacity requirement assessment on an annual basis and all the projects are executed as per rolling annual plan.

47 Additional regulatory information required by Schedule III to be disclosed in the financial statements:

- i) The Company has no transaction and/or outstanding balance with companies struck off under section 248 of the Companies Act, 2013 or section 560 of the Companies Act, 1956 as identified to the extent of struck off companies details available on the public domain.
- ii) No proceedings have been initiated on or are pending against the Company for holding benami property under the Benami Transactions (Prohibition) Amendment Act, 2016 and rules made thereunder.
- iii) The Company has not been declared wilful defaulter by any bank or financial institution or government or any government authority.
- iv) The Company has complied with the number of layers prescribed under the Companies Act, 2013.
- v) There is no undisclosed income under the tax assessments under the Income Tax Act, 1961 for the year ending March 31, 2023 and March 31, 2022 which needs to be recorded in the books of account.
- vi) The Company has not traded or invested in crypto currency or virtual currency during the current or previous year.
- vii) Utilisation of borrowed funds and share premium:-
- a) The Company during the year has not advanced or loaned or invested funds to any other person(s) or entity(ies), including foreign entities (Intermediaries) with the understanding that the Intermediary shall directly or indirectly lend or invest in other persons or entities identified in any manner whatsoever by or on behalf of the Company (Ultimate Beneficiaries) or provide any guarantee, security or the like to or on behalf of the ultimate beneficiaries.
- b) The Company has not received any fund from any person(s) or entity(ies), including foreign entities (Funding Party) with the understanding (whether recorded in writing or otherwise) that the Company shall directly or indirectly lend or invest in other persons or entities identified in any manner whatsoever by or on behalf of the Funding Party (Ultimate Beneficiaries) or provide any guarantee, security or the like on behalf of the ultimate beneficiaries.
- viii) Borrowings obtained by the Company from banks and financial institutions have been applied for the purposes for which such loans were was taken.
- ix) All charges creation and satisfaction thereof are registered with ROC within the statutory period.
- 48 The Company having borrowing facility from banks on the basis of security of current assets, the amount shown in quarterly returns or statement were derived from the unaudited and provisional books of account. As regards the disclosure of discrepancies, if any, envisgaed to be disclosed as part of additional information were not made due to unfinished summary of reconciliation in this regards. However, the management of company do not foresee any reasons for material discrepancies nerertheless figures submitted in quarterly returns or statement were provisional and unaudited in nature and subject to reconcilation.
- 49 Interest Payable on MSMSE dues were earlier classified under Other Current Financial Liabilities. Since interest payable on MSME dues is statutory in nature, these are not financial instrumnets, accordingly, in order to give more appropriate presentation, the Compnay has reclassified previous year figures, amounting Rs. 6.52 lakhs, to Other Current Assets to conform current year classification.

The Accompanying notes are an integral part of these standalone financial statements

As per our report attached of even date

For and on behalf of Board of Directors

For Singhi & Co.

Chartered Accountants ICAI Firm Registration No. 302049E

Bimal Kumar Sipani

Partner

Membership No. 088926

Anil Khaitan

Chairman Cum Managing Director DIN No. 00759951

Satyendu Pattnaik Company Secretary

Mem No.: F7736

Harish Pal Kumar Director DIN No. 01826010

Pawan Rathi Chief Financial Officer

Place: New Delhi Date: 29th May, 2023



INDEPENDENT AUDITOR'S REPORT

To the Members of Sunil Healthcare Limited

Report on the Audit of the Consolidated Financial Statements

Opinion

We have audited the accompanying consolidated financial statements of Sunil Healthcare Limited ("the Parent Company") and its subsidiaries (the Parent Company and its subsidiaries together referred to as "the Group"), which comprise the Consolidated Balance Sheet as at March 31, 2023, the Consolidated Statement of Profit and Loss including Other Comprehensive Income, the Consolidated Statement of Changes in Equity and the Consolidated Cash Flow Statement for the year ended on that date, and a summary of the significant accounting policies and other explanatory information (hereinafter referred to as "the consolidated financial statements").

In our opinion and to the best of our information and according to the explanations given to us, the aforesaid consolidated financial statements give the information required by the Companies Act, 2013 (the "Act") in the manner so required and give a true and fair view in conformity with accounting principles generally accepted in India, of the consolidated state of affairs of the Group as at March 31, 2023, the consolidated profit, consolidated total comprehensive income, consolidated changes in equity and its consolidated cash flows for the year ended on that date.

Basis for Opinion

We conducted our audit of the consolidated financial statements in accordance with the Standards on Auditing (SAs), as specified under section 143(10) of the Act. Our responsibilities under those Standards are further described in the 'Auditor's Responsibilities for the Audit of the Consolidated Financial Statements' section of our report. We are independent of the Group in accordance with the 'Code of Ethics' issued by the Institute of Chartered Accountants of India together with the ethical requirements that are relevant to our audit of the financial statements under the provisions of the Act and the Rules thereunder, and we have fulfilled our other ethical responsibilities in accordance with these requirements and the Code of Ethics. We believe that the audit evidence we have obtained is sufficient and appropriate to provide a basis for our audit opinion on the consolidated financial statements.

Key Audit Matters

Key audit matters are those matters that, in our professional judgment, were of most significance in our audit of the consolidated financial statements for the financial year ended March 31, 2023. These matters were addressed in the context of our audit of the consolidated financial statements as a whole, and in forming our opinion thereon, and we do not provide a separate opinion on these matters. We have determined the matters described below to be the key audit matters to be communicated in our report. The components are not required to audit in their respective countries. Therefore, key audit matters reported below by us is included in the audit report on standalone financial statement of parent company audited by us.

S.N.	Key Audit Matter	Auditor's Response
1	Revenue Recognition	How our audit addressed the key audit matter:
	The accounting policies for revenue recognition are set out in Note 1.7.H to the consolidated financial statements of the Company and revenue streams have been disclosed in Note 25 to the consolidated financial statements. We have identified sales cut-off to be significant because of the high volume of transactions and the varying sales, contractual, commercial and billing terms. Revenue recognition is susceptible to the higher risk that the revenue is recognized when the control of goods has not been transferred to the customers.	We assessed the overall sales process and the relevant systems and the design of controls over the capture and recording of revenue transactions. We have tested the effectiveness of controls on the processes related to revenue recognition relevant to our audit. We performed sample testing on revenue and checked that the revenue recognition criteria are appropriately applied. We have also performed cut-off tests to ensure the Company has complied with proper cut-off procedures and revenue is recognized in the appropriate accounting period. We found the Company's revenue recognition to be consistent with its accounting policy. We are satisfied that the Company's revenue has been appropriately recognized and in the relevant accounting period.

S.N.	Key Audit Matter	Auditor's Response
2.	Valuation of inventories	How our audit addressed the key audit matter:
	We refer to Note 1.7.I and 6 to the consolidated financial statements. The assessment of impairment of inventories involves significant estimation uncertainty, subjective assumptions and the application of significant judgment. Reviews are made periodically by management on inventories for obsolescence and decline in net realizable value below cost. Allowances are recorded against the inventories for any such declines based on historical obsolescence and slow-moving history. Key factors considered include the nature of the stock, its ageing and turnover rate.	We have analyzed the ageing of the inventories, reviewed the historical trend on whether there were significant inventories written off or reversal of the allowances for inventory obsolescence. We conducted a detailed discussion with the key management and considered their views on the adequacy of allowances for inventory obsolescence considering the current economic environment. We have also reviewed the subsequent selling prices in the ordinary course of business and compared against the carrying amounts of the inventories on a sample basis at the reporting date. We found management's assessment of the allowance for inventory obsolescence to be reasonable based on available evidence.

Other Information

The Parent Company's Board of Directors is responsible for the other information. The other information comprises the information included in the Annual report, but does not include the consolidated financial statements and our auditor's report thereon. We have obtained all other information prior to the date of this auditor's report.

Our opinion on the consolidated financial statements does not cover the other information and we do not express any form of assurance conclusion thereon.

In connection with our audit of the consolidated financial statements, our responsibility is to read the other information and, in doing so, consider whether the other information is materially inconsistent with the consolidated financial statements or our knowledge obtained in the audit or otherwise appears to be materially misstated. If, based on the work we have performed, we conclude that there is a material misstatement of this other information, we are required to report that fact. We have nothing to report in this regard.

Responsibilities of Management for the Consolidated Financial Statements

The Parent Company's Board of Directors is responsible for the preparation and presentation of these consolidated financial statements in terms of the requirements of the Act that give a true and fair view of the consolidated financial position, consolidated financial performance, consolidated cash flows and consolidated changes in equity of the Group in accordance with the accounting principles generally accepted in India, including the Indian Accounting Standards specified under Section 133 of the Act, read with the Companies (Indian Accounting Standards) Rules, 2015 as amended. The respective Board of Directors of the companies included in the Group and associates are responsible for maintenance of adequate accounting records in accordance with the provisions of the Act for safeguarding of the assets of the respective companies included in the Group and for preventing and detecting frauds and other irregularities; selection and application of appropriate accounting policies; making judgments and estimates that are reasonable and prudent; and the design, implementation and maintenance of adequate internal financial controls, that were operating effectively for ensuring the accuracy and completeness of the accounting records, relevant to the preparation and presentation of the consolidated financial statements that give a true and fair view and are free from material misstatement, whether due to fraud or error, which have been used for the purpose of preparation of the consolidated financial statements by the Directors of the Parent Company, as aforesaid.

In preparing the consolidated financial statements, the respective Board of Directors of the companies included in the Group are responsible for assessing the ability of each company to continue as a going concern, disclosing, as applicable, matters related to going concern and using the going concern basis of accounting unless management either intends to liquidate the Company or to cease operations, or has no realistic alternative but to do so.

SUNLOC

SUNIL HEALTHCARE LIMITED

The respective Board of Directors of the companies included in the Group are also responsible for overseeing the financial reporting process of the companies included in the Group.

Auditor's Responsibilities for the Audit of the Consolidated Financial Statements

Our objectives are to obtain reasonable assurance about whether the consolidated financial statements as a whole are free from material misstatement, whether due to fraud or error, and to issue an auditor's report that includes our opinion. Reasonable assurance is a high level of assurance, but is not a guarantee that an audit conducted in accordance with SAs will always detect a material misstatement when it exists. Misstatements can arise from fraud or error and are considered material if, individually or in the aggregate, they could reasonably be expected to influence the economic decisions of users taken on the basis of these consolidated financial statements.

As part of an audit in accordance with SAs, we exercise professional judgment and maintain professional skepticism throughout the audit. We also:

- Identify and assess the risks of material misstatement of the consolidated financial statements, whether due to fraud or error,
 design and perform audit procedures responsive to those risks, and obtain audit evidence that is sufficient and appropriate
 to provide a basis for our opinion. The risk of not detecting a material misstatement resulting from fraud is higher than for
 one resulting from error, as fraud may involve collusion, forgery, intentional omissions, misrepresentations, or the override
 of internal control.
- Obtain an understanding of internal control relevant to the audit in order to design audit procedures that are appropriate in the circumstances. Under section 143(3)(i) of the Act, we are also responsible for expressing our opinion on whether the Group has adequate internal financial controls system in place and the operating effectiveness of such controls.
- Evaluate the appropriateness of accounting policies used and the reasonableness of accounting estimates and related disclosures made by management.
- Conclude on the appropriateness of management's use of the going concern basis of accounting and, based on the audit evidence obtained, whether a material uncertainty exists related to events or conditions that may cast significant doubt on the ability of the Parent Company and its subsidiaries to continue as a going concern. If we conclude that a material uncertainty exists, we are required to draw attention in our auditor's report to the related disclosures in the consolidated financial statements or, if such disclosures are inadequate, to modify our opinion. Our conclusions are based on the audit evidence obtained up to the date of our auditor's report. However, future events or conditions may cause the Group to cease to continue as a going concern.
- Evaluate the overall presentation, structure and content of the consolidated financial statements, including the disclosures, and whether the consolidated financial statements represent the underlying transactions and events in a manner that achieves fair presentation.
- Obtain sufficient appropriate audit evidence regarding the financial information of such entities or business activities within the Group to express an opinion on the consolidated financial statements, of which we are the independent Auditors. For the other entities included in the consolidated financial statements, financial statement of which have been certified by the management and therefore management remain responsible for the direction, supervision and preparation of the financial statements. We remain solely responsible for our audit opinion based on management certified account and such other information provided to us. Our responsibilities in this regard are further described in the section titled 'Other Matters' in this audit report.

Materiality is the magnitude of misstatements in the consolidated financial statements that, individually or in aggregate, makes it probable that the economic decisions of a reasonably knowledgeable user of the consolidated financial statements may be influenced. We consider quantitative materiality and qualitative factors in (i) planning the scope of our audit work and in evaluating the results of our work; and (ii) to evaluate the effect of any identified misstatements in the consolidated financial statements.

SUNIL HEALTHCARE LIMITED

We communicate with those charged with governance of the Parent Company regarding, among other matters, the planned scope and timing of the audit and significant audit findings, including any significant deficiencies in internal control that we identify during our audit.

We also provide those charged with governance with a statement that we have complied with relevant ethical requirements regarding independence, and to communicate with them all relationships and other matters that may reasonably be thought to bear on our independence, and where applicable, related safeguards.

From the matters communicated with those charged with governance, we determine those matters that were of most significance in the audit of the consolidated financial statements for the financial year ended March 31, 2023 and are therefore the key audit matters. We describe these matters in our auditor's report unless law or regulation precludes public disclosure about the matter or when, in extremely rare circumstances, we determine that a matter should not be communicated in our report because the adverse consequences of doing so would reasonably be expected to outweigh the public interest benefits of such communication.

Other Matter

We did not audit the financial statements of two foreign subsidiary companies for the year ended March 31, 2023, whose financial statements include total assets of Rs. 513 Lakhs as at March 31, 2023, total revenues from operations of Rs. 211 lakhs, total net Profit/(loss) after tax of Rs. (30) Lakhs, total comprehensive income of Rs. (90) Lakhs and net cash inflows of Rs. 34 Lakhs for the year ended on that date included in the consolidated financial statements. There is no requirement of audit under the regulation of respective countries of their incorporation. These financial statements have been prepared, converted into reporting currency and certified by the management and our opinion on financial statements, in so far as it relates to amount and disclosures in respect of these foreign subsidiary companies, is based solely on the financial statements prepared, converted and certified by the management. These Financial Statements are not material to the Group.

The comparative financial information of the Group for the year ended March 31, 2022 are based on the previously issued financial statements prepared in accordance with the Accounting Standards referred in section 133 of the Companies Act'2013 audited by the predecessor auditor whose report for the year ended March 31, 2022 dated May 06, 2022 expressed an unmodified opinion on those financial statements.

Our opinion above on the consolidated financial statements, and our report on Other Legal and Regulatory Requirements below, is not modified in respect of the above matters with respect to our reliance on the work done and other financial information certified by the management.

Report on Other Legal and Regulatory Requirements

- 1) As required by the companies (Auditor's Report) Order, 2020 ("the Order") issued by the Central Government of India in terms of Section 143(11) of the Act, the matters specified in paragraphs 3 and 4 of the Order are not applicable to the consolidated financial statement.
- 2) As required by Section 143(3) of the Act, based on our audit and on the consideration of report of the other auditors on separate financial statements and the other financial information of subsidiaries, as noted in the other matter paragraph, we report, to the extent applicable, that:
 - a) We have sought and obtained all the information and explanations which to the best of our knowledge and belief were necessary for the purposes of our audit of the aforesaid consolidated financial statements;
 - b) In our opinion, proper books of account as required by law relating to preparation of the aforesaid consolidated financial statements have been kept so far as it appears from our examination of those books and report to our auditors;

SUNIL HEALTHCARE LIMITED

- c) The Consolidated Balance Sheet, the Consolidated Statement of Profit & Loss including Other Comprehensive Income, the Consolidated Statement of Changes in Equity and the Consolidated Cash Flow Statement dealt with by this Report are in agreement with the books of account maintained for the purpose of preparation of the consolidated financial statements;
- d) In our opinion, the aforesaid consolidated financial statements comply with the Indian Accounting Standards (Ind AS) specified under Section 133 of the Act;
- e) On the basis of the written representations received from the Directors of the Parent Company as on March 31, 2023 taken on record by the Board of Directors of the Parent Company, none of the Directors of the Parent company is disqualified as on March 31, 2023 from being appointed as a director in terms of Section 164(2) of the Act;
- f) With respect to the adequacy and the operating effectiveness of the internal financial controls with reference to these consolidated financial statements of the Parent company and its subsidiary companies, since none of the subsidiary companies are incorporated in India, no separate report is being issued with reference to these consolidated financial statements of the Parent Company. Also refer Annexure B to the independent auditors' report dated May 29, 2023 issued on the standalone financial statements of the Parent Company regarding internal financial controls with respect to standalone financial statements;
- g) With respect to the other matters to be included in the Auditor's Report in accordance with Rule 11 of the Companies (Audit and Auditors) Rules, 2014, as amended, in our opinion and to the best of our information and according to the explanations given to us and based on the consideration of the separate financial statements of subsidiary companies as also the other financial information of the subsidiaries as described in the Other matter) paragraph:
 - The consolidated financial statements disclose the impact of pending litigations on its consolidated financial position of the Group in its consolidated financial statements – Refer Note 33 to the consolidated financial statements;
 - ii. The Group did not have any material foreseeable losses in long-term contracts including derivative contracts;
 - iii. There has been no delay in transferring amounts, required to be transferred, to the Investor Education and Protection Fund by the Group.
 - iv. (A)The managements of the Parent Company has represented that, to the best of their knowledge and belief, as disclosed in the Note 46 to the Consolidated Financial Statements, no funds have been advanced or loaned or invested (either from borrowed funds or share premium or any other sources or kind of funds) during the year by the Company to or in any other persons or entities, including foreign entities («Intermediaries»), with the understanding, whether recorded in writing or otherwise, that the Intermediaries shall, whether, directly or indirectly lend or invest in other persons or entities identified in any manner whatsoever by or on behalf of the Company («Ultimate Beneficiaries») or provide any guarantee, security or the like on behalf of the Ultimate Beneficiaries

(B)The managements of the Parent Company has represented, that, to the best of their knowledge and belief, as disclosed in the Note 46 to the Consolidated Financial Statements, no funds have been received by the Company from any persons or entities, including foreign entities («Funding Parties») during the year, with the understanding, whether recorded in writing or otherwise, that the Company shall, whether, directly or indirectly, lend or invest in other persons or entities identified in any manner whatsoever by or on behalf of the Funding Party («Ultimate Beneficiaries») or provide any guarantee, security or the like on behalf of the Ultimate Beneficiaries; and

SUNIL HEALTHCARE LIMITED

- c) Based on such audit procedures, we have considered reasonable and appropriate in the circumstances, nothing has come to our notice that has caused us to believe that the representations under sub-clause (iv)(A) and (iv)(B) contain any material mis-statement.
- h) The Parent Company has not declared/paid any dividend during the year therefore reporting regarding compliance of section 123 of the Companies Act, 2013 is not applicable.
- i) Proviso to Rule 3(1) of the Companies (Accounts) Rules, 2014 for maintaining books of account using accounting software which has a feature of recording audit trail (edit log) facility is applicable to the Company with effect from April 1, 2023, and accordingly, reporting under Rule 11(g) of Companies (Audit and Auditors) Rules, 2014 is not applicable for the financial year ended March 31, 2023.
- j) In our opinion and according to the information and explanations given to us, the remuneration paid/provided during the year by the Parent Company to its directors is in accordance with the provisions of section 197 of the Act;

For Singhi & Co. Chartered Accountants Firm Reg. No. 302049E

Bimal Kumar Sipani Partner Membership No. 088926

UDIN: 23088926BGXBBZ3514

Place: Noida (Delhi-NCR)

Date: 29th May 2023



Consolidated Balance Sheet as at 31st March, 2023 (All amounts are in Rupees lakhs, unless otherwise stated)

Particulars	Notes	As at 31st Mar 2023 (Consolidated)	As at 31st Mar 2022 (Consolidated)
Assets			
Non-current assets			
Property, Plant and Equipment	2(i)	5,473.33	5521.259
Capital work-in-progress		0.72	175.06
Right of Use Assets	2(ii)	1,557.63	1458.843
Other Intangible assets	2(iii)	12.27	16.79
Financial Assets			
(i) Investments	3	-	103.27
(ii) Other financial assets	4	199.37	99.28
Other non-current assets	5	25.03	113.96
Total Non-Current Assets		7,268.35	7,488.46
Current assets			
Inventories	6	1,360.43	1,105.49
Financial Assets			
(i)Trade receivables	7	2,841.04	1,889.18
(ii)Cash and cash equivalents	8	58.67	26.60
(iii) Bank balance other than (ii) above	9	334.93	319.26
(v) Other financial assets	10	26.74	23.49
Current Tax Assets (net)	11	-	3.84
Other current assets	12	188.87	112.81
Total Current Assets		4,810.68	3,480.67
Total Assets EQUITY AND LIABILITIES		12,079.03	10,969.13
Equity			
Equity Share Capital	13	1,025.48	1025.48
Other Equity	14	4,574.21	3970.007
Total Equity attributable to holders of the Company		5,599.69	4,995.49
Liabilities			
Non-current liabilities			
Financial liabilities			
(i) Borrowings	15	901.38	1,082.74
(ii) Lease Liabilities		79.25	21.75
Provisions	16	160.46	207.31
Deferred tax liabilities (Net)	17	789.79	680.69
Total Non-Current Liabilities		1,930.88	1,992.49
Current liabilities			
Financial liabilities			
(i) Borrowings	18	2,620.04	2,339.52
(ii) Trade payables	19		
Total Outstanding dues of micro enterprises and small enterprises		143.35	213.61
Total Outstanding dues other than micro enterprises and small enterprises		1,331.79	649.74
(iii) Lease Liabilities		78.23	24.41
(iv) Other financial labilities	20	28.99	61.92
Other current liabilities	21	183.41	558.49
Current tax liabilities (Net)	22	52.58	24.75
Provisions	23	110.07	108.71
Total Current Liabilities		4,548.46	3,981.15
Total Equity and Liabilities		12,079.03	10,969.13
Significant Accounting Policies and Other Notes on Consolidated Financials Statements.	1 -46		
The accompanying Notes are an integral part of the Consolidated Financial Statements.			

As per our report attached of even date

For and on behalf of Board of Directors

For Singhi & Co.

Chartered Accountants

ICAI Firm Registration No. 302049E

Bimal Kumar Sipani

Membership No. 088926

Place: New Delhi Date: 29th May, 2023 **Anil Khaitan** Chairman Cum Managing Director

DIN No. 00759951

Satyendu Pattnaik Company Secretary Mem No.: F7736 Harish Pal Kumar Director DIN No. 01826010

Pawan Rathi

Chief Financial Officer



Consolidated Statement of Profit & Loss for the year ended 31st March, 2023 (All amounts are in Rupees lakhs, unless otherwise stated)

Particulars	Notes	As on 31st, March 2023 (Consolidated)	As on 31st March 2022 (Consolidated)
INCOME		,	, , , , , , , , , , , , , , , , , , , ,
I. Revenue from Operations	24	11,049.10	11,916.41
II. Other Income	25	449.64	167.55
III. Total Income (I+II)		11,498.74	12,083.96
IV. EXPENSES			
Cost of Materials Consumed	26	4,984.14	4,290.14
Purchases of Stock in Trade		16.83	39.99
Changes in Inventories of Finished goods and Work-in-progress	27	(279.67)	515.15
Employee Benefits Expense	28	1,477.71	1,418.97
Finance Costs	29	416.75	348.88
Depreciation and Amortization expense	29.1	701.18	630.73
Other Expenses	30	3,233.47	3,913.63
Total Expenses (IV)		10,550.41	11,157.49
V. Profit/(Loss) before Tax (III-IV)		948.33	926.474
VI. Tax Expenses: (1) Current Tax Current Year For earlier year (2) Deferred Tax		169.44 - 110.68	156.00 0.46 127.95
VII. Profit/(Loss) for the year (V-VI)		668.21	642.06
VIII. Other Comprehensive Income (A) Items that will not be reclassified to profit & loss Remeasurement of defined benefit plan Tax relating to above item (B) Items that will be reclassified to profit & loss Total Other Comprehensive Income for the year		(5.69) 1.58 (59.90) (64.01)	(8.27) 2.30 (12.33) (18.30)
IX. Total Comprehensive Income for the year (VII+VIII)		604.20	623.76
Earnings per Equity Share (nominal value of share is Rs. 10/-) Basic & Diluted (in Rs.)	31	6.52	6.26
Significant Accounting Policies and Other Notes on Consolidated	1 -46		

Significant Accounting Policies and Other Notes on Consolidated Financials Statements.

The accompanying Notes are an integral part of the Consolidated Financial Statements.

As per our report attached of even date

For Singhi & Co. Chartered Accountants ICAI Firm Registration No. 302049E

Bimal Kumar Sipani Partner Membership No. 088926

Place: New Delhi Date: 29th May, 2023 For and on behalf of Board of Directors

Anil Khaitan Chairman Cum Managing Director DIN No. 00759951

Satyendu Pattnaik Company Secretary Mem No.: F7736 Harish Pal Kumar Director DIN No. 01826010

Pawan Rathi Chief Financial Officer



Consolidated Statement of Cash Flows for the year ended 31st March, 2023 (All amounts are in Rupees lakhs, unless otherwise stated)

	Particulars	Consolidated For the Period ended 31st March 2023	Consolidated For the year ended 31st Mar 2022
١.	Cash Flow From Operating Activities		
	Profit before Tax from continued business	948.33	926.47
	Adjustment for :		
	Finance Costs	416.75	348.88
	Depreciation and Amortization Expenses	701.18	630.73
	Reversal of provision for expected credit loss	(20.78)	(41.93)
	Sundry balances written off	13.44	150.54
	Net (Gain)/Loss on sale of Property ,Plant and Equipment	(8.98)	0.13
	Interest Income	(21.10)	(21.63
	Gain on fair valuation of mutual fund	0	(0.94
	Gain on sale of Mutual Fund measured at fair value	(0.49)	(5.33
	Bad Debts written off	31.81	319.34
	Unspent liabilities written back	(261.17)	(26.57)
	Unrealised (gain)/loss foreign currency transactions and translation/FCTR	(113.38)	(26.93
	Operating profit before working capital changes	1685.60	2252.76
	Changes in working Capital:		
	(Increase)/Decrease in Inventories	(254.94)	267.39
	(Increase)/Decrease in Trade and other Receivables	(992.78)	195.46
	Increase /(Decrease) in Trade and other payable	446.65	(345.14
	Cash generation from Operation	884.54	2370.47
	Refund/(Payment) of Direct Taxes	(137.77)	(119.15
	Net Cash generated/ (used) - Operating Activities	746.77	2251.32
3.	Cash Flow from Investing Activities		
	Purchase of Property, Plant and Equipment & Intangible Assets including CWIP	(420.08)	(904.01)
	Sale of Property, Plant and Equipment	72.31	1.96
	Investment in Mutual Funds	0	(100.00)
	Sale of Mutual Funds	103.76	110.33
	Movement in Term Deposits	(115.67)	453.36
	Interest Received	19.52	14.40
	Net Cash Generated/ (Used) - Investing Activities	(340.16)	(423.96)
	Cash Flow from Financing Activities		
	Receipts from Non Current Borrowings	370.50	314.00
	Repayment of Non Current Borrowings	(463.68)	(500.77)
	Loan repaid to Director	(157.00)	(363.00)
	Receipts/(Repayment) of Current Borrowings (Net)	328.55	(953.75)
	Payment of lease liability	(52.60)	(22.66
	Finance Cost Paid	(400.31)	(329.78
	Net Cash Generated/ (Used) - Financing Activities	(374.54)	(1855.96
	Net Increase/ (Decrease) in Cash and Cash Equivalents (A+B+C)	32.07	(28.597)
	Add: Opening Cash and Cash Equivalents	26.60	55.20
	Closing Cash and Cash Equivalents	58.67	26.60
	Components of Cash & Cash equivalents		
	Cash in hand	1.12	3.01
	Balances with Schedule Banks		
	In Current Accounts	57.55	23.59
		58.67	26.60

a) The above Statement of Cash Flows has been prepared under the "Indirect Method" as set out in Ind AS – 7 "Statement of Cash Flows"

As per our report attached of even date

For and on behalf of Board of Directors

For Singhi & Co.

Chartered Accountants

ICAI Firm Registration No. 302049E

Bimal Kumar Sipani

Membership No. 088926

Place: New Delhi Date: 29th May, 2023 **Anil Khaitan** Chairman Cum Managing Director DIN No. 00759951

Satyendu Pattnaik Company Secretary Mem No.: F7736 Harish Pal Kumar Director DIN No. 01826010

Pawan Rathi Chief Financial Officer



Consolidated Statement of Change in Equity for the year ended 31st March 2023

(All amounts are in rupees lakhs, unless otherwise stated)

	As at 31st March 2023		As at 31st M	arch 2022
	No. of Shares	Amount	No. of Shares	Amount
(a) Equity Share Capital & Reconciliation of number of shares outstanding at the beginning and end of the year:				
Balance at the beginning of the year	10,254,750	1,025.48	10,254,750	1,025.48
Changes in equity share capital due to prior period errors	-	-	-	-
Changes in equity share capital during the year	-	-	-	-
Balance at the end of the reporting period	10,254,750	1,025.48	10,254,750	1,025.48

(b) Other Equity

Particulars	Reserves a	nd Surplus	Other Compre	Total		
	Capital Redemption Reserve	Retained earnings	Revaluation Reserve on Leasehold Land (Right of Use Assets)	Foreign Currency Transalation Reserve		
Balance at April 1, 2021*	7.50	3,080.00	294.63	(35.88)	3,346.25	
Profit/(Loss) for the year		642.06	-		642.06	
Other Comprehensive Income for the year		(5.97)	-	(12.33)	(18.30)	
Total Comprehensive Income for the year	-	636.09	-	(12.33)	623.76	
Balance at March 31, 2022*	7.50	3,716.09	294.63	(48.21)	3,970.01	
Profit/(Loss) for the year	-	668.21			668.21	
Other Comprehensive Income for the year	-	(4.11)	-	(59.90)	(64.01)	
Total Comprehensive Income for the year	-	664.10	-	(59.90)	604.20	
Balance at March 31, 2023	7.50	4,380.19	294.63	(108.11)	4,574.21	

^{*}There has been no changes due to prior period errors.

Capital Redemption Reserve: It represents the redemption of Preference Shares and can be utilized in accordance with the provisions of the Companies Act, 2013.

Retained Earnings: Retained earnings are profits earned by the Group after transfer to general reserve and payment of dividend to shareholders.

Revaluation Reserve on Leasehold Land (Right of Use Assets): It respresents gain on revaluation of leasehold land (refer note no. 36 (B) (i).

As per our report attached of even date

For and on behalf of Board of Directors

For Singhi & Co.

Chartered Accountants ICAI Firm Registration No. 302049E

Bimal Kumar Sipani

Partner

Membership No. 088926

Place: New Delhi Date: 29th May, 2023 **Anil Khaitan** Chairman Cum Managing Director DIN No. 00759951

Satyendu Pattnaik Company Secretary Mem No.: F7736 **Harish Pal Kumar** Director DIN No. 01826010

Pawan Rathi Chief Financial Officer

SUNIL HEALTHCARE LIMITED

Notes to Consolidated Financial Statements for the year ended 31st March 2023 (All amounts are in Rupees lakhs, unless otherwise stated)

1.1 Reporting Entity

Sunil Healthcare Limited referred as "the Company" or "the Parent Company" is domiciled in India. The registered office of the Company is at 38E/252A, Vijay Tower, Shahpurjat, New Delhi. Equity shares of the Company are listed in India on the BSE Limited and the Calcutta stock exchange.

The Company has manufacturing plant in Alwar (Rajasthan), India . The Company is a manufacturer of Empty Hard Gelatin , HPMC Capsule Shells & Ayurvedic Medicines.

1.2 Significant Accounting Policies

Accounting Policies have been consistently applied except where a newly issued accounting standards is initially adopted or a revision to an existing accounting standard.

1.3 Status of Compliance

The financial statements of the Company have been prepared in accordance with Indian Accounting Standards (Ind AS) prescribed under section 133 of the Companies Act 2013, read with Companies (Indian Accounting Standard) Rules, 2015 as amended time to time.

Accounting Policies have been consistently applied except where a newly issued Ind AS is initially adopted or a revision to an existing accounting standard required a change in the accounting policy hitherto in use.

The Board of Directors approved the financial statements for the year ended March 31, 2023 and authorised for issue on May 29, 2023. However, the shareholders of the Company have the power to amend the Financial Statements after the issue.

1.4 Basis of Consolidation

The Consolidated Ind AS Financials Statements incorporate the financial Statements of the Company and entities controlled by the Company. Control is achieved when only if the Group:

- Has power over the investee:
- Is exposed or has rights to variable return from its involvement with the investee, and
- Has the ability to use its power over the investee to affect its returns.

The Group reassesses whether or not it controls an investee, if facts and circumstances indicate that there are changes to one or more of the three elements of control listed above.

When the Group has less than a majority of the voting or similar rights of an investee, the Company considers all relevant facts and circumstances in assessing whether it has power over an investee, including:

- The contractual arrangement with the other vote holders of the investee.
- Rights arising from other contractual arrangements.
- The Group's voting rights and potential voting rights
- The size of the Parent Company's holding of voting rights relative to the size and dispersion of the holdings of the other voting rights holders.

Consolidation of a subsidiary begins when the Group obtains control over the subsidiary and ceases when the Group loses control of the subsidiary. Assets, liabilities, income and expenses of a subsidiary acquired or disposed of during the year are included in the Consolidated Consolidated financial Statements from the date the Group gains control until the date the Group ceases to control the subsidiary.

Consolidated financial Statements are prepared using uniform accounting policies for like transactions and other events in similar circumstances. If a member of the Group uses accounting policies other than those adopted in the financial Statements for like transactions and events in similar circumstances, appropriate adjustments are made to that Group member's financial Statements in preparing the Consolidated financial Statements to ensure conformity with the Group's accounting policies. The financial Statements of all entities used for the purpose of consolidation are drawn up to same reporting date as that of the Company, i.e., year ended on March 31.

SUNIL HEALTHCARE LIMITED

Consolidation procedure:

(a) Combine like items of assets, liabilities, equity, income, expenses, other comprehensive income and cash flows of the parent with those of its subsidiaries. For this purpose, income and expenses of the subsidiary are based on the amounts of the assets and liabilities recognised in the Consolidated Financial Statements at the acquisition date.

(b) Offset (eliminate) the carrying amount of the parent's investment in each subsidiary and the parent's portion of equity of each subsidiary. Business combinations policy explains how to account for any related goodwill.

(c) Eliminate in full intra group assets and liabilities, equity, income, expenses and cash flows relating to transactions between entities of the Group (profits or losses resulting from intra group transactions that are recognised in assets, such as inventory and fixed assets, are eliminated in full). Intra group losses may indicate an impairment that requires recognition in the Consolidated financial Statements. Appropriate adjustments for deferred taxes are made for temporary differences that arise from the elimination of unrealised profits and losses from intra group transactions or undistributed earnings of Group's entity included in consolidated profit and loss, if any.

1.5 Basis of preparation

The financial statements have been prepared under the historical cost convention on accrual basis except for the followings:

- Non-current borrowings are initially measured at amortized cost.
- Investments other than investment in subsidiaries are measured at fair value at each reporting date.
- Derivative instruments are measured at fair value
- Defined benefit plans and Other long-term employee benefits are measured at fair value at each reporting date.
- Revaluation of leasehold land (Right of use assets)

Fair value is the price that would be received to sell an asset or paid to transfer a liability in an orderly transaction between market participants at the measurement date, regardless of whether that price is directly observable or estimated using another valuation technique. In estimating the fair value of an asset or a liability, the Company takes into account the characteristics of the asset or liability, if market participants would take those characteristics into account when pricing the asset or liability at the measurement date. Fair value for measurement and/or disclosure purposes in these financial statements is determined on such a basis, except for leasing transactions that are within the scope of Ind AS 116 – Leases, and measurements that have some similarities to fair value but are not fair value, such as net realisable value in Ind AS 2 – Inventories or value in use in Ind AS 36 – Impairment of Assets.

In addition, for financial reporting purposes, fair value measurements are categorised into Level 1, 2 or 3 based on the degree to which the inputs to the fair value measurements are observable and the significance of the inputs to the fair value measurement in its entirety, which are described as follows:

- Level 1: inputs are quoted prices (unadjusted) in active markets for identical assets or liabilities that the company can access at the measurement date:
- Level 2: inputs other than quoted prices included within Level 1, that are observable for the asset or liability, either directly or indirectly; and
- Level 3: inputs are unobservable inputs for the asset or liability.

1.5 Functional and presentation currency

These financial statements are presented in Indian National Rupee ('INR'), which is the Company's functional currency. All amounts have been rounded to the nearest lakhs, unless otherwise indicated.

1.6 Use of judgements and estimates

The preparation of the Company's standalone financial statements requires management to make judgements, estimates and assumptions that affect the reported amounts of revenues, expenses, assets and liabilities, and the accompanying disclosures, and the disclosure of contingent liabilities. Uncertainty about these assumptions and estimates could result in outcomes that require a material adjustment to the carrying amount of assets or liabilities affected in future periods.

Estimates and underlying assumptions are reviewed on an ongoing basis. Revisions to estimates are recognised prospectively.

Judgements

Information about the judgements made in applying accounting policies that have the most significant effects on the amounts recognised in the financial statements have been given below:

- assessing the lease term (including anticipated renewals) and the applicable discount rate.
- Classification of financial assets: assessment of business model within which the assets are held and assessment of whether the contractual terms of the financial asset are solely payments of principal and interest on the principal amount outstanding.

SUNIL HEALTHCARE LIMITED

Assumptions and estimation uncertainties

Information about assumptions and estimation uncertainties that have a significant risk of resulting in a material adjustment in the financial statements for the every period ended is included below:

- Measurement of defined benefit obligations: key actuarial assumptions;
- Recognition of deferred tax assets: availability of future taxable profit against which carry-forward tax losses can be used;
- Impairment test: key assumptions underlying recoverable amounts;
- Useful life and residual value of Property, Plant and Equipment, Intangible Assets and Right of Use assets;
- Recognition and measurement of provisions and contingencies: key assumptions about the likelihood and magnitude of an outflow of resources.
- Uncertainty relating to the global health pandemic
- Assessment of recoverablity of receivables and advances and such assessment requires significant management judgement based on financial position of the counter-parties, market information and other relevant factors.

1.7 Summary of Significant Accounting Policies

The significant accounting policies applied by the Company in the preparation of its financial statements are listed below. Such accounting policies have been applied consistently to all the periods presented in these financial statements, unless otherwise indicated.

A. Current versus non-current classification

The Company presents assets and liabilities in the balance sheet based on current/ non-current classification.

An asset is classified as current when it is:

- Expected to be realised or intended to be sold or consumed in normal operating cycle;
- Held primarily for the purpose of trading;
- Expected to be realised within twelve months after the reporting period, or
- Cash and Cash equivalents unless restricted from being exchanged or used to settle a liability for at least twelve months after the reporting period, or

All other assets are classified as non-current.

A liability is classified as current when:

- Expected to be settled in normal operating cycle;
- Held primarily for the purpose of trading;
- Expected to be settled within twelve months after the reporting period, or
- -there is no unconditional right to defer the settlement of the liability for at least twelve months after the reporting period.

The Company classifies all other liabilities as non-current.

All other assets/liabilities are classified as non-current.

Deferred tax assets and liabilities are classified as non-current assets and non-current liabilities respectively.

The operating cycle is the time between the acquisition of assets for processing and their realisation in cash and cash equivalents. The Company has identified twelve months as its operating cycle.

The Company has ascertained the operating cycle as 12 months for the purpose of current and non-current classification of assets and liabilities.

B. Property, Plant and Equipment (PPE)

Recognition and Measurement

Property, plant and equipment are stated at cost of acquisition or construction less accumulated depreciation and impairment, if any. For this purpose, cost includes deemed cost which represents the carrying value of property, plant and equipment recognised as at 1st April, 2015 measured as per the previous Generally Accepted Accounting Principles (GAAP). Cost includes all direct costs and expenditures incurred to bring the asset to its working condition and location for its intended use. Borrowing costs incurred during the period of construction is capitalised as part of cost of qualifying asset.

An item of property, plant and equipment is recognised as an asset if it is probable that future economic benefits associated with the item will flow to the Company and its cost can be measured reliably. This recognition principle is applied to costs incurred initially to acquire an item of property, plant and equipment and also to costs incurred subsequently to add to, replace part of. All other repair and maintenance costs, including regular servicing, are recognised in the statement of profit and loss as incurred. When a replacement occurs, the carrying value of the replaced part is derecognised. Where an item of property, plant and equipment comprises major components having different useful lives, these components are accounted for as separate items.

SUNIL HEALTHCARE LIMITED

Subsequent Measurement

Subsequent expenditure is capitalised only if it is probable that there is a future economic benefits associated with the expenditure will flow to the Company and the cost can be measured reliably.

Depreciation

Depreciation on all assets commences from the dates the assets are available for their intended use and are spread over their estimated useful economic lives. The estimated useful lives of assets and residual values are regularly reviewed and, when necessary, are revised.

Depreciation is provided on straight line method using the rates arrived at on the basis of estimated useful lives given in Schedule II of the Companies Act, 2013 or assessed by the Company on technical evaluation, as given below.

Plant and Machinery

Capsule Manufacturing Machines - 40 Years (single shift)
Capsule Printing Machines - 40 Years (single shift)

Electrical Installation

33KV Transformer - 40 Years (single shift)

Capital work-in-progress

Capital work-in-progress comprises of assets in the course of construction for production or/and supply of goods or services or administrative purposes, are carried at cost, less any recognised impairment loss. At the point when an asset is operating at management's intended use, the cost of construction is transferred to the appropriate category of property, plant and equipment. Costs associated with the commissioning of an asset are capitalised where the asset is available for use and commissioning has been completed.

De-recognition

An item of property, plant and equipment is de-recognised upon disposal or when no future economic benefits are expected to arise from the continued use of the asset. Any gain or loss arising on the disposal or retirement of an item of property, plant and equipment is determined as the difference between net disposal proceeds and the carrying amount of the asset and is recognised in the Statement of Profit & Loss.

C Intangible assets

Intangible Assets (Other than Goodwill) acquired separately are stated at cost less accumulated amortization and impairment loss, if any. Cost includes deemed cost w.r.t assets acquired prior to April 1, 2015 which represents the carrying value of property, plant and equipment as at April 1, 2017 measured as per the previous Generally Accepted Accounting Principles (GAAP).Intangible assets are amortized on straight line method basis over the estimated useful life. Estimated useful life of the Software is considered as 6 years and Patent is considered as 10 years.

Amortisation methods, useful lives and residual values are reviewed at each financial year end and changes, if any, are accounted for prospectively.

An intangible asset is de-recognised on disposal, or when no future economic benefits are expected from use or disposal. Gains or losses arising from derecognition of an intangible asset, measured as the difference between the net disposal proceeds and the carrying amount of the asset are recognised in the Statement of Profit & Loss when the asset is derecognised.

Non-current assets held for sale

Non-current assets are classified as held-for sale if it is highly probable that they will be recovered primarily through sale rather than through continuing use.

Such assets are generally measured at the lower of their carrying amount and fair value less costs to sell. An impairment loss is recognised for any initial or subsequent write-down of the asset to fair value less costs to sell. A gain is recognised for any subsequent increases in fair value less costs to sell of an asset, but not in excess of any cumulative impairment loss previously recognised. A gain or loss not previously recognised by the date of the sale of the non-current asset is recognised at the date of de-recognition.

Once classified as held-for-sale, intangible assets and property, plant and equipment are no longer amortised or depreciated.

SUNIL HEALTHCARE LIMITED

D Impairment of non-financial assets

At each reporting date, the Company reviews the carrying amounts of its non-financial assets (other than inventories and deferred tax assets) to determine whether there is any indication on impairment. If any such indication exists, then the recoverable amount of assets is estimated.

For impairment testing, assets are grouped together into the smallest group of assets that generates cash inflows from continuing use that are largely independent of the cash inflows of other assets or Cash Generating Unit (CGUs).

The recoverable amount of an asset or CGU is the greater of its value in use and its fair value less costs to sell. Value in use is based on the estimated future cash flows, discounted to their present value using a pre-tax discount rate that reflects current market assessments of the time value of money and the risks specific to the asset or CGU. An impairment loss is recognised if the carrying amount of an asset or CGU exceeds its recoverable amount.

Impairment loss in respect of assets other than goodwill is reversed only to the extent that the assets carrying amount does not exceed the carrying amount that would have been determined, net of depreciation or amortisation, if no impairment loss had been recognised in prior years. A reversal of impairment loss is recognised immediately in the Statement of Profit & Loss.

E Borrowing Cost

Borrowing costs directly attributable to the acquisition, construction of qualifying assets are capitalised as part of the cost of such assets upto the assets are substantially ready for their intended use.

The loan origination costs directly attributable to the acquisition of borrowings (e.g. loan processing fee, upfront fee) are amortised on the basis of the Effective Interest Rate (EIR) method over the term of the loan.

All other borrowing costs are recognised in the statement of profit and loss in the period in which they are incurred.

Borrowing costs includes unwinding charges of redeemable preference shares.

F Foreign currency transactions

Transactions in foreign currencies are recorded by the Company at their respective functional currency at the exchange rates prevailing at the date of the transaction first qualifies for recognition. Monetary assets and liabilities denominated in foreign currency are translated to the functional currency at the exchange rates prevailing at the reporting date

Exchange differences arising on settlement or translation of monetary items are recognised in the Statement of Profit & Loss with the exception of the following:

- exchange differences on foreign currency borrowings included in the borrowing cost when they are regarded as an adjustment to interest costs on those foreign currency borrowings;

Non-monetary items that are measured at historical cost in a foreign currency are translated using the exchange rates at the date of initial transactions. Non-monetary items measure at fair value in a foreign currency are translated using the exchange rates at the date when the fair value is determined.

G Employee benefits

Short term employee benefits

Short-term employee benefits are expensed in the year in which the related services are provided. A liability is recognised for the amount expected to be paid if the Company has a present legal or constructive obligation to pay this amount as a result of past service provided by the employee and the obligation can be estimated reliably.

Defined contribution plans

Employee benefits in the form of Provident Fund (with Government Authorities) is defined as contribution plan and charged as expenses during the period in which the employees perform the services.

Defined benefit plans

For defined benefit plans, the cost of providing benefits is determined using the projected unit credit method, with actuarial valuations being carried out at the end of each annual reporting period. The present value of the defined benefit obligation is determined by discounting the estimated future cash outflows using market yields available on government bonds.

SUNIL HEALTHCARE LIMITED

The effect of the remeasurement changes (comprising actuarial gains and losses) to the asset ceiling (if applicable) and the return on plan assets (excluding interest), is reflected in the balance sheet with a charge or credit recognised in other comprehensive income in the period in which they occur.

Remeasurement gains and losses arising from experience adjustments and changes in actuarial assumptions are recognised in the period in which they occur, directly in OCI and such re-measurement gain / loss are not reclassified to the Statement of Profit and Loss in the subsequent periods. They are included in retained earnings in the statement of changes in equity.

Remeasurement recognised in other comprehensive income is reflected immediately in other equity and will not be reclassified to the Statement of Profit & Loss. Past service cost is recognised in the Statement of Profit & Loss in the period of a plan amendment. Net interest is calculated by applying the discount rate at the beginning of the period to the net defined benefit liability or asset. Defined benefit costs are categorised as follows:

- service cost (including current service cost, past service cost, as well as gains and losses on curtailments and settlements);
- net interest expense or income; and
- remeasurement

The Company presents the first two components of defined benefit costs in the statement of profit and loss in the line item employee benefits expense.

The retirement benefit obligation recognised in the Balance sheet represents the actual deficit or surplus in the Company's defined benefit plans. Any surplus resulting from this calculation is limited to the present value of any economic benefits available in the form of refunds from the plans or reductions in future contributions to the plans.

Other long-term employee benefits

The Company has long term employment benefit plans i.e. accumulated leave. Accumulated leave is encashed to eligible employees at the time of retirement. The liability for accumulated leave, which is a defined benefit scheme, is provided based on actuarial valuation as at the Balance Sheet date, based on Projected Unit Credit Method, carried out by an independent actuary.

H Revenue Recognition

Revenue from sales of goods

The Company recognizes revenue when it satisfies a performance obligation in accordance with the provisions of contract with the customer. Revenue towards satisfaction of a performance obligation is measured at the amount of transaction price allocated to that performance obligation. This is achieved when control of the product has been transferred to the customer, which is generally determined when title, ownership, risk of obsolescence and loss pass to the customer and the Company has the present right to payment, all of which occurs at a point in time upon shipment or delivery of the product. The Company considers shipping and handling activities as costs to fulfill the promise to transfer the related products and the customer payments for shipping and handling costs are recorded as a component of revenue component of revenue.

The majority of the Company's contracts related to product sales include only one performance obligation, which is to deliver products to customers based on orders received.

Revenue from sales of products is recognized at a point in time when control of the products is transferred to the customer, generally upon delivery, which the Company has determined when physical possession, legal title and risks and rewards of ownership of the products transfer to the customer or its agent and the Company is entitled to receive payment. The timing of the transfer of risks and rewards varies depending on the individual terms of the sales agreements.

Revenue from the sale of goods is measured at the transaction price. Transaction price represents net value of goods and services provided to customers after deducting for certain incentives including, but not limited to discounts, volume rebates, incentive programs etc. For incentives offered to customers, the Company makes estimates related to customer performance and sales volume to determine the total amounts earned and to be recorded as deductions. The estimate is made in such a manner, which ensures that it is highly probable that a significant reversal in the amount of cumulative revenue recognised will not occur. The actual amounts may differ from these estimates and are accounted for prospectively. No element of significant financing is deemed present as the sales are made with a credit term, which is consistent with market practice.

Interest income

Interest income from a financial asset is recognised when it is probable that the economic benefits will flow to the Company and the amount of income can be measured reliably. Interest income is accrued on a time proprtionate basis, by reference to the principal outstanding and at the effective interest rate applicable, which is the rate that exactly discounts estimated future cash receipts through the expected life of the financial asset to that asset's net carrying amount on initial recognition.

Dividends

Dividend income is recognised when the company's right to receive dividend is established.

Goods and service tax (GST) on above, whenever applicable, is not received by the Company on its own account. Rather, it is tax collected on value added to the goods and services by the Company on behalf of the government. Accordingly, it is excluded from revenue.

SUNIL HEALTHCARE LIMITED

I Inventories

Inventories are valued at lower of cost and net realisable value. Cost of manufactured finished goods and work in progress is determined by taking cost of material consumed, labour and related overheads. Cost of raw materials and packing materials, stock in trade and stores & spares are computed on weighted average basis. Purchases cost of raw materials and packing materials, stock in trade and stores & spares are net of input tax credits, rebates and discounts. Net realisable value is the estimated selling price in the ordinary course of business, less estimated costs of completion and to make the sale. However, materials and other items held for use in the production of finished goods are not written down below cost if the finished products in which they will be incorporated are expected to be sold at or above cost. Provision for cost of obsolescence and other anticipated losses, wherever considered necessary, are recognised in the books of account.

J Provisions, Contingent Liabilities and Contingent Assets

Based on the best estimate provisions are recognized when there is a present obligation (legal or constructive) as a result of a past event and it is probable ("more likely than not") that it is required to settle the obligation, and a reliable estimate can be made of the amount of the obligation at reporting date.

A contingent liability is a possible obligation that arises from a past event, with the resolution of the contingency dependent on uncertain future events, or a present obligation where no outflow is probable. Major contingent liabilities are disclosed in the financial statements unless the possibility of an outflow of economic resources is remote.

Contingent assets are not recognized in the financial statements but disclosed, where an inflow of economic benefit is probable.

K Measurement of fair value

a) Financial instruments

The estimated fair value of the Company's financial instruments is based on market prices and valuation techniques. Valuations are made with the objective to include relevant factors that market participants would consider in setting a price, and to apply accepted economic and financial methodologies for the pricing of financial instruments. References for less active markets are carefully reviewed to establish relevant and comparable data.

b) Marketable and non-marketable equity securities

Fair value for quoted securities is based on quoted market prices as of the reporting date. Fair value for unquoted securities is calculated based on commonly accepted valuation techniques utilizing significant unobservable data. If fair value cannot be measured reliably unlisted shares are recognized at cost.

c) Leasehold land

Fair valuation of leasehold land at revaluation date is estimated by the independent valuer in accordance with measurement principles as prescribed in Indian Accounting Standards (IND AS).

L Financial instruments

Financial Assets

Initial recognition and measurement

Financial assets (except trade receivables) are measured initially at fair value adjusted for transaction costs, except for those carried at fair value through profit or loss which are measured initially at fair value. However, trade receivables that do not contain a significant financing component are measured at transaction price.

Classifications and Subsequent measurement

The Company classifies its financial assets as subsequently measured at either amortised cost or fair value depending on the Company's business model for managing the financial assets and the contractual cash flow characteristics of the financial assets.

Debt instruments included within the FVTPL category are measured at fair value with all changes recognized in the profit and loss.

Financial assets at amortised cost

A financial asset is measured at amortised cost only if both of the following conditions are met:

- it is held within a business model whose objective is to hold assets in order to collect contractual cash flows.
- the contractual terms of the financial assets represent contractual cash flows that are solely payments of principal and interest.

After initial measurement, such financial assets are subsequently measured at amortised cost using the Effective Interest Rate ('EIR') method. Amortised cost is calculated by taking into account any discount or premium on acquisition and fees or costs that are an integral part of the EIR. The EIR amortisation is included as finance income in the Statement of Profit & Loss. The losses arising from impairment are recognised in the Statement of Profit & Loss.

SUNIL HEALTHCARE LIMITED

Financial assets at fair value through Other Comprehensive Income (FVOCI)

Financial assets with contractual cash flow characteristics that are solely payments of principal and interest and held in a business model whose objective is achieved by both collecting contractual cash flows and selling financial assets are classified to be measured at FVOCI.

Financial assets at fair value through Profit & Loss (FVTPL)

Financial assets, which does not meet the criteria for categorization as at amortized cost or as FVOCI, are classified as at FVTPL.

In addition, the Company may elect to classify a Financial assets, which otherwise meets amortized cost or FVTPL criteria, as at FVOCI. However, such election is allowed only if doing so reduces or eliminates a measurement or recognition inconsistency (referred to as 'accounting mismatch').

Financial assets included within the FVTPL category are measured at fair value with all changes recognized in the Statement of Profit & Loss.

Equity Instruments

All equity instruments in scope of Ind AS 109 are measured at fair value. On initial recognition an equity investment that is not held for trading, the Company may irrevocably elect to present subsequent changes in fair value in OCI. This election is made on an investment-by-investment basis.

All other Financial Instruments are classified as measured at FVTPL except investment in equity instruments of subsidiaries which are carried at cost less provision for impairment, if any.

Derecognition of financial assets

A financial asset (or, where applicable, a part of a financial asset or part of a Company of similar financial assets) is primarily derecognised (i.e. removed from the company's balance sheet) when:

- The rights to receive cash flows from the asset have expired, or
- The company has transferred its rights to receive cash flows from the asset or has assumed an obligation to pay the received cash flows in full without material delay to a third party under a 'pass-through' arrangement; and either (a) the company has transferred substantially all the risks and rewards of the asset, or (b) the company has neither transferred nor retained substantially all the risks and rewards of the asset, but has transferred control of the asset.

When the company has transferred its rights to receive cash flows from an asset or has entered into a pass-through arrangement, it evaluates if and to what extent it has retained the risks and rewards of ownership. When it has neither transferred nor retained substantially all of the risks and rewards of the asset, nor transferred control of the asset, the company continues to recognize the transferred asset to the extent of the company's continuing involvement. In that case, the company also recognizes an associated liability. The transferred asset and the associated liability are measured on a basis that reflects the rights and obligations that the company has retained.

Continuing involvement that takes the form of a guarantee over the transferred asset is measured at the lower of the original carrying amount of the asset and the maximum amount of consideration that the company could be required to repay.

On derecognition of a financial asset, the difference between the carrying amount of the asset (or the carrying amount allocated to the portion of the asset derecognised) and the sum of (i) the consideration received (including any new asset obtained less any new liability assumed) and (ii) any cumulative gain or loss that had been recognised in OCI is recognised in the Statement of Profit & Loss.

Impairment of financial assets

The Company assesses on a forward looking basis the expected credit losses associated with its assets carried at amortised cost and FVOCI debt instruments. The impairment methodology applied depends on whether there has been a significant increase in credit risk.

With regard to trade receivable, the Company applies the simplified approach as permitted by Ind AS 109, Financial Instruments, which requires expected lifetime losses to be recognised from the initial recognition of the trade receivables.

Financial liabilities

Initial recognition and measurement

Financial liabilities are classified, at initial recognition, as financial liabilities at fair value through profit or loss, amortised cost, as appropriate.

All financial liabilities are recognised initially at fair value and, in the case of amortised cost, net of directly attributable transaction costs.

SUNIL HEALTHCARE LIMITED

Classifications and subsequent measurement

The measurement of financial liabilities depends on their classification, as described below:

Financial Liabilities measured at amortised cost

After initial recognition, interest-bearing loans and borrowings are subsequently measured at amortised cost using the EIR method. Gains and losses are recognised in profit or loss when the liabilities are derecognised as well as through the EIR amortisation process.

Amortised cost is calculated by taking into account any discount or premium on acquisition and fees or costs that are an integral part of the EIR. The EIR amortisation is included as finance costs in the statement of profit and loss.

Financial liabilities at fair value through profit or loss

Financial liabilities at fair value through profit or loss include financial liabilities designated upon initial recognition as at fair value through Statement of Profit or Loss.

Gains or losses on liabilities held for trading are recognised in the Statement of Profit & Loss.

Financial liabilities designated upon initial recognition at fair value through profit or loss are designated as such at the initial date of recognition, and only if the criteria in Ind AS 109 are satisfied. For liabilities designated as FVTPL, fair value gains! losses attributable to changes in own credit risk are recognized in OCI. These gains! loss are not subsequently transferred to P&L. However, the Company may transfer the cumulative gain or loss within equity. All other changes in fair value of such liability are recognised in the statement of profit or loss.

Derecognition of financial liabilities

The company derecognises a financial liability when its contractual obligations are discharged or cancelled, or expired.

M Income tax

Income tax expense comprises current and deferred tax. It is recognised in profit or loss except to the extent that it relates to items recognised directly in equity or in Other Comprehensive Income.

Current tax

Current tax comprises the expected tax payable or receivable on the taxable income or loss for the year and any adjustment to the tax payable or receivable in respect of previous years. It is measured using tax rates enacted enacted at the reporting date. Current tax assets and liabilities are offset only if, the Company:

- a) Has a legally enforceable right to set off the recognised amounts; and
- b) Intends either to settle on a net basis, or to realise the asset and settle the liability simultaneously.

Deferred tax

Deferred tax is recognised on differences between the carrying amounts of assets and liabilities in the Balance Sheet and the corresponding tax bases used in the computation of taxable profit. Deferred tax liabilities are generally recognised for all taxable temporary differences. Deferred tax assets are generally recognised for all deductible temporary differences to the extent that it is probable that taxable profits will be available against which those deductible temporary differences can be utilised. Such assets and liabilities are not recognised if the temporary difference arises from initial recognition of goodwill or from the initial recognition (other than in a business combination) of other assets and liabilities in a transaction that affects neither the taxable profit nor the accounting profit.

The carrying amount of deferred tax assets is reviewed at each balance sheet date and reduced to the extent that it is no longer probable that sufficient taxable profits will be available to allow all or part of the asset to be recovered.

Deferred tax assets and liabilities are measured at the tax rates that are expected to apply in the period in which the liability is settled or the asset realised, based on tax rates (and tax laws) that have been enacted or substantively enacted by the Balance Sheet date.

Minimum Alternative Tax (MAT) is recognized as an asset only when and to the extent there is convincing evidence that the Company will pay normal income tax during the specified period. In the year in which the MAT credit becomes eligible to be recognized as an asset, the said asset is created by way of credit to the statement of profit and loss and included in deferred tax assets. The Company reviews the same at each balance sheet date and writes down the carrying amount of MAT entitlement to the extent there is no longer convincing evidence to the effect that Company will pay normal income tax during the specified period.

SUNIL HEALTHCARE LIMITED

N Leases

The determination of whether an arrangement is (or contains) a lease is based on the substance of the arrangement at the inception of the lease. The arrangement is (or contains) a lease if fulfilment of the arrangement is dependent on the use of a specific asset or assets and the arrangement conveys a right to use the asset or assets, even if that right is not explicitly specified in an arrangement.

Company as a lessor

Leases in which the Company does not transfer substantially all the risks and rewards of ownership of an asset are classified as operating leases. Rental income from operating leases is recognised on a straight-line basis over the term of the relevant lease. Initial direct costs incurred in negotiating and arranging an operating lease are added to the carrying amount of the leased asset and recognised over the lease term on the same basis as rental income. Contingent rents are recognised as revenue in the period in which they are earned. LeasesareclassifiedasfinanceleaseswhensubstantiallyalloftherisksandrewardsofownershiparetransferredfromtheCompanytothelessee. AmountsduefromlesseesunderfinanceleasesarerecordedasreceivablesattheCompany'snetinvestmentintheleases. Financeleaseincome is allocated to accounting periods so as to reflect a constant periodic rate of return on the net investment outstanding in respect of the lease.

Company as a lessee

The Company assesses whether a contract is or contains a lease, at inception of the contract. The Company recognises a right-of-use asset and a corresponding lease liability with respect to all lease arrangements in which it is the lessee, except for short-term leases (defined as leases with a lease term of 12 months or less) and leases of low value assets. For these leases, the Company recognises the lease payments as an operating expense on a straight-line basis over the lease term, unless another systematic basis is more representative of the time pattern in which economic benefits from the leased assets are consumed. Contingent and variable rentals are recognised as expense in the periods in which they are incurred.

Lease Liability

The lease payments that are not paid at the commencement date, are discounted using the interest rate implicit in the lease. If that rate cannot be readily determined, which is generally the case for leases in the Company, the lessee's incremental borrowing rate is used, being the rate that the individual lessee would have to pay to borrow the funds necessary to obtain an asset of similar value as that of right-of-use asset in a similar economic environment with similar terms, security and conditions. Lease payments included in the measurement of the lease liability comprise:

- Fixed lease payments (including in-substance fixed payments) payable during the lease term and under reasonably certain extension options, less any lease incentives;
- · Variable lease payments that depend on an index or rate, initially measured using the index or rate at the commencement date;
- The amount expected to be payable by the lessee under residual value guarantees;
- The exercise price of purchase options, if the lessee is reasonably certain to exercise the options; and
- Payments of penalties for terminating the lease, if the lease term reflects the exercise of an option to terminate the lease.

The lease liability is presented as a separate line in the Balance Sheet.

The lease liability is subsequently measured by increasing the carrying amount to reflect interest on the lease liability (using the effective interest method) and by reducing the carrying amount to reflect the lease payments made.

The Company remeasures the lease liability (and makes a corresponding adjustment to the related right-of-use asset) whenever:

- The lease term has changed or there is a change in the assessment of exercise of a purchase option, in which case the lease liability is remeasured by discounting the revised lease payments using a revised discount rate.
- A lease contract is modified and the lease modification is not accounted for as a separate lease, in which case the lease liability is remeasured by discounting the revised lease payments using a revised discount rate.

Right of Use (ROU) Assets

The ROU assets comprise the initial measurement of the corresponding lease liability, lease payments made at or before the commencement day and any initial direct costs. They are subsequently measured at cost less accumulated depreciation and impairment losses. Whenever the company incurs an obligation for costs to dismantle and remove a leased asset, restore the site on which it is located or restore the underlying asset to the condition required by the terms and conditions of the lease, a provision is recognised and measured under Ind AS 37- Provisions, Contingent Liabilities and Contingent Assets. The costs are included in the related right-of-use asset. ROU assets are depreciated over the shorter period of the lease term or useful life of the underlying asset. If the company is reasonably certain to exercise a purchase option, the right-of-use asset is depreciated over the underlying asset's useful life. The depreciation starts at the commencement date of the lease. Premium on Leasehold land is being amortised over the period of lease tenure. Leasehold land is revalued at interval of every 4 years to reflect current fair value. Refer foot note "Revaluation Reserve on Leasehold Land (Right of Use Assets)" in Statement of change in Equity.

SUNIL HEALTHCARE LIMITED

The ROU assets are presented as a separate line in the Balance Sheet and details of assets are given ROU note under "Notes forming part of the Financial Statement".

The Company applies Ind AS 36- Impairment of Assets to determine whether a right-of-use asset is impaired and accounts for any identified impairment loss as per its accounting policy on 'property, plant and equipment'.

As a practical expedient, Ind AS 116 permits lessee not to separate non-lease components when bifurcation of the payments is not available between the two components, and instead account for any lease and associated non-lease components as a single arrangement. The Company has used this practical expedient.

Extension and termination options are included in many of the leases. In determining the lease term the management considers all facts and circumstances that create an economic incentive to exercise an extension option, or not exercise a termination option.

O Cash and cash equivalents

Cash and cash equivalents comprise cash at bank and in hand and short-term deposits with an original maturity of three months or less.

P Segment Reporting

Operating segments are reported in a manner consistent with the internal reporting provided to the chief operating decision maker. The board of directors of the Company has been identified as being the chief operating decision maker by the Management of the company.

Q Government Grants

Government grants are recognised at its fair value, where there is a reasonable assurance that such grants will be received and compliance with the conditions attached therewith have been met.

Government grants related to expenditure on property, plant and equipment are credited to the statement of profit and loss over the useful lives of qualifying assets or other systematic basis representative of the pattern of fulfilment of obligations associated with the grant received. Grants received less amounts credited to the statement of profit and loss at the reporting date are included in the balance sheet as deferred income.

R Earning Per Share (EPS)

The Company presents basic and diluted earnings per share ("EPS") data for its equity shares. Basic EPS is calculated by dividing the profit or loss attributable to equity shareholders of the Company by the weighted average number of equity shares outstanding during the period. Diluted EPS is determined by adjusting the profit or loss attributable to equity shareholders and the weighted average number of equity shares outstanding for the effects of all dilutive potential equity shares.

S Standard issued but not yet effective

Ministry of Corporate Affairs ("MCA") notifies new standard or amendments to the existing standards under Companies (Indian Accounting Standards) Rules as issued from time to time. On March 31, 2023, MCA amended the Companies (Indian Accounting Standards) Amendment Rules, 2023, applicable from April 1, 2023, as below:

Ind AS 1 – Material accounting policies - The amendments mainly related to shifting of disclosure of erstwhile "significant accounting policies" in the notes to the financial statements to material accounting policy information requiring companies to reframe their accounting policies to make them more "entity specific. This amendment aligns with the "material" concept already required under International Financial Reporting Standards (IFRS). The Company does not expect this amendment to have any significant impact in its financial statement.

Ind AS 8 – Definition of accounting estimates - The amendments specify definition of 'change in accounting estimate' replaced with the definition of 'accounting estimates'. The Company does not expect this amendment to have any significant impact in its financial statement.

Ind AS 12 – Income taxes – Annual Improvements to Ind AS (2021) - The amendment clarifies that in cases of transactions where equal amounts of assets and liabilities are recognised on initial recognition, the initial recognition exemption does not apply. Also, If a company has not yet recognised deferred tax asset and deferred tax liability on right-of-use assets and lease liabilities or has recognised deferred tax asset or deferred tax liability on net basis, that company shall have to recognise deferred tax assets and deferred tax liabilities on gross basis based on the carrying amount of right-of-use assets and lease liabilities existing at the beginning of 1 April 2022. The Company does not expect this amendment to have any significant impact in its financial statement.



Notes to Consolidated Financial Statements for the year ended 31st March 2023 (All amounts are in Rupees lakhs, unless otherwise stated)

2 (i) Property, Plant and Equipment

Particulars	Leasehold land	Buildings	Plant and Equipment	Electric Installations	Furniture and Fixtures	Office Equipments	Art Work	Vehicles	Total	Capital Progres
Gross Block										
As at 31st March 2021	-	556.95	6,328.58	343.77	346.06	41.63	-	481.43	8,098.42	O
Additions	-	58.28	461.95	51.74	47.80	11.39	5.04	12.79	648.99	78
Deductions/ Adjustments	-		1.57		0.67	7.08			9.32	61
As at 31st March 2022	-	615.23	6,788.96	395.51	393.19	45.94	5.04	494.22	8,738.09	17
Additions	-	98.75	307.28	17.70	58.93	3.50	-	161.24	647.40	24
Deductions/ Adjustments	-	2.17	8.21			0.23		249.40	260.01	42
As at 31st March 2023	-	711.81	7,088.03	413.21	452.12	49.21	5.04	406.06	9,125.48	(
Accumulated Deprecia	tion									
As at 31st March 2021	-	114.57	1,898.68	141.33	166.91	30.46	-	269.26	2,621.21	
Additions	-	23.27	450.67	33.86	35.09	4.54	-	54.46	601.88	
Deductions/ Adjustments	-		(0.83)		0.64	6.46	-		6.27	
As at 31st March 2022	-	137.84	2,350.18	175.19	201.36	28.54	-	323.72	3,216.83	
Additions	-	27.24	465.91	38.05	34.93	4.41	-	60.99	631.53	
Deductions/ Adjustments	-	0.40	(0.52)		-	0.15	-	196.18	196.21	
As at 31st March 2023	-	164.68	2,816.61	213.24	236.29	32.80	-	188.53	3,652.15	
Net block										
As at 31st March 2022	-	477.39	4,438.78	220.32	191.83	17.40	5.04	170.50	5,521.26	17:
As at 31st March 2023	_	547.13	4,271.42	199.97	215.83	16.41	5.04	217.53	5,473.33	

Note:

(i) Assets pledged and Hypothecated against borrowings: (Refer note no.15 and 18)

(ii) Vehicle Includes Rs. 127.02 lakhs (31st March 2022- Rs. 130.85 Lakhs) are hypothecated against the finance scheme from banks.

(iii) For Capital work in progress aging refer note no 44.



2	(ii) Right of Use Assets Particulars	Lacabaldiand	Duildings	Total
	Gross Block	Leasehold Land	Buildings	Total
	As at 31st March 2021	1,414.64	72.44	1,487.08
	Recognised as on 01st April 2020	1,414.04	/2.44	1,407.00
	Deductions/ Adjustments	-		
	As at 31st March 2022	1,414.64	72.44	1,487.08
	Additions	1,414.04	163.91	163.91
	Transfer from PPE	_	103.51	103.7
	Additions on revaluation #			
	Deductions/ Adjustments			
	As at 31st March 2023	1,414.64	236.35	1,650.99
	AS de S 15t Muleit 2025	1,717.07	230.33	1,050.5.
	Accumulated Depreciation			
	As at 31st March 2021	0.04	4.04	4.08
	Additions	0.01	24.15	24.16
	Deductions/ Adjustments	-		
	As at 31st March 2022	0.05	28.19	28.24
	Transfer from PPE	-		
	Additions	_	65.13	65.13
	Deductions/ Adjustments	-		
	As at 31st March 2023	0.05	93.31	93.36
	Net block			
	As at 31st March 2022	1,414.59	44.25	1,458.84
	As at 31st March 2023	1,414.59	143.04	1,557.63
2	(iii) Intangible Assets			
	Particulars	Software	Patent	Tota
	Gross Block			
	As at 31st March 2021	30.54	20.43	50.97
	Additions	1.40	-	1.40
	Deductions/ Adjustments	-	-	
	As at 31st March 2022	31.94	20.43	52.37
	Additions	-	-	
	Deductions/ Adjustments	-	-	
	As at 31st March 2023	31.94	20.43	52.37
	Accumulated Depreciation			
	As at 31st March 2021	22.30	8.59	30.89
	Additions	2.65	2.04	4.69
	Deductions/ Adjustments	2.03	2.0 1	1.0.
	As at 31st March 2022	24.95	10.63	35.58
	Additions	2.48	2.04	4.52
	Deductions/ Adjustments	2.40	2.0-1	7.52
	As at 31st March 2023	27.43	12.67	40.10
	The second strategy	27.13	.2.37	.5.10
	Net block			
	As at 31st March 2022	6.99	9.80	16.79
	As at 31st March 2023	4.51	7.76	12.27

Note:

⁽i) Patent is pending for registration with respective department.

⁽ii) There were no temporarily suspended projects and/or no time overrun and/or cost overrun for the intangible assets under development as at March 31, 2023 and March 31, 2022.



Notes to Consolidated Financial Statements for the Year ended 31st Mar, 2023

(All amounts are in Rupees lakhs, unless otherwise stated)

(All al	amounts are in hupees lakits, unless otherwise stated)			
		_	As	at
			31st Mar 2023	31st March 2022
3	Investments	_		
Α.	Investment in Mutual Fund (Unquoted) (valued at fair valu	e through profit & loss)		
	Nil Units (31st March 2022 - 4,99,975.01 units) of Rs. 10 each of	SBI Saving Fund (652G)		
	Nil Units (31st March 2022- 2,49,262.15 Units) of Rs. 10 each of	SRI Ralanco Advantago Eund-Poquilar Eund	-	51.43
	1411 Offics (3.15) March 2022- 2,49,202.13 Offics) Of NS. 10 each of	351 Balance Advantage Fund-Negulai Fund	-	25.69
	Nil Units (31st March 2022 - 43,479.57 Units) of Rs. 57.50 each (of SBI Blue Chip Fund-Regular Plan-Growth	_	26.15
		_		
	a. Aggregate amount of investments are given below		-	103.27
	Aggregate book value of quoted investments			-
	Aggregate book value of quoted investments		-	103.27
4	Other Non-Current Financial Assets			
	(Unsecured, Considered Good Unless Stated Otherwise)			
	Security Deposits			
	Town Danasita with warraining mark with of many than 12 manth	ha Dladwad a rainat Cuarantaa / Marain	99.37	99.28
	Term Deposits with remaining maturity of more than 12 mont money	is Fledged against Guarantee / Margin —	100.00	
			199.37	99.28
5	Other Non-Current Assets	_		
	Deposit under protest		0.81	0.81
	Capital Advances		6.28	98.28
	Prepaid Expenses		17.94	14.87
		_	25.03	113.96
6	Inventories			
	(Valued at Lower of Cost and Net Realisable Value)			
	Raw materials		328.44	367.71
	Work in progress		354.77	262.59
	Finished goods		454.59	211.25
	Capsule - Scrap		5.83	10.06
	Stores and spares	_	216.80	253.88
		_	1,360.43	1,105.49

- Inventories are hypothecated to secure short-term borrowings. Refer to Note No. 18.
- As taken, Valued and Certified by the Management b.



7 Trade Receivables

Trade receivables from others	3,008.18	2,077.10
Less: Provision for expected credit losses	167.14	187.92
	2,841.04	1,889.18
Unsecured Considered Good	2,841.04	1,889.18
Have Significant increase in Credit Risk	167.14	187.92
	3,008.18	2,077.10
Less: Provision for expected credit losses	167.14	187.92
	2,841.04	1,889.18

Ageing for Trade Receivables - Non current outstanding as at March 31 2023 is as follows:

		Outstai	Outstanding for following periods from due date of payments					
Particulars	Not Due	Less Than 6 Months	6 Month to 1 Year	1-2 Years	2-3 Years	More Than 3 Years	Total	
1) Undisputed Trade Receivables- Considered Goods	1,722.09	950.75	71.98	50.67	3.33	42.22	2,841.04	
2) Undisputed Trade Receivables- Which have Significant Increase in Credit Risk	-	-	13.57	5.82	0.04	147.71	167.14	
3) Undisputed Trade Receivables- Credit Impaired	-	-	-	-	-	-	-	
4) Disputed Trade Receivables- Considered Goods	-	-	-	-	-	-	-	
5) Disputed Trade Receivables- Which have Significant Increase in Credit Risk	-	-	-	-	-	-	-	
6) Disputed Trade Receivables- Credit Impaired	-	-	-	-	-	-	-	
Total	1,722.09	950.75	85.55	56.49	3.37	189.93	3,008.18	

Unbilled trade receivables is Nil as at March 31, 2023.

Ageing for Trade Receivables - Non current outstanding as at March 31 2022 is as follows:

Particulars		Outstanding for following periods from due date of payments					
	TI	Less Than 6 Months	6 Month to 1 Year	1-2 Years	2-3 Years	More Than 3 Years	Total
1) Undisputed Trade Receivables- Considered Goods	1,722.04	79.34	20.88	4.75	36.19	25.98	1,889.18
2) Undisputed Trade Receivables- Which have Significant Increase in Credit Risk	-	25.28	-	15.69	7.20	139.75	187.92



6) Disputed Trade Receivables- Credit Impaired	1,722.04	104.62	20.88	20.44	43.39	165.73	2,077.10
5) Disputed Trade Receivables- Which have Significant Increase in Credit Risk	-	-	-	-	-	-	-
4) Disputed Trade Receivables- Considered Goods	-	-	-	-	-	-	-
3) Undisputed Trade Receivables- Credit Impaired	-	-	-	-	-	-	-

Unbilled trade receivables is Nil as at March 31, 2022.

	official trade receivables is full as at march 51, 2022.		
8	Cash and Cash Equivalents		
	Cash on hand	1.12	3.01
	Balances with Banks		
	On Currents Accounts	57.55	23.59
		58.67	26.60
9	Other Bank Balances		
	Term Deposits having remaining maturity less than 12 months	207.63	-
	Term Deposits pledged against Guarantee / Margin money	227.24	319.20
	Less: Transfer to Other Non-Current Financial Assets (More than 12 months)	100.00	-
		334.87	319.20
	Deposit with Post Office	0.06	0.06
		334.93	319.26
10	Other Current Financial Assets		
	Accrued Interest	22.68	21.16
	Other receivables	2.43	0.94
	Security deposits	1.63	1.39
		26.74	23.49
11	Current Tax Assets (Net)		
	Advance tax and TDS deducted at source (Net of provision of income tax)	-	3.84
		-	3.84
12	Other Current Assets		
	Prepaid Expenses	40.97	35.77
	Export Incentive Receivable	0.81	-
	Other Advances	97.48	53.79
	Input Tax Credit	22.67	15.20
	Others *	26.94	8.05
		188.87	112.81



13 Equity Share Capital

A. Authorized, Issued, Subscribed and Paid-up Share Capital

Authorized:

	1,025.48	1,025.48
1,02,54,750 (31st March 2022 - 1,02,54,750) Equity Shares of Rs 10 /-each fully paid up	1,025.48	1,025.48
Issued, Subscribed and Paid up:		
	1,700.00	1,700.00
6,20,000 (31st March 2022 - 6,20,000) Redeemable Non Cumulative and Non Participatory Preference Shares of Rs 100/- each #	620.00	620.00
1,08,00,000 (31st March 2022 - 1,08,00,000) equity Shares of Rs 10 /-each.	1,080.00	1,080.00

[#] For subscribed and paid up (Refer Note No 15C)

B Reconciliation of Equity Shares outstanding at the beginning and at the end of year are given below:

	2022-23		2021-22		
	Numbers	Rs in Lakhs	Numbers	Rs in Lakhs	
Equity Shares outstanding at the beginning of the year	1,02,54,750	1,025.48	10254750	1,025.48	
Addition during the year	-	-			
Equity Shares outstanding at the end of the year	1,02,54,750	1,025.48	10254750	1025.48	

C <u>Terms/Right, Preferences and Restrictions attached to equity shares</u>

The Parent Company has single class of equity shares having a par value of Rs. 10 per share. Accordingly, all equity shares rank equally with regard to dividends and share in the Group's residual assets on winding up. The equity shares are entitled to receive dividend as declared from time to time. The voting rights of an equity shareholder on a poll (not on show of hands) are in proportion to his/its share of the paid-up equity share capital of the Parent Company. Voting rights cannot be exercised in respect of shares on which any call or other sums presently payable has not been paid. Failure to pay any amount called up on shares may lead to their forfeiture.

D List of shareholders holding more than 5% of the Equity Share Capital of the Parent Company (In numbers)

	As at 31st M	arch 2023	As at 31st March 2022			
Name of shareholder	No. of Shares held	Percent- age of Holding	No. of Shares held	Percent- age of Holding		
Mr. Anil Kumar Khaitan	59,42,494	57.95%	59,42,494	57.95%		
M/S Magnum Computers Private Limited	13,27,211	12.94%	13,27,211	12.94%		
M/S Sunloc Foods Pvt Ltd	5,43,690	5.30%	5,43,690	5.30%		

E No shares have been allotted without payment of cash or by way of bonus shares during the period of five years immediately preceeding the balance sheet date.



14 (i)

(ii)

(iii)

SUNIL HEALTHCARE LIMITED

F Disclosure of Shareholding of Promoters

Disclosure of shareholding of promoters for Financial year ended on 31st March, 2023 is as follows:

	As at 31	March 2023	As at 31 N	larch 2022	% Change
Name of the shareholder	No. of Shares	% of Holding	No. of Shares	% of Hold- ing	during the year
Mr. Anil Kumar Khaitan	59,42,494	57.95	59,42,494	57.95	
Mrs. Renu Modi	2,70,600	2.64	2,70,600	2.64	
M/S Magnum Computers Private Limited	13,27,211	12.94	13,27,211	12.94	
	75,40,305	73.53	75,40,305	73.53	
Disclosure of shareholding of promoters for Financial	year ended on 31st	March, 2022 is as	follows:		
	As at 31	March 2022	As at 31 N	/larch 2021	% Change
Name of the shareholder	No. of Shares	% of Holding	No. of Shares	% of Hold- ing	during the year
Mr. Anil Kumar Khaitan	59,42,494	57.95	59,42,494	57.95	
Mrs. Renu Modi	2,70,600	2.64	2,70,600	2.64	
M/S Magnum Computers Private Limited	13,27,211	12.94	13,27,211	12.94	
	75,40,305	73.53	75,40,305	73.53	
Other Equity					
Capital Redemption Reserve					
Balance at the beginning of the year				7.50	7.5
Addition/ (Transfer) during the year					
				7.50	7.5
Retained Earnings					
Balance at the beginning of the year				3,716.09	3,080.0
Add: Profit/(Loss) during the year				668.21	642.0
Add: Remesurement of definied benefit plan				(4.11)	(5.97
				4,380.19	3,716.0
Total Reserve and Surplus (i to ii)				4,387.69	3,723.5
Other Comprehensive Income					
Revaluation Reserve on Leasehold Land (Right of U	Jse Asset)/FCTR				
Balance at the beginning of the year				294.63	294.6
Addition during the year					
				294.63	294.6
Foreign Currency Translation Reserve					
Balance at the beginning of the year				(48.21)	(35.88
Addition during the year				(59.90)	(12.33
Balance at the end of the year				(108.11)	(48.21
Total Other Equity				4,574.21	3,970.0



15

SUNIL HEALTHCARE LIMITED

Borrowings - Non- current Secured		
Term Loans		
From Bank	593.11	802.44
From Financial Institution	280.68	226.98
Vehicle Loans		
From Bank	41.23	7.50
From Financial Institution	54.07	11.70
Unsecured		
Term Loans		
From Bank	-	7.89
From Body Corporate	31.00	31.00
From Financial Institution	-	5.77
From a Director	161.00	318.00
Redeemable Preference Shares (refer note C)	115.77	100.46
	1,276.86	1,511.74
Less: Current Maturities of Non Current Borrowings		
Secured		
Term Loans		
From Bank	252.94	209.33
From Financial Institution	106.07	164.59
Vehicle Loans		
From Bank	16.47	7.50
From Financial Institution	-	4.25
Unsecured		
Term Loans		
From Bank	-	7.89
From Financial Institution	-	4.44
From Body Corporate	-	31.00
	375.48	429.00
	901.38	1,082.74
Notes:		

A. Security

- Term loans of Rs. 873.79 Lakhs (Previous Year Rs. 1,029.42 Lakhs) are secured by specific movable or immovable plant, property and equipment financed by lender. The same is also personally guaranteed by Chairman cum Managing Director and his relatives.
- 2 Vehicle loan are secured by specific vehicle financed by respective banks and financial Institution.

SUNIL HEALTHCARE LIMITED

B. Repayment of term loans and Rate of interest

Term loans of Rs. 62.39 Lakhs (31st March2022 - Rs. 104 lakhs) from financial institution is repayable in 18 monthly installment (Previous year-30 Installment) and carries interest rate ranging 9.5% to 11.5% per annum.

Term Loan of Rs 62.40 Lakhs from a financial Institution taken during the year is repayble in 36 monthly installments starting from July 2024 and carries interest rate of 10% to 12.30% per annum.

Term Loan of Rs 155.88 Lakhs from a financial Institution taken during the year is repayble in 26 monthly installments starting from May 2023 and carries interest rate of 11.50% per annum.

Term Loan of Rs. 279.11 Lakhs (31st March,2021 - Rs. 488.44 lakhs) is repayable in 16 monthly installment (Previous year - 28 Installments) and carries interest rate 7.4% to 9.5%per annum.

Term Loan of Rs 314.00 Lakhs from a Bank taken during the year is repayble in 36 monthly installments starting from November 2023 and carries interest rate of 9.50% per annum.

Vehicle loan of Rs. 54.07 Lakhs (31st March,2022 - Rs. 19.20 lakhs) is repayable in 26 monthly installment (Previous year - 24 Installments) and carries interest rate ranging 9.05 % per annum (Previous year - 9% to 15% per annum).

Vehicle loan of Rs. 41.23 Lakhs (31st March,2022 - Rs. Nil) taken during the year is repayable in 50 monthly installment and carries interest rate ranging 7.65 % per annum.

- 4 Unsecured loan of Rs. 161.00 Lakhs (31st March2022 Rs. 318.00 lakhs) from a director are repayable in the year 2024 and carries interest rate ranging 9.25% per annum.
- 5 Unsecured loan of Rs. 31.00 Lakhs (31st March2022 Rs. 31.00 lakhs) from a body corporate in the year 2024 and carries interest rate ranging 9.25% per annum.

		As at	
		31st March 2023	31st March 2022
C.	Terms/Right, Preferences and Restrictions attached to Preference shares		
(i)	5,82,500 (31st March 2022 - 5,82,500) Redeemable Non Cumulative and Non Participatory		
	Preference Shares of Rs 100/- each*	582.50	582.50
	Premium on above preference shares*	582.50	582.50
	* Refer Note No 36(B))(ii)		-

(ii) Reconciliation of Preference Shares outstanding at the beginning and at the end of year are given below:

	2022	2022-23		1-22
	Numbers	Rs in Lakhs	Numbers	Rs in Lakhs
Preference Shares outstanding at the beginning of the year	5,82,500	582.50	582500	1,025.48
Add: Issued during the year	-	-		
Preference Shares outstanding at the end of the year	5,82,500	582.50	5,82,500	1025.48

The Parent Company has issued 5,82,500, 0.01% Redeemable non cumulative preference shares of Rs. 100 each at a premium of Rs. 100 each and are redeemable at a premium of Rs. 100 each upon expiry of 20 years from the date of allotement i.e. 4th July, 2019. These preference share holders have priority over equity share holders on dividend payment and capital repayment in case of winding up of the Parent Company. The voting rights of the persons holding the Preference Shares shall be in accordance with the provisions of Section 47 and other applicable provisions, if any, of the Companies Act, 2013.



16 **Provisions - Non-Current**

Employees Benefits 160.46 207.31 160.46 207.31

Notes to Consolidated Financial Statements for the Year ended 31st March, 2023

(All amounts are in Rupees lakhs, unless otherwise stated)

17 Deferred tax liabilities (net)

A. Movement in deferred tax balances

Particulars	As at 31st March 2022	Recognized in P&L	Recognized in OCI	As at 31st Mar 2023
Deferred Tax Liabilities				
Property, plant and equipments, intangible assets and right of use assets	923.11	(2.70)	-	920.41
Fair Value of Redeemable Preference Shares	296.15	(4.25)	-	291.90
Others	0.91	(0.91)	-	-
Sub-Total (a)	1,220.17	(7.86)	-	1,212.31
Deferred Tax Assets				
Accrued expenses deductible on payment basis	87.92	14.24	(1.58)	75.26
MAT credit entitlement	211.59	(73.86)	-	285.45
Carryforward business losses including unabsorbred depreciation	188.21	188.21		-
Provision for loss allowance	52.28	5.78	-	46.50
Others	(0.53)	(15.83)	-	15.30
Sub-Total (b)	539.48	118.54	(1.58)	422.52
Net Deferred Tax Liability (a)-(b)	680.69	110.68	1.58	789.79

Particulars	As at 31st March 2021	Recognized in P&L	Recognized in OCI	As at 31st Mar 2022
Deferred Tax Liabilities				
Deferred Tax Liabilities	903.28	19.83	-	923.11
Fair Value of Redeemable Preference Shares	299.85	(3.70)	-	296.15
Others	0.65	0.26	-	0.91
Sub-Total (a)	1,203.78	16.39	-	1,220.17
Deferred Tax Assets				
Accrued expenses deductible on payment basis	84.55	(1.07)	(2.30)	87.92
MAT credit entitlement	65.55	(146.04)	-	211.59
Carryforward business losses including unabsorbred depreciation	436.44	248.23	-	188.21
Provision for loss allowance	63.94	11.66	-	52.28
Others	(1.75)	(1.22)	-	(0.53)
Sub-Total (b)	648.74	111.56	(2.30)	539.48



Net Deferred Tax Liability (a)-(b)	555.04	127.95	2.30	680.69
------------------------------------	--------	--------	------	--------

The Group has unabsorbed depreciation, carry forward business losses and unutilised MAT Credit accumulation as on the reporting date. As per the approved business plan and projections of the Group, the Group expects to utilize business losses, unabsorbed depreciation and MAT Credit within precribed/reasonable period. Further, in view of unabsorbed depreciation and MAT credit entilement, the Group has not exercised option under section 115 BAA of the Income Tax Act, 1961 and continue to recognise the taxes on income for the year and defer tax as per the normal tax rate at which management expect to recover or settle the defer tax. Group will review the above position at each year end.

B. Amounts recognised in the Statement of Profit or Loss

Particulars	For the year ended 31st March 2023	For the year ended 31st March 2022
Current tax expense		
Current year	169.44	156.00
Income tax for earlier year	-	0.46
	169.44	156.46
Deferred tax expense Charge/(Credit)		
Origination and reversal of temporary differences	110.68	127.95
	110.68	127.95
Total Tax Expense	280.12	284.41

C. Amounts recognised in Other Comprehensive Income

Particulars	For the year ended 31st March 2023	For the year ended 31st March 2022
Deferred Tax (Charge)/Credit		
Remeasurements of defined benefit obligation	1.58	2.30
Revaluation of leasehold land (Right of use assets)	-	-
	1.58	2.30

D. Reconciliation of Tax expense

Particulars	For the year ended 31st March 2023	For the year ended 31st March 2022
Accounting profit/(loss) before tax	948.33	926.47
Tax using the Group's domestic tax rate @ 27.82% (Previous Year- 27.82%)	63.82	257.74
Tax effect of:		
Non-deductible expenses	15.19	5.59
Changes in estimates related to prior years	-	0.46
Others	1.11	20.62
	280.12	284.41
Others		



18 **Borrowings - Current**

Secured

Working capital facilites from a bank	1,593.73	1,174.74
Buyer's Import Credit	650.83	735.78
	2,244.56	1,910.52
Current Maturities of Non Current Borrowings		
Secured	375.48	385.67
Unsecured	-	43.33
	375.48	429.00
	2,620.04	2,339.52

Note:

(a) Working capital facilities (including Buyers' import credit) from bank is secured by first charge by way of hypothecation of inventories, receivables, bills, and other chargeable current assets of the Company (both present and future) and extension of first mortgage / hypothecation charge on the entire Property, Plant and Equipment of Company except those non current assets financed by the bodies corporate. The same is also personally guaranteed by Chairman cum Managing director and a relative and carries interest rate of 11.15% per annum linked with 1 year MCLR (previous year - 9.4% per annum linked with 1 year MCLR).

19 Trade payables

	1,475.14	863.35
Total Outstanding dues of Creditors other than Micro enterprises and small enterprises#	1,331.79	649.74
Total Outstanding dues of Micro enterprises and Small enterprises*	143.35	213.61

^{*} For MSME disclosure, refer Note No. 39.

Ageing for Trade Payables outstanding as at March 31, 2023 is as follows:

			Outstandi	Outstanding for following periods from due date of payments			
Particulars	Unbilled	Not Due	Less Than 1 Year	1-2 Years	2-3 Years	More Than 3 Years	Total
1) MSME		45.74	92.81	4.80	-	-	143.35
2) Others	131.20	943.52	246.15	3.14	1.58	6.20	1,331.79
3) Disputed Dues - MSME	-	-	-	-	-	-	-
4) Disputed Dues - Others	-	-	-	-	-	-	-
Total	131.20	989.26	338.96	7.94	1.58	6.20	1,475.14



Ageing for Trade Payables outstanding as at March 31, 2022 is as follows:

			Outstandi	ng for following paym		due date of	
Particulars	Unbilled	Not Due	Less Than 1 Year	1-2 Years	2-3 Years	More Than 3 Years	Total
1) MSME	-	97.76	115.80	0.05	0.00	-	213.61
2) Others	209.22	171.43	233.98	1.78	7.39	25.94	649.74
3) Disputed Dues - MSME	-	-	-	-	-	-	-
4) Disputed Dues - Others	-	-	-	-	-	-	-
Total	209.22	269.19	349.78	1.83	7.39	25.94	863.35

20 Other Current Financial Liabilities

	28.99	61.92
Capital Creditors**	14.29	53.83
Interest Accrued*	14.70	8.09

 $^{^{}st}$ Refer Note No. 35 for Related party disclosures.

21 Other Current Liabilities

Statutory dues	54.35	27.49
Advances from customers	11.08	427.77
Interest Payable on MSME Dues	15.34	6.52
Accruals to employees and others	102.64	96.71
	183.41	558.49

22 Current Tax Liability(net)

Current Tax Liability	52.58	24.75
	52.58	24.75

23 **Provisions- Current**

Employees Benefits	110.07	108.71
	110.07	108.71

^{**} Capital Creditors includes MSME Creditors of Rs. 3.98 Lakhs (31st March 2022- Rs.15.38 Lakhs)



24

SUNIL HEALTHCARE LIMITED

Notes to Consolidated Financial Statements for the Year ended 31st Mar, 2023

(All amounts are in Rupees lakhs, unless otherwise stated)

	For the year	For the year ended		
	31st March 2023	31-Mar-2022		
Revenue from Operations:	-			
Sale of Products				
Empty Capsules	11,045.61	11,915.84		
Other Operating Revenue				
Export Incentives	3.49	0.57		
	11,049.10	11,916.41		

As per the terms of the contract with its customers, all performance obligations are completed at point of time since the Group has a right to receive consideration from its customers for all completed performance obligations. Accordingly, the Group has availed the practical expedient available under paragraph 121 of Ind AS 115 and dispensed with the additional disclosures with respect to performance obligations that remained unsatisfied (or partially unsatisfied) at the balance sheet date. Further, since the terms of the contracts directly identify the transaction price for each of the completed performance obligations, in all material respects, there are no elements of transaction price which have not been included in the revenue recognised in the Financial Statement. Also, there is no difference between the contract price and the revenue from contract with customers.

- a) Unsatisfied performance obligation (contract liabilities) Refer note no.21.
- b) The above revenues have been recongnised at point of time.
- c) Payment terms with customers generally ranges between 0 to 150 days from the completion of performance obligation. Considering the same, the Group elects to use practical expedient as given in IND AS 115 "Revenue from contracts with customers", hence there are no significant financing component in any transaction with the customers.
- d) Sale of the products within india Rs. 8,446.72 lakhs (Previous Year Rs. 8,784.96 lakhs) and outside india Rs. 2,602.38 lakhs (Previous Year Rs. 3,131.45 lakhs).
- e) For contract assets and balances, refer note no. 7.

25 Other Income:			
Interest Income		21.10	21.63
Unspent liabilities written back		261.16	26.57
Net Gain on foreign currency transa	actions and translation	127.85	70.63
Provision no longer required, writte	en back	2.00	41.93
Gain on fair valuation of mutual fur	nds	-	0.94
Gain on sale of Mutual Fund measu	red at fair value	0.49	5.33
Net Gain on sale of Property, Plant	& Equipment	8.98	-
Misc. Income		28.06	0.51
		449.64	167.55
26 Cost of Materials Consumed:			
Raw Material			
Gelatine		4,798.87	4,099.88
Colour & Chemical		199.68	216.48
		4,998.55	4,316.36
Less: Transfer to Capital Work-in-Pro	ogress/Capitalised	14.41	26.22
		4,984.14	4,290.14



27	Changes in Inventories of Finished goods and Work-in-progress Opening Inventories		
	Work-in-Progress	262.59	597.25
	Finished Goods	211.25	378.67
	Capsule Scrap*	10.06	3.25
		483.90	979.17
	Less: Closing Inventories Work-in-Progress	354.77	262.59
	Finished Goods	454.59	211.25
	Capsule Scrap	5.83	10.06
	Transition adjustments	(51.62)	(19.88)
		763.57	464.02
	Change in inventories	(279.67)	515.15
28	*Includes inventory generated Rs. 0.92 Lakhs (Previous year Rs. 2.49 Lakhs) on commissio Employee Benefits Expenses:	ning of new product line.	
	Salaries and Wages	1,310.27	1,259.08
	Contribution to Provident fund	89.39	82.42
	Gratuity Expense	32.85	30.48
	Employee Welfare	46.53	52.91
	Employee Wellare	1,479.04	1,424.89
	Less: Transfer to Capital Work-in-Progress/Capitalised	1.33	5.92
	Less. Transfer to Capital Work in 110gress/Capitalised	1,477.71	1,418.97
29	Finance Costs:		
	Interest Expenses	308.84	245.04
	Interest on lease liabilities	13.63	4.33
	Unwinding charges of Preference Shares	15.30	13.28
	Other Borrowing Costs	68.21	80.17
	Interest on Statutory dues	10.77	6.06
		416.75	348.88
29.1	Depreciation and Amortization Expenses:		
	Depreciation on Property, Plant and Equipements	631.53	601.88
	Depreciation on Right of Use Assets	65.13	24.16
	Amortization of Intangiable Assets	4.52	4.69
		701.18	630.73
30	Other Expenses:		
	Concumption of Stores and Spares	71.88	89.60
	Consumption of Stores and Spares		
	Power and Fuel	934.55	889.97
	Job Work charges	316.74	375.72



Packing Materials	302.89	273.31
Repairs to Buildings	41.21	34.06
Repairs to Machinery	221.65	306.11
Repairs to Others	31.74	37.63
Travelling & Conveyance	103.19	42.83
Legal & Professional Charges	159.88	156.35
Rates and Taxes	10.47	18.66
Rent	13.78	19.88
Insurance	71.40	71.20
Auditors' Remuneration - (a)	9.38	11.93
Freight and Forwarding Expenses (Net)	622.00	651.35
Selling Commission	7.43	31.64
Claim paid to a Supplier	-	172.55
Donation	7.97	-
Directors' Fee	4.85	4.34
Loss on sale of property, plant and equipment	-	0.13
Provision for expected credit loss	(20.78)	(41.93)
Baddebts Written off	31.81	319.34
CSR expense	27.90	11.24
Sundry balances Written off	13.44	150.54
Miscellaneous	288.42	298.46
	3,271.80	3,924.91
Less: Transfer to Capital Work-in-Progress/Capitalised	0.69	11.28
	3,271.11	3,913.63

31 Earning per Share (EPS) of Rs. 10/- each

Basic EPS amounts are calculated by dividing the profit/(loss) for the year attributable to equity holders of the Group by the weighted average number of equity shares outstanding during the year.

Diluted EPS amounts are calculated by dividing the profit/(loss) attributable to equity holders (after adjusting impact on profit of dilutive potential equity shares) by the aggregate of weighted average number of equity shares outstanding during the year and the weighted average number of equity shares that would be issued on conversion of all the dilutive potential equity shares into equity shares.

	31st March, 2023	31st March, 2022
Profit/(Loss) for the year	668.21	642.06
Weighted average number of equity shares outstanding at the end of the year for basic and diluted EPS	1,02,54,750	1,02,54,750
Face value of per share	10.00	10.00
Basic and Diluted EPS (in Rs.)	6.52	6.26



Notes to Consolidated Financial Statements for the Year ended 31st Mar, 2023 (All amounts are in Rupees lakhs, unless otherwise stated)

32 Contingent liabilities, contingent assets and commitments

Particulars	As at 31st March, 2023	As at 31st March, 2022
Contingent liabilities in respect of:		

Demand for interest and penalty on delay deposit of provident fund under the Employees

provident fund and miscallaneous provisions Act, 1952, disputed by the Group

In the Opinion of the management, the Group has fair chances of success in the above case and thus chances of liability devolving on the Group is not probable and hence no provision in respect thereof has been made in the books.

2.72

2.72

B Commitments

(i)

(i) Estimated amount of contracts remaining to be executed on capital account and not provided for (Advances paid Rs.6.28 Lakhs (31 March 2022- Rs.98.28 Lakhs))

C Others

Α

- (i) The Group has procured certain capital goods in earlier years under EPCG Scheme at concessional rate of duty against commitment to fullfill export obligation. As on 31st March, 2023 the Group is contingently liable to pay differential custom duty Rs. 123.55 Lakhs (31 March 2022- Rs. 123.55 lakhs) on balance fullfillment of export obligation. In view of past export performance and future projections, the management is hopeful of completing the export obligation within stipulated time and expect no cash outflow on this account.
- (ii) The Group has procured certain raw materials under advance license scheme without payment of custom duty against commitment to fullfill export obligation. As on 31st March, 2022 the Group is contingently liable to pay custom duty Rs. 24.86 Lakhs (31 March 2022- Rs.140.20 lakhs) on balance fullfillment of export obligation. In view of past export performance and future projections, the management is hopeful of completing the export obligation within stipulated time, and expect no cash outflow this account.

33 Unhedged foreign exchange derivatives and exposures outstanding at the year-end:

Particulars	Amount (Foreign Currency in Lakhs)	Amount (Equiva- lent Rs. in Lakhs)	Amount (Foreign Currency in Lakhs)	Amount (Equiva- lent Rs. in Lakhs)	
	31st Mar	31st March, 2023		31st March, 2022	
Open Exposures (Unhedged)					
Receivables					
USD	9.92	815.51	5.51	417.49	
EURO	1.39	124.55	0.05	4.60	
Payables (inculding borrowings)					
USD	13.61	1,118.59	12.92	979.25	

34 Employee benefits

The Group contributes to the following post-employment defined benefit plans in India.

(i) Defined Contribution Plans:

The Group makes contributions towards provident fund to a defined contribution retirement benefit plan for qualifying employees. Under the plan, the Group is required to contribute a specified percentage of payroll cost to the retirement benefit plan to fund the benefits.

Particulars	For the year ended	
	31st March, 2023	31st March, 2022
Contribution to Provident Fund	89.39	82.42

(ii) Defined Benefit Plan:

The Group provides for gratuity for employees in India as per the Payment of Gratuity Act, 1972. Employees who are in continuous service for a period of 5 years are eligible for gratuity. The amount of gratuity payable on retirement/termination is the employees last drawn basic salary per month computed proportionately for 15 days salary multiplied for the number of years of service. Gratuity liability is being contributed to the scheme formed and administrated by LIC.

The most recent actuarial valuation of plan assets and the present value of the defined benefit obligation for gratuity were carried out as at 31 March 2023. The present value of the defined benefit obligations and the related current service cost and past service cost, were measured using the Projected Unit Credit Method.

A. Movement in net defined benefit (asset) liability

The following table shows a reconciliation from the opening balances to the closing balances for net defined benefit (asset) liability and its components:

	31	31st March, 2023 31st March, 2022			31st March, 2022		
Particulars	Defined benefit obligation	Fair value of plan assets	Net defined benefit (asset)/ liability	Defined benefit obligation	Fair value of plan as- sets	Net defined benefit (asset)/ liability	
Balance as at 1 April	210.05	40.24	169.81	182.92	19.80	163.12	
Included in profit or loss							
Current service cost	20.55	-	20.55	19.48	-	19.48	
Interest cost / (income)	15.22	2.91	12.31	12.34	1.34	11.00	
	35.77	2.91	32.86	31.82	1.34	30.48	
Included in OCI							
Remeasurements loss / (gain)							
-Actuarial loss / (gain) arising from:							
-Demographic assumptions	-	-	-	-	-	-	
-Financial assumptions	(10.68)	-	(10.68)	(8.21)	-	(8.21)	
-Experience adjustment	16.34	-	16.34	16.53	-	16.53	
-On plan assets	-	(0.04)	0.04	-	0.05	(0.05)	
	5.66	(0.04)	5.70	8.32	0.05	8.27	
Other							
Contributions paid by the employer	-	13.91	(13.91)	-	32.06	(32.06)	
Benefits paid	(12.82)	(5.98)	(6.84)	(13.01)	(13.01)	-	
	(12.82)	7.93	(20.75)	(13.01)	19.05	(32.06)	
Balance as at 31 March	238.66	51.04	187.61	210.05	40.24	169.81	



В.	Plan assets	31/03/2023	31/03/2022
	Fund managed by insurer	100%	100%
		100%	100%

In the absence of detailed information regarding plan assets which is funded with Insurance Group, the composition of each major category of plan assets, the percentage or amount for each category to the fair value of plan assets has not been disclosed.

C.	Actuarial assumptions	31/03/2023	31/03/2022
	The following were the principal actuarial assumptions at the reporting date (expressed as weighted averages).		
	Discount rate	7.45%	7.25%
	Expected rate of future salary increase	Nil for the first year and 3% thereafter	3.00%
	Mortality	100% of	100% of IAI M

Assumptions regarding future mortality have been based on published statistics and mortality tables.

The Group expects to pay Rs 187.61 Lakhs (31 March 2022- Rs. 169.81 Lakhs) in contribution to its defined benefit plans in the next year.

D. Sensitivity analysis

Reasonably possible changes at the reporting date to one of the relevant actuarial assumptions, holding other assumptions constant, would have affected the defined benefit obligation by the amounts shown below.

Particulars	31-03-2023		31-03-2022	
	Increase	Decrease	Increase	Decrease
Discount rate (-/+1% Movement)	222.82	256.83	195.23	227.17
Salary Growth rate (-/+1% Movement)	257.55	221.96	227.75	194.52

Sensitivities due to mortality & withdrawals are insignificant & hence ignored. Sensitivities as to rate of inflation, rate of increase of pensions in payment, rate of increase of pensions before retirement & life expectancy are not applicable being a lump sum benefit on retirement.

Although the analysis does not take account of the full distribution of cash flows expected under the plan, it does provide an approximation of the sensitivity of the assumptions shown.

E. Description of Risk Exposures:

Valuations are based on certain assumptions, which are dynamic in nature and vary over time. As such Group is exposed to various risks as follow -

A) Salary Increases- Higher than expected increase in salary will increase the defined benefit obligation.

B) Investment Risk – Assets / liabilities mismatch and actual investment return on assets lower than the discount rate assumed at the last valuation date can impact the liability / Assets.

C) Discount Rate - Reduction in discount rate in subsequent valuations can increase the plan's liability.

D) Demographic risk: This is the risk of variability of results due to unsystematic nature of decrements that includes mortality, withdrawals, disability and retirement. The effect of these decrements on the defined benefit obligation is not straight forward and depends on the combination of salary increase, discount rate and vesting criteria. It is important not to overstate withdrawals because in the financial analysis the employee benefit of a short career employee typically costs less per year as compared to a long service employee.



35 Related party Transactions

A. Related parties and their relationships as identified by the Group

i) Key Managerial Personnel (KMP) and their relatives

Name	Designation and Relationship
Mr. Anil Kumar Khaitan	Chairman cum Managing Director
Mrs. Sarita Khaitan	Strategy officer, Wife of Chairman cum Managing Director
Mr. Ishan Khaitan	President Operation and Marketing, Son of Key Management Personal
Mrs. Aanchal Khaitan	Manager Business Development, Daughter in law of Key Management Personal
Mr. Kahaan Khaitan	President Procurement, Son of Key Management Personal
Mr. Rakesh Mohan	Independent Director and KMP under IndAS
Mr. Sanjay kumar Kaushik	Director and KMP under IndAS
Mr. Harish Pal Kumar	Independent Director and KMP under IndAS
Mr. Krishna Venkatachalam Rajan	Director and KMP under IndAS
Mr. Bejon Kumar Mishra	Independent Director and KMP under IndAS
Mrs. Mudita Chaturvedi	Independent Director and KMP under IndAS
Mr. Pawan Rathi	Chief Financial Officer
Mr. Santosh Sharma	Compnay Secretary (till 10th August, 2022)
Mr. Satyendu Pattnaik	Compliance Officer/Compnay Secretary (w.e.f. 12th August, 2022)

B. Transactions with the above in the ordinary course of business

Nature of Transaction	For the ye	ear ended
	31-Mar-23	31-Mar-22
Payments to Key Managerial Personnel and their relatives		
(i) Short-term Employee benefits		
Mr. Anil Kumar Khaitan	29.05	29.63
Mrs. Sarita Khaitan	29.18	28.29
Mr. Ishan Khaitan	28.64	28.93
Mr. Kahaan Khaitan	28.69	28.93
Mrs. Anchal khaitan	5.68	5.68
Mr. Pawan Rathi	35.98	32.75
Mr. Santosh Sharma	14.87	20.14
Mr. Satyendu Pattnaik	13.11	-
Directors' Sitting Fee:		
Mr. Rakesh Mohan	0.85	0.77
Mr. Sanjay kumar Kaushik	1.19	1.02
Mr. Harish Pal Kumar	1.11	0.94
Mr. Krishna Venkatachalam Rajan	0.51	0.43
Mr. Bejon Kumar Mishra	0.77	0.85
Mrs. Mudita Chaturvedi	0.43	0.34



-Salary Payable

Mr. Kahaan Khaitan -Salary Payable

Mrs. Anchal khaitan -Salary Payable

Mr. Pawan Rathi - Salary Payable

Mr. Santosh Sharma

- Salary Payable

(ii) Rent, Repair and Maintenance

SUNIL HEALTHCARE LIMITED

Mrs. Sarita Khaitan 45.43 24.78 (iii) Loan Repayament Mr. Anil Kumar Khaitan 157.00 363.00 (iv) Interest paid/payable Mr. Anil Kumar Khaitan 21.91 46.03 Closing balance at the year end: Mr. Anil Kumar Khaitan -Loan outstanding 161.00 318.00 -Salary Payable 4.58 1.26 -Payable against redeemable preference shares 565.00 565.00 Mrs. Sarita Khaitan -Salary Payable 1.51 1.50 Mr. Ishan Khaitan

1.59

1.67

0.41

1.56

1.63

0.15

0.41

2.73

1.27

excludes provision in respect of gratuity, compensated absences etc. as the same is determined on an actuarial basis for Group as whole.

Mr. Satyendu Pattnaik		
- Salary Payable	1.31	

'Summary of payment made to KMP

'Short term employee benefits* 190.06 178.70

^{*}excludes provision in respect of gratuity and compensated absenses as the same is determined on an actuarial basis for Group as whole.

36 Financial instruments – Fair values and risk management

Fair value measurements

A. Financial instruments by category

Particulars	As at 31st M	arch, 2023	As at 31st March, 2022	
	Amortised Cost	FVTPL	Amortised Cost	FVTPL
Financial assets				
Investments - Non Current	-	-	-	103.27
Loans - Current	-	-	-	-
Trade receivables	2,841.04	-	1,889.18	-
Cash and cash equivalents	58.67	-	26.60	-
Bank balances other than above	334.93	-	319.26	-
Others				
Non Current	199.37	-	99.28	-
Current	26.74	-	23.49	-
	3,460.76	-	2,357.81	103.27
Financial liabilities				
Borrowings				
Non-current	901.38	-	1,082.74	-
Current	2,244.56	-	1,910.52	-
Trade payables	1,475.14	-	863.35	-
Other - Current	28.99	-	61.92	-
Lease Liability - Current	157.48		46.16	
	4,807.54	-	3,964.68	-

B. Fair value hierarchy

The Group uses the following hierarchy for determining and disclosing the fair value of financial instruments by valuation technique:

Level 1 inputs are quoted prices /net asset value (unadjusted) in active markets for identical assets or liabilities that the Group can access at the measurement date;

Level 2 inputs are inputs, other than quoted prices (unadjusted) included within Level 1, that are observable for the asset or liability, either directly or indirectly; and

Level 3 inputs are unobservable inputs for the asset or liability.

The Group has assessed that the fair value of trade receivables, cash and cash equivalents, other bank balances, other current financial assets, trade payables and other current financial liabilities approximate to their carrying amounts largely due to the short-term maturities of these instruments. Where such items are non-current in nature, the same has been classified as Level 3 and fair value determined present value. Similarly, unquoted equity instruments in subsidiaries Group have been considered at cost less impairement, if any, and has been excluded in the fair value measurement disclosed below.

The fair value of the financial assets and liabilities is included at the amount at which the instrument could be exchanged in a current transaction between willing parties, other than in a forced or liquidation sale. The following methods and assumptions were used to estimate the fair values:

- Borrowings are evaluated by the Group based on parameters such as interest rates.
- The fair value of other financial liabilities, is estimated by discounting future cash flows using rates currently available for debt on similar terms, credit risk and remaining maturities.
- The fair values of the Group's interest-bearing borrowings and loans are determined by using DCF method using discount rate that reflects the issuer's borrowing rate as at the end of the reporting period. No own non- performance risk as at 31st March 2023 was assessed. The following table provides the fair value measurement hierarchy of the Group's assets and liabilities.

Quantitative disclosures fair value measurement hierarchy for assets as at 31st March 2023:

Particulars	As at 31 March 2023				
	Carrying Value	Level 1	Level 2	Level 3	Total
Financial assets					
Investments - Non Current	-		-		-
Other Non-Current Financial Assets	199.37			199.37	199.37
Leasehold Land	1,414.59	-	-	1,414.59	1,414.59
Total assets	1,613.96	-	-	1,613.96	1,613.96
Financial liabilities					
Borrowings					
Non-current - Redeemable Preference Shares (including interest component)	115.77	-	-	115.77	115.77
Total liabilities	115.77	-	-	115.77	115.77

There are no transfers between level 1 and level 2 during the year.

Fair value measurements as at 31st March, 2022

Particulars	As at 31 March 2022				
	Carrying Value	Level 1	Level 2	Level 3	Total
Financial assets					
Investments - Non Current	103.27	-	103.27	-	103.27
Other Non-Current Financial Assets	99.28			99.28	99.28
Leasehold Land	1,414.59	-	-	1,414.59	1,414.59
Total assets	1,617.14	-	103.27	1,513.87	1,617.14
Financial liabilities					
Borrowings					
Non-current - Redeemable Preference Shares (including interest component)	100.46		-	100.46	100.46
Total liabilities	100.46	-	-	100.46	100.46

There are no transfers between level 1 and level 2 during the year

Significant unobservable inputs considered in Level 3 Fair valuation are as under:-

- (i) Valuation of lease hold Land (right of use Assets) was carried out by Market Approach uses prices and other relevant information generated by market transactions involving comaprable assets and considers qualitative and quantitative factors (Comparable companies valuation method) by using market multiples or matrix pricing (comapare with Benchmarks) in financial year 2019-20. It reveals that similar properties are available for sale in nearby area in the range of Rs 12,500 to Rs 14,000 per Square Yard depending upon various attributes such as size, shape, location, frontage, frontage to depth ration, marketability, demand & supply of similar properties in the said locality.
- (ii) (a) In the year of issuance, valuation of preference shares was carried out by independent valuer using NPV of projected cash flows based on discounted cash flow method, wherein NPV of the preference shares measured based on security available, statement of credit rating of instruments, trading in stock exchange, etc. The estimated fair value of RPS is Rs 67.98 Lakhs as on allotement date i.e. 4th July 2019 considering repayment period of 20 years and market interest rate of 14.20%.
 - (b) Rate of return considered 14.20% which includes risk free return of 7.20% based on 20 years bond rate and Risk preminum of 7.00%. Risk premium has been considered due to the reasons like lack of liquidty due to unquoted instruments, declining operations since March 2019, customer concentration Risk, other business risk as per credit rating which has also downgraded.

II. Financial risk management

SUNLOC

SUNIL HEALTHCARE LIMITED

The Group principal financial liabilities, comprise borrowings, trade and other payables and lease liabilities. The main purpose of these financial liabilities is to finance and support the Group operations. The Group principal financial assets include loans, trade and other receivables, cash and cash equivalents and other bank balances that derive directly from its operations. The Group also holds FVTPL investments and investment in subsidiary companies measured at cost, unless otherwise as stated.'

i. Risk management framework

The Group's board of directors has overall responsibility for the establishment and oversight of the Group's risk management framework. The board of directors has established the processes to ensure that executive management controls risks through the mechanism of property defined framework.

The Group's risk management policies are established to identify and analyse the risks faced by the Group, to set appropriate risk limits and controls and to monitor risks and adherence to limits. Risk management policies and systems are reviewed by the board annually to reflect changes in market conditions and the Group's activities. The Group, through its training and management standards and procedures, aims to maintain a disciplined and constructive control environment in which all employees understand their roles and obligations.

The Group's Audit Committee oversees compliance with the Group's risk management policies and procedures, and reviews the adequacy of the risk management framework in relation to the risks faced by the Group. The Audit Committee is assisted in its oversight role by Internal Audit. Internal Audit undertakes both regular and ad hoc reviews of risk management controls and procedures, the results of which are reported to the Audit Committee.

ii. Credit risk

Credit risk is the risk of financial loss to the Group if a customer or counterparty to a financial instrument fails to meet its contractual obligations, and arises principally from the Group's receivables from customers and investments in debt securities.

Trade receivables

The Group's exposure to creditrisk is influenced mainly by the individual characteristics of each customer. However, management also considers the factors that may influence the creditrisk of its customer base, including the defaultrisk of the industry and country in which customer so perate. The Group Management has established a credit policy under which each new customer is analysed individually for credit worthiness before the Group's standard payment and delivery terms and conditions are offered. The Group's review includes market check, industry feedback, past financials and external ratings, if they are available, and in some cases bank references. Sale limits are established for each customer and reviewed quarterly. Any sales exceeding those limits require approval from the President of the Group. More than 60 % of the Group's customers have been transacting with the Group for over four years, and no impairment loss has been recognized against these customers. In monitoring customer credit risk, customers are reviewed according to their credit characteristics, including whether they are an individual or a legal entity, their geographic location, industry and existence of previous financial difficulties.

The Group establishes an allowance for impairment that represents its expected credit losses in respect of trade and other receivables. The management uses a simplified approach for the purpose of computation of expected credit loss for trade receivables.

The Group has taken the credit insurance policy for its domestic customers to mitigate the financial loss in case default in payment. Risk on export customers is covered through the ECGC Ltd.

The gross carrying amount of trade receivables is Rs. 3,008.18 Lakhs (31 March 2022 – Rs. 2,077.10 Lakhs).

Reconciliation of provision for expected credit loss

	31-03-2022
187.92	229.85
(20.78)	(41.93)
167.14	187.92
	(20.78)



The following table provides information about exposure to credit risk and expected credit loss for trade receivables for customers for the year ended 31st March 2023:

	Gross Carrying Amount	Weight- ed-Aver- age Loss Rate	Loss Allowance
Not Due	1,722.09	0%	-
Less Than 6 Months	950.75	0%	-
6 Month to 1 Year	85.55	16%	13.57
1-2 Years	56.49	10%	5.82
2-3 Years	3.37	1%	0.04
More Than 3 Years	189.93	78%	147.71
	3,008.18		167.14

The following table provides information about exposure to credit risk and expected credit loss for trade receivables for customers for the year ended 31st March 2022:

	Gross Carrying Amount	Weight- ed-Aver- age Loss Rate	Loss Allowance
Not Due	1,722.04	0%	-
Less Than 6 Months	104.62	24%	25.28
6 Month to 1 Year	20.88	0%	-
1-2 Years	20.44	77%	15.69
2-3 Years	43.39	17%	7.20
More Than 3 Years	165.73	84%	139.75
	2,077.10		187.92

iii. Liquidity risk

Liquidity risk is the risk that the Group will encounter difficulty in meeting the obligations associated with its financial liabilities that are settled by delivering cash or another financial asset. The Group's approach to managing liquidity is to ensure, as far as possible, that it will have sufficient liquidity to meet its liabilities when they are fallen due, under both normal and stressed conditions, without incurring unacceptable losses or risking damage to the Group's reputation.

Prudent liquidity risk management implies maintaining sufficient cash and marketable securities and the availability of funding through an adequate amount of committed credit facilities to meet obligations when due and to close out market positions. Due to the dynamic nature of the underlying businesses, Group treasury maintains flexibility in funding by maintaining availability under committed credit lines.

Management monitors rolling forecasts of the Group's liquidity position (comprising the undrawn borrowing facilities) and cash and cash equivalents on the basis of expected future cash flows. In addition, the Group's liquidity management strategy involves projecting cash flows in major currencies and considering the level of liquid assets necessary to meet these, monitoring balance sheet liquidity ratios against internal and external regulatory requirements and maintaining debt financing plans.

Maturities of financial liabilities

The following are the remaining contractual maturities of financial liabilities at the reporting date. The amounts are gross and undiscounted, and exclude contractual interest payments and the impact of netting agreements.

Contractual undiscounted cash flows

Particulars	Carrying Amount 31st March, 2023	On de- mand	Less than 1 Year	1-5 Years	More than 5 years	Total
Financial Liabilities						
Borrowings	3,405.65	1,593.73	1,026.31	785.61	-	3,405.65
Redeemable Preference shares	115.77	-	-	-	1,165.00	1,165.00
Trade payables	1,475.14	-	1,475.14	-	-	1,475.14
Other current financial liabilities	28.99	-	28.99	-	-	28.99
Lease Liabilities	157.48	-	89.76	84.08		173.84
Total Financial liabilities	5,183.02	1,593.73	2,620.20	869.69	1,165.00	6,248.62

Particulars		Con	tractual undisc	ounted cash fl	ows	
	Carrying Amount 31st March, 2022	On de- mand	Less than 1 Year	1-5 Years	More than 5 years	Total
Financial Liabilities						
Borrowings	3,321.80	1,174.74	1,164.78	982.27	-	3,321.80
Redeemable Preference shares	100.46		-	-	1,165.00	1,165.00
Trade payables	863.35		863.35	-	-	863.35
Other current financial liabilities	61.92		61.92	-	-	61.92
Lease Liabilities	46.16		24.41	21.75		46.16
Total Financial liabilities	4,393.69	1,174.74	2,114.47	1,004.02	1,165.00	5,458.23
iv. Market risk						

Market risk is the risk that changes in market prices – such as foreign exchange rates and interest rates – will affect the Group's income or the value of its holdings of financial instruments. The objective of market risk management is to manage and control market risk exposures within acceptable parameters, while optimizing the return.

a. Currency risk

The Group is exposed to foreign exchange risk arising from foreign currency transactions, primarily with respect to the USD and small exposure in Euro . Foreign exchange risk arises from future commercial transactions and recognised assets and liabilities denominated in a currency that is not the Group's functional currency (Rs.). The risk is measured through a forecast of highly probable foreign currency cash flows. Group's export earnings and payables in foreign currencies are naturally hedged, therefore, the Group generally donot take forward contract seperately to hedge the foreign currency risk. In respect of other monetary assets and liabilities denominated in foreign currencies, the Group's policy is to ensure that its net exposure is kept to an acceptable level by buying or selling foreign currencies at spot rates when necessary to address short-term imbalances.

Exposure to currency risk

The summary quantitative data about the Group's exposure to currency risk as reported to the management of the Group is as follows:

Particulars	As at 31 Ma	rch 2023	As at 31 March 2022		
	USD	EUR	USD	EUR	
Receivables	9.92	1.39	5.51	0.05	
Payables	13.61	-	12.92	-	
Net statement of financial position exposure	(3.69)	1.39	(7.41)	0.05	

The following significant exchange rates have been applied

Particulars	Year end s	Year end spot rates		
	31 March 2023	31 March 2022		
USD 1	82.2169	75.81		
EUR 1	89.6076	84.66		

Sensitivity analysis

A reasonably possible strengthening (weakening) of the Rs. against USD at reporting date would have affected the measurement of financial instruments denominated in a foreign currency and affected equity and profit or loss by the amounts shown below. This analysis assumes that all other variables, in particular interest rates, remain constant.

Particulars	Impact on Profit or loss		impact on Equity, net of tax	
	Strength- ening	Weakening	Strength- ening	Weakening
31st March 2023				
USD (10% movement)	30.31	(30.31)	21.88	(21.88)
Euro (10% movement)	(12.46)	12.46	(8.99)	8.99
31st March 2022				
USD (10% movement)	56.18	(56.18)	40.55	(40.55)
Euro (10% movement)	(0.46)	0.46	(0.33)	0.33

Interest rate risk

The Group is exposed to interest rate risk on financial liabilities such as borrowings, both Non-current and Current. It maintains a balance of fixed and floating interest rate borrowings and the proportion is determined by current market interest rates, projected debt servicing capability and view on future interest rates.

Currently the Group's borrowings are within acceptable risk levels, as determined by the management, hence the Group has not taken any swaps to hedge the interest rate risk.

Exposure to interest rate risk

The interest rate profile of the Group's interest-bearing financial instruments as reported to the management of the Group is as follows.

	Nominal Amou	
Particulars	31st March, 2023	31st March, 2022
Fixed-rate instruments		
Borrowings	287.30	381.84
Variable-rate instruments		
Borrowings	3,234.11	3,040.41

Cash flow sensitivity analysis for variable-rate instruments

A reasonably possible change of 50 basis points in interest rates at the reporting date would have increased (decreased) equity and profit or loss by the amounts shown below. This analysis assumes that all other variables, in particular foreign currency exchange rates, remain constant.

	Impact on P	Impact on Profit or loss		
Particulars	50 bp Decrease	50 bp Increase	50 bp Decrease	50 bp Increase
31st March 2023				
Variable-rate instruments	16.17	(16.17)	11.67	(11.67)
Cash flow sensitivity	16.17	(16.17)	11.67	(11.67)
31st March 2022				
Variable-rate instruments	15.20	(15.20)	10.97	(10.97)
Cash flow sensitivity	15.20	(15.20)	10.97	(10.97)

Fair value sensitivity analysis for fixed-rate instruments

The Group does not account for any fixed-rate financial assets or financial liabilities at fair value through profit or loss. Therefore, a change in interest rates at the reporting date would not affect profit or loss.

37 Segment Reporting

Information about geographical areas

The board of directors of the Company which have been identified as being the chief operating decision maker (CODM), evaluate the Company's performance. Based on identical products the Company deals in, which have similar risks and rewards, the entire business has been considered as a single segment i.e. Empty Capsules, in terms of Ind AS-108 on segment reporting.

The Empty Capsules segment is managed on a worldwide basis, but manufacturing facilities and sales offices are primarily in India. The geographic information analyses, the Company's revenue and non-current assets by the Company's country of domicile and other countries. In presenting the geographic information, segment revenue has been based on the geographic location of customers and segment assets were based on the geographic location of the assets.

Particulars		2022-23		2021-22		
	Within India	Outside India	Total	Within India	Outside India	Total
Revenue from Operations	8,446.72	2,602.38	11,049.10	8,517.91	3,398.49	11,916.41

All non current assets except trade receivables are located in India.

Major Customer

Two (previous year - two) major customers has individually contributed more than 10% of the revenue from operation of the Group.

38 Capital management

For the purpose of the Group's capital management, capital includes issued equity capital, share premium and all other equity reserves attributable to the equity holders of the Company. The primary objective of the Group's capital management is to maximise the shareholder value.

The Group manages its capital structure and makes adjustments in light of changes in economic conditions and the requirements of the financial covenants. To maintain or adjust the capital structure, the Group may adjust the dividend payment to shareholders, return capital to shareholders or issue new shares. The Group monitors capital using a gearing ratio, which is net debt divided by total capital plus net debt. The Group includes within net debt, interest bearing loans and borrowings less cash and cash equivalents.

The following table summarises the capital of the Group:

Particulars	31st March, 2023	31st March, 2022
Equity Share Capital (Note-14)	1,025.48	1,025.48
Other Equity (Note-15)	4,574.21	3,970.01
Total Equity	5,599.69	4,995.49
Non-Current Borrowings (Note-16)	901.38	1,082.74
Current Borrowings (Note-19)	2,620.04	2,339.52
Total Debts	3,521.41	3,422.26
Total Equity and Debts	9,121.10	8,417.75
Gearing Ratio	0.39	0.41

Based on the information available, as identified by the management there are certain vendors who have confirmed that they are covered under the Micro, Small and Medium Enterprises Development Act, 2006. Disclosures relating to dues of Micro and Small enterprises under section 22 of 'The Micro, Small and Medium Enterprises Development Act, 2006, are given below:

Particulars	As at 31st March 2023	As at 31st March 2022
The principal amount and the interest due thereon remaining unpaid to any supplier as at the end of accounting years.		
- Principal amount due to micro and small enterprises	143.35	210.53
- Interest due on above	15.34	6.52
The amount of interest paid by the buyer in terms of section 16, of the Micro Small and Medium Enterprise Development Act, 2006 along with the amounts of the payment made to the supplier beyond the appointed day during the year.	Nil	Nil
The amount of interest due and payable for the period of delay in making payment (which have been paid but beyond the appointed day during the year) but without adding the interest specified under Micro Small and Medium Enterprise Development Act, 2006.	3.74	Nil
The amount of interest accrued and remaining unpaid at the end of each accounting year, and	15.34	6.52
The amount of further interest remaining due and payable even in the succeeding periods, until such date when the interest dues as above are actually paid to the small enterprise for the purpose of disallowance as a deductible expenditure under Section 23 of the Micro Small and Medium Enterprise Development Act, 2006.	15.34	6.52



Inform	ation	about	subsid	diaries

	S. No.		Name			Principal Activities	Country of Incorpora- tion	% Equity Interest	
								As at 31 March 2023	As at 31 March 2022
			Sunil Healthcare Mexico SA.De. CV.			Trading of Capsules	Mexico USA	99.97% 100.00%	99.97% 100.00%
			care North America LLC		Trading of Capsules				
41	·								
42	Statutory Group	Information							
	Name of the Net Assets, i.e., total entity in the assets minus total li-Group abilities		Share in profit and loss		Share in other Compre- hensive income		Share in total Compre- hensive income		
	As % of consoli dated net assets	-	As % of con- solidated profit and loss	Amount	As % of con- solidated other compre- hensive income	Amount	As % of total com- prehensive income		Amount
Parent									
	Sunil Healthcare Limited								
	Balance as at 31 March, 2023	110%	6,172.55	104%	697.70	8.6%	(4.11)	115%	693.59
	Balance as at 31 March, 2022	110%	5,478.97	106%	677.68	101.0%	(5.97)	108%	671.71
Foreign	Subsidiary								
	Sunil Healthcare	Mexico SA.De	. CV.						
	Balance as at 31 March, 2023	-7%	(398.51)	-52%	(346.71)	100.0%	(47.78)	-65%	(394.49)
	Balance as at 31 March, 2022	-2%	(93.96)	0%	0.13	100.0%	(5.91)	-1%	(5.78)
	Sunil Healthcare	North Americ	a LLC						
	Balance as at 31 March, 2023	0%	0.98	34%	226.91	25.4%	(12.12)	36%	214.79
	Balance as at 31 March, 2022	-4%	(200.69)	-1%	(6.71)	108.6%	(6.42)	-2%	(13.13)
	Eliminations/Co	nsolidation Ad	justments						
	Balance as at 31 March, 2023	-3%	(175.33)	14%	90.31	0.0%	0.00	15%	90.31
	Balance as at 31 March, 2022	-4%	(188.83)	-5%	(29.04)	0.0%	(0.00)	-5%	(29.04)
Total	Balance as at 31 March, 2023	100%	5,599.69	100%	668.21	134%	(64.01)	100%	604.20
	Balance as at 31 March, 2022	100%	4,995.49	100%	642.06	310%	(18.30)	100%	623.76



43 Balances of certain trade receivables, advances and trade payables are in the process of confirmation and/or reconciliation. The management does not expect any material change in the carrying value of these assets and liabilities.

44 Capital Work in Progress Aging:

Aging for Capital work-in-progress as at March 31, 2023 is as follows:

Amount in Capital	Amount in Lacs			
Less than 1 Year	1-2 years	2-3 years	More than 3 years	Total
0.02	-	-	0.70	0.72

Aging for Capital work-in-progress as at March 31, 2022 is as follows:

Amount in Capital	Amount in Lacs			
Less than 1 Year	1-2 years	2-3 years	More than 3 years	Total
174.36	-	-	0.70	175.06

^{*}Project execution plans are modulated basis capacity requirement assessment on an annual basis and all the projects are executed as per rolling annual plan.

45 Additional regulatory information required by Schedule III to be disclosed in the financial statements:

- i) The Group has no transaction and/or outstanding balance with companies struck off under section 248 of the Companies Act, 2013 or section 560 of the Companies Act, 1956 as identified to the extent of struck off companies details available on the public domain.
- ii) No proceedings have been initiated on or are pending against the Group for holding benami property under the Benami Transactions (Prohibition) Amendment Act, 2016 and rules made thereunder.
- iii) The Group has not been declared wilful defaulter by any bank or financial institution or government or any government authority.
- iv) The Group has complied with the number of layers prescribed under the Companies Act, 2013.
- v) There is no undisclosed income under the tax assessments under the Income Tax Act, 1961 for the year ending March 31, 2023 and March 31, 2022 which needs to be recorded in the books of account.
- vi) The Group has not traded or invested in crypto currency or virtual currency during the current or previous year.
- vii) Utilisation of borrowed funds and share premium:-
- a) During the year, the Group has not advanced or loaned or invested funds to any other person(s) or entity(ies), including foreign entities (Intermediaries) with the understanding that the Intermediary shall directly or indirectly lend or invest in other persons or entities identified in any manner whatsoever by or on behalf of the Group (Ultimate Beneficiaries) or provide any guarantee, security or the like to or on behalf of the ultimate beneficiaries.
- b) During the year, the Group has not received any fund from any person(s) or entity(ies), including foreign entities (Funding Party) with the understanding (whether recorded in writing or otherwise) that the Group shall directly or indirectly lend or invest in other persons or entities identified in any manner whatsoever by or on behalf of the Funding Party (Ultimate Beneficiaries) or provide any guarantee, security or the like on behalf of the ultimate beneficiaries.
- viii) Borrowings obtained by the Group from banks and financial institutions have been applied for the purposes for which such loans were was taken.
- ix) All charges creation and satisfaction thereof are registered with ROC within the statutory period.
- Interest Payable on MSMSE dues were earlier classified under Other Current Financial Liabilities. Since interest payable on MSME dues is statutory in nature, these are not financial instrumnets, accordingly, in order to give more appropriate presentation, the Parent Compnay has reclassified previous year figures, amounting Rs. 6.52 lakhs, to Other Current Liabilities to conform current year classification.

As per our report attached of even date

For and on behalf of Board of Directors

For Singhi & Co.

Chartered Accountants ICAI Firm Registration No. 302049E

Bimal Kumar Sipani

Partner

Membership No. 088926

Anil KhaitanChairman Cum Managing Director
DIN No. 00759951

Harish Pal Kumar Director DIN No. 01826010

Place: New Delhi Date: 29th May, 2023 **Satyendu Pattnaik** Company Secretary Mem No.: F7736 **Pawan Rathi** Chief Financial Officer